HAND CRANK & MOTOR DRIVEN HOSE REELS

COXREELS® 1175 Series hand crank and motorized hose reels, like the 1125 Series, is an industry preferred design built with a larger chassis for larger hose capacities and hose diameters. They feature a sturdy one piece all welded "A" frame base, low profile outlet riser opendrum slot design for smooth even hose wraps around the drum.

1175 SERIES - ALL REELS SUPPLIED LESS HOSE												
		LESS HOSE										
	MODEL				OPTIONAL CAP. Reducer required			INLET SWIVEL ASSEMBLY	OUTLET RISER	PSI	APRX. LBS.	SIZE INDEX
		I.D.	0.D.	FT.	I.D.	0.D.	FT.	AGGEINIDEI	HIJLI		LDO.	
	1175-6-50	1"	17⁄16"	50	3⁄4"	1 ¹ /4"	100	1" F NPT 90°	1" F NPT	3,000	67	1
	1175-6-100	1"	17⁄16"	100	3⁄4"	11⁄4"	150	1" F NPT 90°	1" F NPT	3,000	70	2
	1175-6-125	1"	1 ⁷ ⁄16"	125	3⁄4"	1 ¹ ⁄4"	200	1" F NPT 90°	1" F NPT	3,000	72	3
	1175-6-135	1"	17⁄16"	135	3⁄4"	11⁄4"	175	1" F NPT 90°	1" F NPT	3,000	70	6
	1175-6-150	1"	17⁄16"	150	3⁄4"	11⁄4"	250	1" F NPT 90°	1" F NPT	3,000	75	4
	1175-6-200	1"	17⁄16"	200	3⁄4"	11⁄4"	300	1" F NPT 90°	1" F NPT	3,000	83	5



1175 SERIES

1175 SERIES :: REEL SPECIFICATIONS SWIVEL

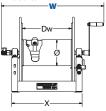
MOTOR OPTIONS When ordering, suffix the model number with selection below. NOTE: Add 5 lbs to ship weight if reel is crated

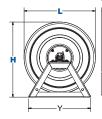
SUFFIX	TYPE	DESCRIPTION	ADD ON APRX. LBS
A	AIR - 4 VANE	ALUMINUM BODY AIR MOTOR	8
AB	AIR - 6 VANE	CAST IRON AIR MOTOR	8
С	FRONT HAND CRANK	BEVEL GEARED CRANK	3
E	12 V DC, 1⁄3 HP	REVERSIBLE	13
ED	12 V DC, 1/2 HP EXP.	EXPLOSION PROOF, REVERSIBLE	26
EF	24 V DC, 1/3 HP	REVERSIBLE	13
EB	24 V DC, 1/2 HP EXP.	EXPLOSION PROOF, REVERSIBLE	26
EA	115 V AC, 1/2 HP EXP.	EXPLOSION PROOF REVERSIBLE AC RECTIFIED	26
EJ	230 V AC, 1/2 HP EXP.	EXPLOSION PROOF REVERSIBLE AC RECTIFIED	26
н	HYDRAULIC	END PORTED 9/16-18 UNF	6

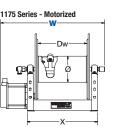
REEL DIMENSIONS Technical Data Sheets Available On Website

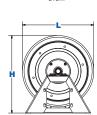
	W			Н						
SIZE INDEX	CRANK	ELEC.	AIR / Hyd.	CRANK	ELEC.	L	Х	Y	Ø	Dw
1	241⁄8"	22"	201/2"	261⁄8"	261⁄8"	24"	13"	201⁄8"	101⁄2"	71⁄2"
2	28 ¹ ⁄8"	26"	24 ¹ /2"	26 ¹ /8"	26 ¹ ⁄8"	24"	17"	201⁄8"	10 ¹ /2"	11 ¹ ⁄2"
3	301⁄8"	28"	261/2"	261⁄8"	261⁄8"	24"	19"	201⁄8"	101⁄2"	131⁄2"
4	321⁄8"	30"	281/2"	261⁄8"	261⁄8"	24"	21"	201⁄8"	101⁄2"	15½"
5	365⁄8"	341/2"	33"	261⁄8"	261⁄8"	24"	251/2"	201⁄8"	10 ¹ /2"	20"
6	365⁄8"	341/2"	33"	22"	227⁄8"	20"	251⁄2"	181⁄8"	101⁄2"	20"
Overall Dimensions							B	ise	Drum	

1175 Series









•Nickel plated steel 90° full-flow NPT swivel inlet Swivel Seals: AFLAS

NITRILE on stainless steel fluid path

· Available with stainless steel 304 fluid path

DESIGN & STRUCTURE

- All welded steel "A" frame construction for superior reel structure
- · Exclusive low profile outlet riser & open drum slot design for flat smooth hose wrap
- · Permanently lubricated self-aligning pillow block bearings for trouble-free & smooth rotation
- · Adjustable tension brake to prevent "free-wheeling" during operation
- · Long-handled locking pin to secure reel from rotation during transport or storage

RETRACTION

- · Reliable chain & sprocket drive on motor driven models
- · Solid steel direct hand crank with smooth round handle
- · See Motor Options Chart

SIGNATURE FEATURES

- · Professional grade heavy duty steel construction
- Durable proprietary CPC[™] powder coat process
- · Rolled edges & ribbed discs provide strength & safety
- · Leading 2-year manufacturer's limited warranty
- · Made in the U.S.A. Sold & Supported Worldwide

POSSIBLE FIELDS OF APPLICATION

- Water Trucks
- · Construction Sites
- · Fire Suppression
- Chemical Fluid Transfer

ACCESSORIZE YOUR REEL .:. PG 56

- O-Rings & Swivels
- Roller Brackets
- Hoses · Assorted Reel Accessories

Lubricant Dispensing

High-Flow Watering

Farming

HAND CRANK

MOTORIZED

