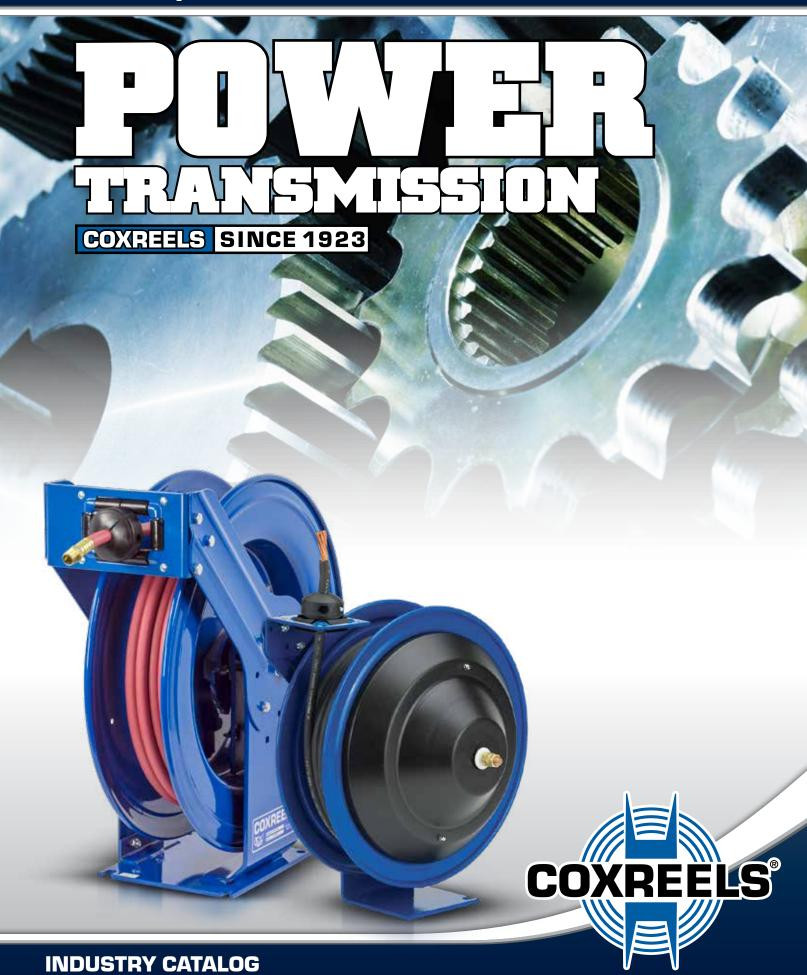
HOSE, CORD & CABLE REELS



POWER TRANSMISSION REELS



Hose, cord, and cable reels are are crucial in the power transmission industry when it comes to installing and maintaining machinery, electric lines and transformers as well as telecommunication line management systems.

The Recognized Industry Leader

Coxreels is wholesale only since 1923. Our product is made to high standards, supplying industrial grade product to distributors and OEMs worldwide. We are recognized as the leader in the reeling industry. We have been providing the most complete and diverse line of hose, cord, and cable reels for 10 decades!

The Most Complete Line of Power Transmission Reels in the Market

Our industrial-grade reels have been designed, engineered, and tested over time to withstand arduous conditions in the power industry and are built tough for longevity. There is an abundance of risks (i.e. high voltage, climbing utility poles, etc.) inherent within the industry – do not let trip hazards add to that risk.

Proven reeling solutions to service vehicle needs!

We have the most complete line of power transmission reels in the market. With numerous models and configurations to choose from, we have a reeling solution to meet the demands and durability you need to get the job done:

- Temporary Power / Light Source
- Hydraulic Tools / Powerline Cutters
- Coal, Natural Gas, Nuclear, wind, Hydroelectric, Petroleum Industries
- Electrical Engineer / Electrician Tool
- Telecommunications / Cellphone Providers
- Power, Hydraulic, and Pneumatic Tools
- Construction Sites
- Welding (Arc / Gas)

Our versatile and wide reel selection handles various capacities and comes in different sizes to suit any service vehicle requirement. Our standard reeling devices suggested in this catalog are already specified to meet the needs of the utility and service markets. Coxreels also has the engineering power to design and build custom reels, so please consult the factory if you cannot locate a reel that will work with your equipment, we will be happy to assist you with a solution.

VALUE THE DIFFERENCE...

Make COXREELS your reel choice!



PROFESSIONAL GRADE FEATURES

A HIGHER LEVEL OF STANDARDS



CPC™ POWDER COAT

Our blue powder coat finish is long lasting, chip resistant & rust inhibiting



BRASS SWIVEL

External fluid path, machined from solid brass, full flow, swivel for simple seal maintenance



STEEL AXLE

1" solid steel axle & lubricated bearings for extra strength & durability. Not a hollow tube & no fluid travels through it



STEEL CONSTRUCTION

High-Quality steel construction provides superior strenght and durability for heavy-duty applications in commercial and industrial settings



COMPONENT COVER

External CPC powder coated steel components cover for simple slip ring routine maintenance



EZ-COIL® SERIES

A patented safety system that retracts up to 80% slower than conventional reels



CNC SPUN DISCS

All steel rolled edges & ribbed discs for added safety, strength & durability



CARTRIDGE MOTOR

Enclosed factory tuned & matched cartridge style motor for safe & easy replacement



LOW PROFILE RISER

Low profile riser with open drum slot allows for smooth even hose wraps that will not pinch or bind your hose. **NO HUMP!**



ALL WELDED STEEL
"A" FRAME

All welded steel "A" frame for strength & durability. **NOT BOLTED!**




2 YEAR WARRANTY

Coxreels proudly stands behind our reels as they are built to last!



USA MADE, QUALITY & SUPPORT

We take great pride in designing, building & supplying the world's finest reels made right here in the U.S.A.



VISIT US ONLINE

Coxreels is committed to providing our customers with the ultimate online experience as they navigate through the most complete and diverse line of hose, cord, and cable reels.

We hope that you enjoy the fresh look and feel of our updated website and find that this portal serves as a valuable resource for you!











EZ-COIL



COXREELS® P Series "Performance" spring driven hose reels have a long history of dependability and trouble free performance. Their compact space-saving size and heavy duty construction make them highly versatile and virtually indestructible. Time-tested proven components, superior design and craftsmanship have contributed to it's worldwide reputation as the most trusted hose reel.

P SERIES

Do not exceed listed hose O.D. to obtain maximum length.

			20 1101 000000 1101	ou 11000 0121 to 0210					
			HOSE				LESS HO	SE	SIZE
MODEL	I.D.	0.D.	FT.	PSI	APRX. LBS.	MODELS	MODEL	APRX. LBS.	INDEX
LOW PRESSURE						vice with a maximum to water or oil.	emperature 150°F.		
P-LP-125	1/4"	1/2"	25	300	27	EZ-P-LP-125	P-LPL-125	24	1
P-LP-150	1/4"	1/2"	50	300	40	EZ-P-LP-150	P-LPL-150	35	3
P-LP-325	3/8"	5/8"	25	300	28	EZ-P-LP-325	P-LPL-325	25	2
P-LP-350	3/8"	5/8"	50	300	43	EZ-P-LP-350	P-LPL-350	36	3
P-LP-425	1/2"	3/4"	25	300	44	-	P-LPL-425	39	4
P-LP-450	1/2"	3/4"	50	300	48	EZ-P-LP-450	P-LPL-450	43	4
MEDIUM PRESSU	IRE	Reels are	e furnish SAE R1 :	ed with star specificatio	ndard one ns. Maxin	wire braid hose suitable num Temperature 212°F	e for air, water or oil (If used with water, synt	applications hetic fluids 13	s. Hose 5°F max.)
P-MP-320	3/8"	11/16"	20	3,000	46	-	P-MPL-320	41	4
P-MP-325	3/8"	11/16"	25	3,000	49	-	P-MPL-325	42	4
P-MP-420	1/2"	13/16"	20	2,500	47	-	P-MPL-420	41	4
P-MP-425	1/2"	13/16"	25	2,500	49	EZ-P-MP-425	P-MPL-425	42	4
HIGH PRESSURE						.E. 100R16 #1 or #2 wir emperature 212°F. (If use			
P-HP-120	1/4"	9/16"	20	5,000	46	-	P-HPL-120	41	4
P-HP-125	1/4"	9/16"	25	5,000	48	EZ-P-HP-125	P-HPL-125	42	4
P-HP-130	1/4"	9/16"	30	5,000	50	-	P-HPL-130	43	4
P-HP-320	3/8"	11/16"	20	4,000	47	-	P-HPL-320	41	4
P-HP-325	3/8"	11/16"	25	4,000	49	EZ-P-HP-325	P-HPL-325	42	4
P-HP-330	3/8"	11/16"	30	4,000	51	-	P-HPL-330	43	4

To order EZ-Coil® equipped models less hose, please add prefix "EZ-"

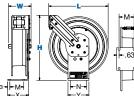
P SERIES :: REEL SPECIFICATIONS

- External fluid path with machined from solid brass 90° full-flow NPT swivel inlet (Zinc plated steel swivel on HP models)
- · Swivel Seals: NITRILE

- · Sturdy single pedestal reel with space saving design facilitates workplace organization
- Guide arm adjusts to wall, floor, vehicle & overhead positions
- · Solid one piece, heavy gauge 1/4" steel base & support post for maximum stability
- 1" solid steel axle & lubricated precision bearings for smooth rotation
- · Controlled retraction speed up to 80% slower on EZ-COIL models
- · Enclosed factory tuned & matched cartridge-style spring motor
- · Non-corrosive stainless steel spring, pawl & zinc plated ratchet
- Multi-position lock ratchet mechanism secures hose at desired length

REEL	DIME	<i>NSION</i>	S Techn	ical Data S	heets Avai	lable On W	ebsite/
SIZE		1					

	SIZE INDEX	W	Н	L	Х	Y	М	N
	1	57/8"	147/8"	131/2"	5"	6"	3"	5"
	2	61/2"	147/8"	131/2"	5"	6"	3"	5"
	3	63/4"	185/8"	17 ¹ /8"	6"	6"	4"	5"
	4	7"	185/8"	17 ¹ /8"	6"	6"	4"	5"
•		-Overa	all Dimensi	ons —	Ba	se —	Mounting	Pattern







WARNING: Cancer and reproductive Harm - See www.P65Warning.ca.gov for more information

TOP REQUESTED UPGRADES & ACCESSORIES

SEE PAGE 14 FOR ADDITIONAL ACCESSORIES



ORDER EZ-COIL® MODELS

EZ-Coil® is a patented controlled retraction technology offered exclusively on Coxreels' Safety Series reels. It retracts up to 80% slower than conventional reels, resulting in workplace safety, protection from injury & costly property damage.



UPGRADE TO NITRILE OR RUBBER HOSE

NITRILE HOSE: Premium high quality, oil resistant, multi-purpose hose. The high tensile spiral synthetic yarn reinforcement provides excellent kink resistance. Temperature range: -20° F to +212° F.

SYNTHETIC RUBBER HOSE: Versatile general purpose hose. The synthetic rubber tube and cover resists heat, sunlight, ozone, and weathering. Temperature range -40° F to +212° F



UPGRADE'TO STAINLESS STEEL SWIVEL

Based on the upgraded medium pressure swivel, the stainless steel swivel is machined from solid 316 stainless steel and features increased wall thicknesses with upgraded seals and backup rings.



UPGRADE TO SOLID ROLLERS

Heavy duty machined from solid plastic rollers.



ADD AIR TOOL KIT

BEND RESTRICTOR: Designed to limit the degree of bending without compromising the integrity of the hose assembly while also preventing the hose-end from kinking, excessive wearing, and tearing. Available for low pressure models.

QUICK DISCONNECT: Quick disconnect couplings tread onto end of hose fitting to provide fast, leak-proof connections for low pressure hose lines.



Designed to limit the degree of bending without compromising the integrity of the hose assembly while also preventing the hose-end from kinking, excessive wearing, and tearing. Available for low pressure models.



HEAVY DUTY HOSE REELS

SH, MP & HP SERIES

COXREELS® SH Series "Super Hub™" spring driven hose reels, like the P Series, have a long history of dependable performance. The larger chassis and frame accommodate longer lengths and larger diameters of hose. Coxreels' original Super Hub™ dual axle support system increases the stability during operation, reduces vibration and strengthens the structural integrity of the reel.

SH, MP & HP SERIES

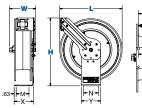
Do not exceed	listed	hose ().D. to	obtain	maximum	lenati

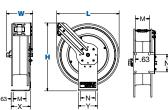
			HOSE				LESS HO	SE	SIZE
MODEL	I.D.	0.D.	FT.	PSI	APRX. LBS.	MODELS	MODEL	APRX. LBS.	INDEX
LOW PRESSURE						vice with a maximum to water or oil.	emperature 150°F.		
	3/8"	5/8"	50				SHL-N-350	4.4	
SH-N-350	, -	, -		300	50	EZ-SH-350		44	1
SH-N-375	3/8"	5/8"	75	300	68	EZ-SH-375	SHL-N-375	59	2
SH-N-3100	3/8"	5/8"	100	300	71	EZ-SH-3100	SHL-N-3100	60	2
SH-N-450	1/2"	3/4"	50	300	54	EZ-SH-450	SHL-N-450	46	1
SH-N-475	1/2"	3/4"	75	300	68	EZ-SH-475	SHL-N-475	57	3
SH-N-4100	1/2"	3/4"	100	300	81	EZ-SH-4100	SHL-N-4100	66	3
SH-N-525	3/4"	11/16"	25	300	52	EZ-SH-525	SHL-N-525	45	4
SH-N-550	3/4"	11/16"	50	300	69	EZ-SH-550	SHL-N-550	56	5
MEDIUM PRESSU	JRE					wire braid hose suitable Maximum Temperature :		application	S.
MP-N-350	3/8"	11/16"	50	3,000	65	EZ-MP-350	MPL-N-350	53	1
MP-N-450	1/2"	13/16"	50	2,500	67	EZ-MP-450	MPL-N-450	53	6
MP-N-525	3/4"	11/16"	25	1,500	61	-	MPL-N-525	51	4
MP-N-535	3/4"	11/16"	35	1,500	68	-	MPL-N-535	54	4
HIGH PRESSURE								for grease	and
HP-N-150	1/4"	9/16"	50	5,000	64	EZ-HP-150	HPL-N-150	53	6
HP-N-350	3/8"	11/16"	50	4,000	65	EZ-HP-350	HPL-N-350	53	7

To order EZ-Coil® equipped models less hose, please add prefix "EZ-"

REEL DIMENSIONS Technical Data Sheets Available On Website

SIZE INDEX	W	Н	L	Х	Υ	М	N
1	81/4"	211/4"	191/2"	6"	6"	4"	5"
2	81/4"	251/2"	24"	6"	6"	4"	5"
3	83/4"	251/2"	24"	6"	6"	4"	5"
4	93/8"	211/4"	191/2"	6"	6"	4"	5"
5	97/8"	251/2"	24"	6"	6"	4"	5"
6	83/4"	211/4"	19½"	6"	6"	4"	5"
7	91/4"	211/4"	19½"	6"	6"	4"	5"
1	-Overall	Dimensio	18	——Ва	se ——	L Mounting	g Pattern ¹







SH, MP & HP SERIES :: REEL SPECIFICATIONS

SWIVEL

- External fluid path with machined from solid brass 90° full-flow NPT swivel inlet (Zinc plated steel swivel on HP models)
- Swivel Seals: NITRILE

DESIGN & STRUCTURE

- Sturdy single pedestal reel features Coxreels' exclusive Super Hub™ dual axle support system
- · Guide arm adjusts to wall, floor, vehicle & overhead positions
- · Solid one piece, heavy gauge 1/4" steel base & support post for maximum stability
- 1" solid steel axle & lubricated precision bearings for smooth rotation • Controlled retraction speed up to 80% slower on **EZ-COLL** models
- · Enclosed factory tuned & matched cartridge-style spring motor
- · Non-corrosive stainless steel spring, pawl & zinc plated ratchet
- · Multi-position lock ratchet mechanism secures hose at desired length



WARNING: Cancer and reproductive Harm - See www.P65Warning.ca.gov for more information

SEE PAGE 14 FOR ADDITIONAL ACCESSORIES



ORDER EZ-COIL® MODELS

TOP REQUESTED UPGRADES & ACCESSORIES

EZ-Coil® is a patented controlled retraction technology offered exclusively on Coxreels' Safety Series reels. It retracts up to 80% slower than conventional reels, resulting in workplace safety, protection from injury & costly property damage.



UPGRADE TO NITRILE OR RUBBER HOSE

NITRILE HOSE: Premium high quality, oil resistant, multi-purpose hose. The high tensile spiral synthetic yarn reinforcement provides excellent kink resistance. Temperature range: -20° F to +212° F.

SYNTHETIC RUBBER HOSE: Versatile general purpose hose. The synthetic rubber tube and cover resists heat, sunlight, ozone, and weathering. Temperature range -40° F to +212° F



UPGRADE TO STAINLESS STEEL SWIVEL

Based on the upgraded medium pressure swivel, the stainless steel swivel is machined from solid 316 stainless steel and features increased wall thicknesses with upgraded seals and backup rings.



UPGRADE'TO SOLID ROLLERS

Heavy duty machined from solid plastic rollers.



ADD AIR TOOL KIT

BEND RESTRICTOR: Designed to limit the degree of bending without compromising the integrity of the hose assembly while also preventing the hose-end from kinking, excessive wearing, and tearing. Available for low pressure models.

QUICK DISCONNECT: Quick disconnect couplings tread onto end of hose fitting to provide fast, leak-proof connections for low pressure hose lines.



ADD BEND RESTRICTOR

Designed to limit the degree of bending without compromising the integrity of the hose assembly while also preventing the hose-end from kinking, excessive wearing, and tearing. Available for low pressure models.





T SERIES :: REEL SPECIFICATIONS

- External fluid path with machined from solid brass 90° full-flow NPT swivel inlet (Zinc plated steel swivel on HP models)
- Swivel Seals: NITRILE
- · Electroless nickel plated steel swivel on 1" models

DESIGN & STRUCTURE

- Sturdy dual pedestal reel features Coxreels' exclusive Super Hub™ triple axle support system
- · Guide arm adjusts to wall, floor, vehicle & overhead positions
- Stainless Steel rollers on 3/4" & 1" models
- Solid one piece, heavy gauge 1/4" steel base & support posts for maximum strength
- 1" solid steel axle & lubricated precision bearings for smooth rotation
- · Controlled retraction speed up to 80% slower on EZ-COIL models
- · Enclosed factory tuned & matched cartridge-style spring motor
- · Non-corrosive stainless steel spring, pawl & zinc plated ratchet
- · Multi-position lock ratchet mechanism secures hose at



WARNING: Cancer and reproductive Harm - See www.P65Warning.ca.gov for more information

COXREELS® T Series "Truck Mount" spring driven hose reels are the toughest hose reels in the spring driven line. The extra large chassis with dual pedestal-style arms and Coxreels' Super Hub™ provides triple axle support while reducing vibration and strengthening the structural integrity of the reel. Making it perfect for on and off-road applications that demand reliability in the most abusive and demanding environments.

T SERIES

Do not exceed listed hose O.D. to obtain maximum length.

				LESS HOS	E	SIZE			
MODEL	I.D.	0.D.	FT.	PSI	APRX. LBS.	MODELS	MODEL	APRX. LBS.	INDEX
LOW PRESSURE						rvice with a maximum t	emperature 150°F.		
TSH-N-350	3/8"	5/8"	50	300	61	EZ-TSH-350	TSHL-N-350	55	1
TSH-N-375	3/8"	5/8"	75	300	82	EZ-TSH-375	TSHL-N-375	73	2
TSH-N-3100	3/8"	5/8"	100	300	85	EZ-TSH-3100	TSHL-N-3100	74	2
TSH-N-450	1/2"	3/4"	50	300	63	EZ-TSH-450	TSHL-N-450	55	1
TSH-N-475	1/2"	3/4"	75	300	82	EZ-TSH-475	TSHL-N-475	71	2
TSH-N-4100	1/2"	3/4"	100	300	95	EZ-TSH-4100	TSHL-N-4100	80	2
TSH-N-550	3/4"	1½16"	50	300	83	EZ-TSH-550	TSHL-N-550	70	3
TSH-N-575	3/4"	1½16"	75	300	93	-	TSHL-N-575	73	4
TSH-N-650	1"	11/2"	50	300	98	-	TSHL-N-650	77	4
MEDIUM PRESSU	IRF					le for air, water or oil a	pplications		
						Maximum Temperature		04	
TMP-N-350	3/8"	11/16"	50	3,000	74	EZ-TMP-350	TMPL-N-350	61	1
TMP-N-375	3/8"	11/16"	75	3,000	99	EZ-TMP-375	TMPL-N-375	80	2
TMP-N-3100	3/8"	11/16"	100	3,000	106	-	TMPL-N-3100	82	2
TMP-N-450	1/2"	13/16"	50	2,500	77	EZ-TMP-450	TMPL-N-450	64	1
TMP-N-475	1/2"	13/16"	75	2,500	100	EZ-TMP-475	TMPL-N-475	80	2
TMP-N-4100	1/2"	13/16"	100	2,500	106		TMPL-N-4100	80	2
TMP-N-550	3/4"	11/16"	50	1,500	94	EZ-TMP-550	TMPL-N-550	74	3
TMP-N-575	3/4"	11/16"	75	1,500	100	-	TMPL-N-575	77	5
TMP-N-650	1"	13/8"	50	1,250	116	-	TMPL-N-650	81	5
HIGH PRESSURE						A.E. 100R16 #1 or #2 wi emperature 250°F.	re braid nose suitable	tor grease	and
THP-N-150	1/4"	9/16"	50	5,000	74	EZ-THP-150	THPL-N-150	62	1
THP-N-175	1/4"	9/16"	75	5,000	88	EZ-THP-175	THPL-N-175	71	2
THP-N-1100	1/4"	9/16"	100	5,000	104	EZ-THP-1100	THPL-N-1100	82	2
THP-N-350	3/8"	11/16"	50	4,000	78	EZ-THP-350	THPL-N-350	66	1
THP-N-375	3/8"	¹¹ /16"	75	4,000	98	EZ-THP-375	THPL-N-375	80	2
					To	order F7-Coil® equipped	d modele leee hoee ni	ace add n	rofiv "E7_'

To order EZ-Coil® equipped models less hose, please add prefix "EZ-

REEL DIMENSIONS Technical Data Sheets Available On Website

SIZE INDEX	W	Н	L	Χ	Υ	М	N	
1	93/8"	211/4"	191/2"	8"	9"	7"	8"	
2	93/8"	251/2"	24"	8"	9"	7"	8"	
3	97/8"	251/2"	24"	8"	9"	7"	8"	
4	12"	251/2"	24"	8"	9"	7"	8"	
5	121/2"	251/2"	24"	8"	9"	7"	8"	
	-Overa	all Dimensi	ons	Ba	ise	Mounting Pattern		







TOP REQUESTED UPGRADES & ACCESSORIES

SEE PAGE 14 FOR ADDITIONAL ACCESSORIES



ORDER EZ-COIL® MODELS

EZ-Coil® is a patented controlled retraction technology offered exclusively on Coxreels' Safety Series reels. It retracts up to 80% slower than conventional reels, resulting in workplace safety, protection from injury & costly property damage.



SYNTHETIC RUBBER HOSE: Versatile general purpose hose. The synthetic rubber tube and cover resists heat, sunlight, ozone, and weathering. Temperature range -40° F to +212° F.



UPGRADE'TO STAINLESS STEEL SWIVEL ////

Based on the upgraded medium pressure swivel, the stainless steel swivel is machined from solid 316 stainless steel and features increased wall thicknesses with upgraded seals and backup rings.



UPGRADE'TO SOLID'ROLL'ERS

Heavy duty machined from solid plastic rollers. Only for T Series models 3/8" and 1/2".



ADDAIR TOOL KIT

BEND RESTRICTOR: Designed to limit the degree of bending without compromising the integrity of the hose assembly while also preventing the hose-end from kinking, excessive wearing, and tearing. Available for low pressure models

QUICK DISCONNECT: Quick disconnect couplings tread onto end of hose fitting to provide fast, leak-proof connections for low pressure hose lines.



ADD BEND RESTRICTOR

Designed to limit the degree of bending without compromising the integrity of the hose assembly while also preventing the hose-end from kinking, excessive wearing, and tearing. Available for low pressure models



SPRING DRIVEN WELDING HOSE REELS

P-W & SHW SERIES



COXREELS® P-W and SHW Series spring driven "Welding" hose reels are the ideal solution for managing bulky twin line welding hose. The P-W Series, like the P Series, is more compact in size and shares the reputation for long lasting performance. The SHW Series has a larger chassis and frame to accommodate longer lengths of welding hose and Coxreels' original Super Hub dual axle support system for increased stability during operation, less vibration and greater structural integrity.

P-W & SHW SERIES

Do not exceed listed ho	O D +-	-ht-i		
DO NOT EXCEED IISTED NO	se u.v. to	obtain mai	ximum ie	natn.

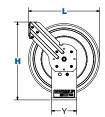
		HO	SE		LESS HOSE		SIZE	
MODEL	I.D.	FT.	PSI	APRX. LBS.	MODELS	MODEL	APRX. LBS.	INDEX
OXYGEN-ACETYLE	NE				amese type meeting R.Mot recommended.	M.A. and C.G.A. type V.D. gr	ade R spec	ifications.
P-W-125	1/4"	25	200	46	EZ-P-W-125	P-WL-125†	39	1
SHW-N-150	1/4"	50	200	64	EZ-SHW-150	SHWL-N-150 [†]	52	2
SHW-N-175	1/4"	75	200	80	EZ-SHW-175	SHWL-N-175†	63	3
SHW-N-1100	1/4"	100	200	84 EZ-SHW-1100		SHWL-N-1100	62	3
OTHER FUELS		Hose support variety of	olied on ree gases, suc	el is twin-si h as MAPP,	amese type grade "T." (propane, natural and fu	Grade "T" reels and hoses a rel.	are used fo	r a wide
P-WT-125	1/4"	25	200	46	EZ-P-WT-125	P-WTL-125†	39	1
SHWT-N-150	1/4"	50	200	64	EZ-SHWT-150	SHWTL-N-150†	52	2
SHWT-N-175	1/4"	75	200	80	EZ-SHWT-175	SHWTL-N-175†	63	3
SHWT-N-1100	1/4"	100	200	84	EZ-SHWT-1100	SHWTL-N-1100	62	3

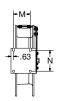
To order EZ-Coil® equipped models less hose, please add prefix "EZ-". Less hose models comes with inlet hose

REEL DIMENSIONS Technical Data Sheets Available On Website

SIZE INDEX	W	н	L	Х	Y	М	N	
1	81/2"	185⁄8"	17"	6"	6"	4"	5"	
2	101/4"	211/4"	19 ¹ /2"	6"	6"	4"	5"	
3	101/4" 251/2" 24"		24"	6"	6"	4"	5"	
	L(Overall Dimension	s	Ba	ise —	Mounting Pattern		









P-W & SHW SERIES :: REEL SPECIFICATIONS

- External fluid path with 90° full-flow dual ported brass swivel offering both connections from the same side of the reel
- · Swivel lock bracket ensures maximum safety
- Swivel Seals: VITON®

DESIGN & STRUCTURE

- · Designed for Oxy-Acetylene or "T" grade welding hose
- · Single pedestal reel with space saving design facilitates workplace organization
- · Guide arm adjusts to wall, floor & overhead positions
- · Solid one piece, heavy gauge 1/4" steel base & support post for maximum stability
- 1" solid steel axle & lubricated precision bearings for smooth rotation
- · Coxreels' exclusive Super Hub™ dual axle support system on models with size index #2 & #3
- · Controlled retraction speed up to 80% slower on EZ-COIL models
- Enclosed factory tuned & matched cartridge-style spring motor
- · Non corrosive stainless steel spring, pawl & zinc plated ratchet
- · Multi-position non-sparking lock ratchet mechanism secures hose at desired length



WARNING: Cancer and reproductive Harm - See www.P65Warning.ca.gov for more information

TOP REQUESTED UPGRADES & ACCESSORIES

SEE PAGE 14 FOR ADDITIONAL ACCESSORIES



ORDER EZ-COIL® MODELS

EZ-Coil® is a patented controlled retraction technology offered exclusively on Coxreels' Safety Series reels. It retracts up to 80% slower than conventional reels, resulting in workplace safety, protection from injury & costly property damage.



4-WAY ROLLER BRACKET

Heavy gauge steel, powder coated Coxreels blue (4RB). Weight: 1 lbs.



P-WC SERIES

SPRING DRIVEN WELDING CABLE REELS



COXREELS® P-WC Series spring driven "Welding Cable" reels protect and extend the life of your welding cable by neatly and conveniently storing it on a 25, 35 or 50 foot self-retracting welding cable reel. They are the solution for keeping your work area safe, organized and efficient.

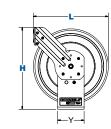
Caution: When using reel for extended periods of time unwind all cable to prevent heat build up.

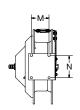
		CABLE				LESS CABI	.E	SIZE
MODEL	FT.	TYPE	VOLT.	AMPS.	APRX. LBS.	MODEL	APRX. LBS.	INDEX
WELDING CABLE	REEL	Protect & ex clean & orga		of your weldir	keeping your work area a	nd vehicles		
P-WC13-3506	35	6GA	600	75	31	P-WC13L-3506	26	1
P-WC13-5006	50	6GA	600	75	35	P-WC13L-5006	28	1
P-WC13-3504	35	4GA	600	150	34	P-WC13L-3504	26	1
P-WC13-5004	50	4GA	600	150	39	P-WC13L-5004	28	1
P-WC13-3502	35	2GA	600	225	36	P-WC13L-3502	26	1
P-WC17-5002	50	2GA	600	225	56	P-WC17L-5002	42	2
P-WC13-2501	25	1GA	600	300	35	P-WC13L-2501	26	1
P-WC17-5001	50	1GA	600	300	60	P-WC17L-5001	42	2
P-WC13-2510	25	1/0	600	350	37	P-WC13L-2510	26	1
P-WC17-5010	50	1/0	600	350	64	P-WC17L-5010	42	2
P-WC17-3520	35	2/0	600	450	60	P-WC17L-3520	42	2
P-WC17-5020	50	2/0	600	450	68	P-WC17L-5020	42	2

REEL DIMENSIONS Technical Data Sheets Available On Website

SIZE INDEX	w	н	L	Х	Y	М	N	
1	81/2"	141/2"	133/4"	5"	6"	3"	5"	
2	11"	18 ¹ /4"	17 ¹ /4"	6"	6"	4"	5"	
		Verall Dimensions		- Ro	20	Mounting Pattern		







P-WC SERIES :: REEL SPECIFICATIONS

- External, easily accessible heavy gauge CPC™ powder coated steel components cover for simple slip ring routine maintenance
- · Electrical current runs through a 450 AMP rated slip ring

DESIGN & STRUCTURE

- Designed for electrode & grounding lead applications (each lead requires an individual reel)
- · Single pedestal reel with space saving design facilitates workplace organization
- · Welding cable clamp available (see below)
- · Guide arm adjusts to wall, floor, vehicle & overhead positions
- · Solid one piece, heavy gauge 1/4" steel base & support post for maximum stability
- 1" solid steel axle & lubricated precision bearings for smooth rotation
- · Enclosed factory tuned & matched cartridge-style spring motor
- Non corrosive stainless steel spring, pawl & zinc plated ratchet
- Multi-position lock ratchet mechanism secures cable at desired length



WARNING: Cancer and reproductive Harm - See www.P65Warning.ca.gov for more information

TOP REOUESTED UPGRADES & ACCESSORIES

SEE PAGE 14 FOR ADDITIONAL ACCESSORIES



ADD ELECTRODE HOLDER /////

Electrode holder features a six-position jaw pattern & has fully insulated, protected springs. # 7685



ADD GROUNDING GLAMP

300 Amp with solid copper jaws & fits cable ballpoint thru



DUAL PURPOSE SPRING DRIVEN HOSE REELS

C SERIES

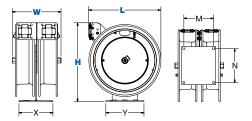
COXREELS® C Series "Combination" spring driven hose reels are a combination of two hose reels in one compact assembly. They are perfect for applications in which two sources are needed to get the job done when space is a critical factor. The single mounting base creates stability and adds to the convenience of one mounting pattern. This series is available in dual hose combinations and in air hose/electrical cord combinations.

C SERIES

		HOSE				LESS HOS	E	SIZE
MODEL	I.D.	0.D.	FT.	PSI	APRX. LBS.	MODEL	APRX. LBS.	INDEX
LOW PRESSURE			hose are for hose can be			naximum temperature 150°	°F.	
C-LP-125-125	1/4"	1/2"	25	300	66	C-LPL-125-125	60	1
C-LP-135-135	1/4"	1/2"	35	300	67	C-LPL-135-135	60	1
C-LP-150-150	1/4"	1/2"	50	300	74	C-LPL-150-150	64	1
C-LP-325-325	3/8"	5/8"	25	300	67	C-LPL-325-325	60	2
C-LP-335-335	3/8"	5/8"	35	300	69	C-LPL-335-335	60	2
C-LP-350-350	3/8"	5/8"	50	300	78	C-LPL-350-350	64	2
C-LP-425-425	1/2"	3/4"	25	300	70	C-LPL-425-425	60	2

REEL DIMENSIONS Technical Data Sheets Available On Website

SIZE INDEX	W	Н	L	Х	Y	М	N
1	101/2"	185⁄8"	17"	8"	9"	7" _{Mounting}	g Pattern
2	111/2"	185⁄8"	17"	8"	9"	7"	8"
		Overall Dimension	s —	Ba	se —		





Listed† :: Accessories only

C SERIES :: REEL SPECIFICATIONS

SWIVEL

- Two external fluid paths with machined from solid brass 90° full-flow NPT swivel inlets
- · Swivel Seals: NITRILE

DESIGN & STRUCTURE

- Compact two reel assembly for dual hose applications, each reel operates independently
- · Guide arm adjusts to wall, floor & overhead positions
- Single expanded, 1/4" steel mounting base for increased stability & space efficiency
- One mounting pattern allow 1/2 the installation time required to install 2 reels at one station
- 1" solid steel axle & lubricated precision bearings for smooth rotation
- Enclosed factory tuned & matched cartridge-style spring motor
- Non-corrosive stainless steel spring, pawl & zinc plated ratchet
- Multi-position lock ratchet mechanism secures hose at desired length



WARNING: Cancer and reproductive Harm – See page 15 for more information – www.P65Warning.ca.gov

TOP REQUESTED UPGRADES & ACCESSORIES



UPGRADE TO SOLID ROLLERS

Heavy duty machined from solid plastic rollers.



UPGRADE TO NITRILE OR RUBBER HOSE /////

SEE PAGE 14 FOR ADDITIONAL ACCESSORIES

NITRILE HOSE: Premium high quality, oil resistant, multi-purpose hose. The high tensile spiral synthetic yarn reinforcement provides excellent kink resistance. Temperature range: -20° F to +212° F.

SYNTHETIC RUBBER HOSE: Versatile general purpose hose. The synthetic rubber tube and cover resists heat, sunlight, ozone, and weathering. Temperature range -40° F to +212° F

ADD BEND RESTRICTOR

Designed to limit the degree of bending without compromising the integrity of the hose assembly while also preventing the hose-end from kinking, excessive wearing, and tearing.



PC SERIES

POWER CORD REELS



(VL) Listed †

SAY Listed ††

PC SERIES:: REEL SPECIFICATIONS SLIP RING

- External heavy gauge CPC[™] powder coated steel components cover for simple slip ring routine maintenance
- Electrical current runs through a 25AMP / 600V rated slip ring (35AMP on select models)
- Include 5' lead cable & grounding plug (except on less cord models)

DESIGN & STRUCTURE

- Single pedestal cord reel with space saving design facilitates workplace organization
- · Guide arm adjusts to wall, floor & overhead positions
- Solid one piece, heavy gauge 1/4" steel base & support post for maximum stability
- Coxreels' exclusive Super Hub[™] dual axle support system on models with size index #3 & #4
- 1" solid steel axle & lubricated precision bearings for smooth rotation
- Controlled retraction speed up to 80% slower on EZ-COIL models
- Enclosed factory tuned & matched cartridge-style spring motor
- Non-corrosive stainless steel spring, pawl & zinc plated ratchet
- Multi-position lock ratchet mechanism secures cord at desired length



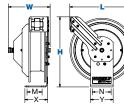
WARNING: Cancer and reproductive Harm – See www.P65Warning.ca.gov for more information

COXREELS® PC Series spring driven "Power Cord" reels are heavy duty, industrial grade power sources. They replace tangled extension cords and self-retract to increase safety, productivity and efficiency. Modeled after the P and SH Series, the PC Series are designed for long-lasting, trouble-free performance even under the most demanding conditions.

PC SERIES							Ų	Rece	eptacle End	Plug End
			COR	D						SIZE
MODEL	ACCESSORY	INLET OUTLET	AWG / NO COND.	CORD FT.	TYPE	VOLTS	AMPS	APRX. LBS.	MODELS	INDEX
FOR INDOOR U	SE ONLY!		All models	rated at	115 volt	s, 60 hz	single p	hase on	ly.	
PC13-3516-A†	Single Industrial	0	16/3	35	SJ0	115	13	34	-	1
PC13-5016-A†	Receptacle [†]	_	16 / 3	50	SJ0	115	13	36	EZ-PC13-5016-A	1
PC24-0016-A [†]	1	\bigcirc	16 / 3	100	SJ0	115	13	73	EZ-PC24-0016-A	4
PC13-3512-A [†]	Single Industrial	0	12/3	35	SJ0	115	20	37	-	1
PC13-5012-A [†]	Receptacle [†]	_	12 / 3	50	SJ0	115	20	40	EZ-PC13-5012-A	1
PC24-0012-A [†]	0	\odot	12 / 3	100	SJ0	115	20	81	EZ-PC24-0012-A	4
PC13-3512-B†	Quad "4 Plug"	•	12 / 3	35	SJ0	115	20	38	-	1
PC13-5012-B†	Industrial Receptacle†		12 / 3	50	SJ0	115	20	41	EZ-PC13-5012-B	1
PC24-0012-B [†]	88	\odot	12 / 3	100	SJ0	115	20	84	EZ-PC24-0012-B	4
PC13-3516-F [†]	Duplex G.F.C.I. Metal Industrial Receptacle [†]	8	16/3	35	SJ0	115	13	36	-	1
PC13-5016-F [†]	industrial Receptacie	_	16 / 3	50	SJ0	115	13	38	EZ-PC13-5016-F	1
PC24-0016-F [†]			16 / 3	100	SJ0	115	13	73	EZ-PC24-0016-F	4
PC13-3512-F [†]		8	12 / 3	35	SJ0	115	20	39	-	1
PC13-5012-F [†]	4		12 / 3	50	SJ0	115	20	42	EZ-PC13-5012-F	1
PC24-0012-F [†]			12 / 3	100	SJ0	115	20	83	EZ-PC24-0012-F	4
PC24-0016-X	With Cord, Less Accessory	\odot	16/3	100**	SJ0	115	13	71	EZ-PC24-0016-X	4
PC13-5012-X ^{††}			12 / 3	50**	SJ0	115	20	40	EZ-PC13-5012-X	1
PC24-0012-X		$ \odot $	12 / 3	100**	SJ0	115	20	81	EZ-PC24-0012-X	4
PC13-3516-4	With Cord,		16 / 4	35	SJ0	115	10	34	-	1
PC13-5016-4	Less Accessory		16 / 4	50	SJ0	115	10	36	-	1
PC24-0016-4	1		16 / 4	100	SJ0	115	10	74	-	4
PC13-3512-4	6		12 / 4	35	SJ0	115	20	31	-	1
PC13-5012-4	1		12 / 4	50	SJ0	115	20	40	EZ-PC13-5012-4	1
PC24-0012-4			12 / 4	100	SJ0	115	20	85	-	4
PC13L-5016 ^{††}	Less Cord,		16/3	50*	SJ0	115	25	31	EZ-PC13L-5016	1
PC24L-0016	Less Accessory		16 / 3	100	SJ0	115	25	62	EZ-PC24L-0016	4
PC13L-5012 ^{††}			12/3	50	SJ0	115	25	29	EZ-PC13L-5012	1
PC24L-0012			12 / 3	100	SJ0	115	25	64	EZ-PC24L-0012	4
PC13L-5016-4	Less Cord,		16 / 4	50	SJ0	115	25	31	-	1
PC24L-0016-4	Less Accessory		16 / 4	100	SJ0	115	25	62	-	4
PC13L-5012-4			12 / 4	50	SJ0	115	25	29	-	1
PC24L-0012-4			12 / 4	100	SJ0	115	25	64	-	4

REEL DIMENSIONS Technical Data Sheets Available On Website

SIZE INDEX	W	н	L	Х	Y	М	N
1	81/2"	147/8"	131/2"	5"	6"	3"	5"
2	11"	185⁄8"	17"	6"	6"	4"	5"
3	10 ¹ /8"	21"	19 ¹ /2"	6"	6"	4"	5"
4	101/4"	251/2"	24"	6"	6"	4"	5"
	Ove	rall Dimens	sions	Ba	ise	L Mountin	g Pattern



TOP REQUESTED UPGRADES & ACCESSORIES

SEE PAGE 14 FOR ADDITIONAL ACCESSORIES



ORDER EZ-COIL® MODELS

EZ-Coil® is a patented controlled retraction technology offered exclusively on Coxreels' Safety Series reels. It retracts up to 80% slower than conventional reels, resulting in workplace safety, protection from injury & costly property damage.



UPGRADE'TO SOLID ROLLERS

Heavy duty machined from solid plastic rollers.



POWER LIGHT REELS PC SERIES

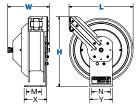
COXREELS® PC Series spring driven "Power Cord" reels are heavy duty, industrial grade power sources. They replace tangled extension cords and self-retract to increase safety, productivity and efficiency. Modeled after the P and SH Series, the PC Series are designed fo long-lasting, trouble-free performance even under the most demanding conditions.

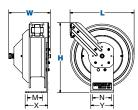
Recentacle End Plug End PC SERIES

CORD											
MODEL	ACCESSORY	INLET OUTLET	AWG / NO COND.	CORD FT.	TYPE	VOLTS	AMPS	APRX. LBS.	EZ-COIL MODELS	SIZE INDEX	
FOR INDOOR U	SE ONLY!		All models	rated a	t 115 vo	lts, 60 h	z single	phase o	nly.		
PC13-3516-E [†]	Caged Drop Light with Tool Tap Plug	•	16 / 3	35	SJT0	115	13	34	-	1	
PC13-5016-E [†]			16/3	50	SJT0	115	13	36	EZ-PC13-5016-E	1	
PC19-7516-E [†]	See .		16/3	75	SJT0	115	13	60	-	2	
PC24-0016-E [†]		<u>(i)</u>	16/3	100	SJT0	115	13	73	EZ-PC24-0016-E	3	
PC13-3516-H [†]	Industrial Duty LED Light [†]		16 / 3	35	SJT0	115	.17	35		1	
PC13-5016-H [†]			16 / 3	50	SJT0	115	.17	37	EZ-PC13-5016-H	1	
PC24-0016-H	SF.	\odot	16/3	100	SJT0	115	.17	70	EZ-PC24-0016-H	3	
PC13-3516-K	Super-Bright LED Light with Tool Tap on Handle	•	16/3	35	SJT0	115	.17	35	-	1	
PC13-5016-K	5	\odot	16/3	50	SJT0	115	.17	37	EZ-PC13-5016-K	1	
PC13-3516-M	Compact Super- Bright LED Light		16/3	35	SJT0	115	.17	35	-	1	
PC13-5016-M	A CO		16/3	50	SJT0	115	.17	37	EZ-PC13-5016-M	1	

REEL DIMENSIONS Technical Data Sheets Available On Website

SIZE INDEX	W	H L		Х	Υ	М	N
1	81/2"	14 ⁷ /8"	13 ¹ /2"	5"	6"	3"	5"
2	11"	185/8"	17"	6"	6"	4"	5"
3	101/8"	21"	19 ¹ /2"	6"	6"	4"	5"
4 10 ¹ / ₄ "		251/2" 24"		6" 6"		4"	5"
	-Ove	rall Dimens	ions	Ba	ise —	Mounting	n Pattern







SLIP RING

- External heavy gauge CPC[™] powder coated steel components cover for simple slip ring routine maintenance
- · Electrical current runs through a 25AMP / 600V rated slip ring (35AMP on select models)
- Include 5' lead cable & grounding plug (except on less cord models)

DESIGN & STRUCTURE

- · Single pedestal cord reel with space saving design facilitates workplace organization
- · Guide arm adjusts to wall, floor & overhead positions
- · Solid one piece, heavy gauge 1/4" steel base & support post for maximum stability
- Coxreels' exclusive Super Hub™ dual axle support system on models with size index #3 & #4
- · 1" solid steel axle & lubricated precision bearings for
- · Controlled retraction speed up to 80% slower on EZ-COIL models
- · Enclosed factory tuned & matched cartridge-style spring motor
- · Non-corrosive stainless steel spring, pawl & zinc plated ratchet
- · Multi-position lock ratchet mechanism secures cord at desired length



WARNING: Cancer and reproductive Harm - See www.P65Warning.ca.gov for more information

TOP REQUESTED UPGRADES & ACCESSORIES

SEE PAGE 14 FOR ADDITIONAL ACCESSORIES



ORDER ET-COIL® MODELS

EZ-Coil® is a patented controlled retraction technology offered exclusively on Coxreels' Safety Series reels. It retracts up to 80% slower than conventional reels, resulting in workplace safety, protection from injury & costly property damage.



UPGRADE TO SOLID ROLLERS

Heavy duty machined from solid plastic rollers.



C SERIES

DUAL PURPOSE HOSE REELS - AIR/ELECTRIC



C SERIES :: REEL SPECIFICATIONS SWIVEL & LEAD CABLE

- (UL) Listed† :: Accessories only
- External fluid path with machined from solid brass 90° full-flow NPT swivel inlet
- Swivel Seals: NITRILE
- External CPC[™] powder coated steel components cover for simple slip ring routine maintenance
- Include 5' lead cable & grounding plug (except on less cord models)
- · (On -4 Models only) Include 5' lead cable & flying lead

DESIGN & STRUCTURE

- · Compact two reel assembly for air/electric applications, each reel operates independently
- · Guide arm adjusts to wall, floor & overhead positions
- Single expanded, 1/4" steel mounting base for increased stability & space efficiency
- One mounting pattern allow 1/2 the installation time required to install 2 reels at one station
- 1" solid steel axle & lubricated precision bearings for smooth rotation
- · Enclosed factory tuned & matched cartridge-style spring motor
- · Non corrosive stainless steel spring, pawl & zinc plated ratchet
- · Multi-position lock ratchet mechanism secures hose/cord at desired length



SER CAUTION STATEMENTS

- Cord AWG, length, insulation rating, as well as single or multi-phase electrical service must be considered in determining the power rating for each reel. End use application must not exceed the lowest rated component (reel or cord). End user is responsible for determining and ensuring compliance to national and local codes as required.
- Disconnect power source from reel while unspooling / spooling cord.
- · Cord should be completely unspooled from the reel when energized. Otherwise follow NEC ampacity derating factors in 310.15(B)(3)(a) where "# current carrying conductors in the service cord" X "#cord layers on the reel" = "# current carrying conductors" in a raceway. Apply the appropriate derating factor to the cord ampacity listed in 310.15(B)(16).

COXREELS® C Series "Combination" spring driven air hose/electric cord reels are two reels in one compact assembly. They are perfect for applications that require pneumatic air and an electrical power feed. The single expanded mounting base creates stability and adds to the convenience of one mounting pattern. This series is also available in dual hose combinations.

C SERIES Do not exceed listed hose 0.D. to obtain maximum length.												Plug End
		HO	SE & CO	RD								SIZE
MODEL	ACCESSORY	INLET OUTLET	AWG / NO COND.	CORD FT.	TYPE	AMPS.	I.D.	0.D.	FT.	PSI	APRX. LBS.	INDEX
FOR INDOOR USI	E ONLY!		s electric and ible-free asse									
C-L350-5016-A	Single Industrial Receptacle [†]	⊕ ⊙	16/3	50	SJ0	13	3/8"	5/8"	50	300	79	1
C-L350-5012-A	Single Industrial Receptacle [†]	O	12/3	50	SJ0	20	3/8"	5/8"	50	300	84	1
C-L350-5012-B	Quad "4 Plug" Industrial Receptacle [†]	①	12/3	50	SJ0	20	3/8"	5/8"	50	300	85	1
C-L350-5016-F	Duplex G.F.C.I. Metal Industrial Receptacle [†]	1	16/3	50	SJ0	13	3/8"	5/8"	50	300	79	1
C-L350-5012-F	4		12/3	50	SJ0	20	3/8"	5/8"	50	300	84	1
C-L350-5016-E	Caged Drop Light with Tool Tap Plug [†]	6	16/3	50	SJT0	13	3/8"	5/8"	50	300	79	1
C-L350-5016-H	Industrial Duty LED Light [†]	\odot	16/3	50	SJT0	.17	3/8"	5/8"	50	300	79	1
C-L350-5016-K	Super-Bright LED Light with Tool Tap on Handle	6	16/3	50	SJT0	13	3/8"	5/8"	50	300	79	1
C-L350-5016-M	Compact Super-Bright LED Light	①	16/3	50	SJT0	.17	3/8"	5/8"	50	300	79	1
C-L350-5016-X	With Hose, With Cord,	\odot	16/3	50	SJ0	13	3/8"	5/8"	50	300	78	1
C-L350-5012-X	Less Accessory	\odot	12/3	50	SJ0	20	3/8"	5/8"	50	300	83	1
C-L350-5012-4	With Hose, With Cord, Less Accessory		12 / 4	50	SJ0	13	3/8"	5/8"	50	300	86	
C-L350L-5016L-X	Less Hose, Less Cord.		16/3	50	N/A	25	3/8"	5/8"	50	300	71	1
C-L350L-5012L-X	Less Accessory		12/3	50	N/A	25	3/8"	5/8"	50	300	71	1

REEL DIMENSIONS Technical Data Sheets Available On Website

SIZE INDEX	W	Н	L	Х	Υ	M	N	
1	16"	185⁄8"	17"	8"	9"	7"	8"	
		Overall Dimension	s	Ba	ise —	Mounting Pattern —		



WARNING: Cancer and reproductive Harm - See www.P65Warning.ca.gov for more information

TOP REQUESTED UPGRADES & ACCESSORIES





UPGRADE TO SOLID ROLLERS

Heavy duty machined from solid plastic rollers.



UPGRADE'TO NITRILE'OR RUBBER HOSE

NITRILE HOSE: Premium high quality, oil resistant, multi-purpose hose. The high tensile spiral synthetic yarn reinforcement provides excellent kink resistance. Temperature range: -20° F to +212° F.

SYNTHETIC RUBBER HOSE: Versatile general purpose hose. The synthetic rubber tube and cover resists heat, sunlight, ozone, and weathering. Temperature range -40° F to +212° F




DUAL HYDRAULIC MPD, TDMP & 1275HP SERIES

COXREELS® MPD, TDMP and 1275HP Series "Dual Hydraulic" hose reels have similar features to their related series, but have been redesigned to handle dual hydraulic applications. Choose between spring driven retraction at 3,000 PSI to 50 feet and hand crank or motorized models at 10,000 PSI to 200 feet.

SPRING DRIVEN DUAL HYDRAULIC SERIES

		HOSE				LESS HO	SE	SIZE
MODEL	I.D.	0.D.	FT.	PSI	APRX. LBS.	MODEL	APRX. LBS.	INDEX
MPD SERIES			e furnished s Maximum ter	nose banded together e	every 2-3 fee	et with		
-	-	-	-	-	-	MPDL-N-150	62	1
MPD-N-330	3/8"	11/16"	30	3,000	78	MPDL-N-330	62	1
MPD-N-430	1/2"	13/16"	30	2,500	79	MPDL-N-430	62	1
TDMP SERIES				tandard with d nperature 212		ose banded together e	every 2-3 fee	et with
TDMP-N-350	3/8"	11/16"	50	3,000	104	TDMPL-N-350	79	2
TDMP-N-450	1/2"	13/16"	50	2,500	106	TDMPL-N-450	79	2



HAND CRANK DUAL HYDRAULIC SERIES

LESS HOSE													
MODEL	DESCRIPTION	INLET	OUTLET	CAPACITY 1/4" I.D.	CAPACITY 3/8" I.D.	PSI	APRX. LBS	SIZE					
1125HP SERIES	10,000 psi - two 1/4" 9 10,000 psi can be easily						aulic tools r	equiring					
1275HPL-4-8	Rim Rewind	1/4"	1/2"	135'	85'	10,000*	37	3					
1275HPL-4-8-C	Geared Crank	1/4"	1/2"	135'	85'	10,000*	43	3					
1275HPL-4-8-A	Air Motor	1/4"	1/2"	135'	85'	10,000*	50	3					
1275HPL-4-8-E	Electric Motor	1/4"	1/2"	135'	85'	10,000*	68	3					
1275HPL-4-12	Rim Rewind	1/4"	1/2"	200'	125'	10,000*	39	4					
1275HPL-4-12-C	Geared Crank	1/4"	1/2"	200'	125'	10,000*	45	4					
1275HPL-4-12-A	Air Motor	1/4"	1/2"	200'	125'	10,000*	52	4					
1275HPL-4-12-E	Electric Motor	1/4"	1/2"	200'	125'	10,000*	70	4					

SUFFIX "4" OUTLET/ADAPTER OPTIONS

The option "4" is standard but can be adapted for your specific need. Simply replace "4" with an "A, B, C or D" option:

A = -4 JIC Male - # **7818**

B = -5 JIC Male # **7817** & $\frac{1}{2}$ " x $\frac{3}{8}$ " Reducer - # **7540**

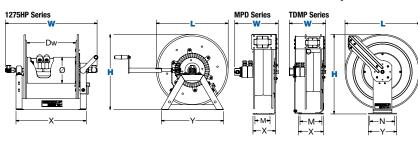
C = 1/4" BSP Female - # **7821**

D = M14 X 1.5 Female - # **7848**

*Use of non-standard outlet/adapter options may reduce typical working pressure safety.

REEL DIMENSIONS Technical Data Sheets Available On Website

		W		Н				Υ					
SIZE INDEX	CRANK / SPRING	ELEC.	AIR	CRANK / SPRING	ELEC.	L	Х	CRANK / SPRING	ELEC.	M	N	Ø	Dw
1	111/2"	-	-	211/8"	-	191/2"	6"	6"	-	4"	5"	•	-
2	115⁄8"	-	-	251/2"	-	24"	8"	9"	-	7"	8"	-	-
3	17 ¹ /2"	201/4"	19 ¹ /4"	185⁄8"	19 ¹ /8"	175⁄8"	133⁄8"	15 ³ /8"	16"	11 ⁷ /16"	10"	61/4"	8"
4	211/2"	241/4"	231/4"	185⁄8"	191/8"	175⁄8"	173⁄8"	153/8"	16"	15 ⁷ /16"	10"	61/4"	12"
			Overall Di	mensions -				Base —		Mounting	Pattern	— Dri	ım —



MPD, TDMP & 1275HP SERIES:: REEL SPECIFICATIONS

- External fluid path with dual port melanized 90° full-flow NPT swivel inlet
- Swivel Seals: TEFLON
- Sturdy single pedestal design with Coxreels' exclusive Super Hub™ dual axle support system
- · One-sided supply/return hookup
- Enclosed factory tuned & matched cartridge-style spring motor
- Non corrosive stainless steel spring, pawl & zinc plated ratchet
- Multi-position lock ratchet mechanism secures cable at desired length

TDMP SERIES

- External fluid path with dual port melanized 90° full-flow NPT swivel inlet
- · Swivel Seals: TEFLON
- Sturdy dual pedestal design with Coxreels' exclusive Super Hub™ triple axle support system
- · One-sided supply/return hookup
- Enclosed factory tuned & matched cartridge-style spring motor
- Non corrosive stainless steel spring, pawl & zinc plated ratchet
- Multi-position lock ratchet mechanism secures cable at desired length

1275 SERIES

- Two high pressure 90° full-flow melanized steel ¼" swivel inlets
- Swivel Seals: VITON®
- Designed for dual hydraulic emergency rescue systems & other high pressure hydraulic tools
- Sturdy all welded steel "A" frame, not bolted to strengthen the reel structure
- Two low profile outlet risers & open drum slot design for flat smooth hose wrap (must specify the type of outlets, see outlet options)



WARNING: Cancer and reproductive Harm – See www.P65Warning.ca.gov for more information



ACCESSORIES

SWIVELS & O-RING COMPATIBILITY CHART

		Brass	Zinc Plated Steel	Electroless Nickel Plated Steel	Stainless Steel	In-Line Nickel Plated Steel or Stainless Steel	Melonized Steel									Users ase co					own o	perati	ing s not l	isted.		
Available Swivel I.D. Female NPT fittings (*BSPT fittings available)	1/4"	•	•				•	1 = Recommended 2 = Fair 3 = Poor 4 = Unsatisfactory																		
	3/8"	•	•		•											<u> </u>	VOED)									
	1/2"	•	•		•											IM BASED)				O°F)			_	Ē		
	3/4"	•			•			1		25°F)	200°F)	300°F)	400°F)		KEROS	TROLEUM				T0 300°F)	_		300°F)	T0 400°F)		
	1"			•	•			1	Ä	2	2	2	2	2	¥.	(PETROLEUM			z	OXYGEN (200°F	OXYGEN (COLD)	ES	STEAM (BELOW 300°F)	00°FT		HER
	1 1/2"			•	•	•]	TYLENE	-30°F	+25°F	(200°F	(300°F	-	ੋਂ	ASE S		_	ITROGEN	GEN	GEN	PESTICIDES	AM (B	STEAM (300°F	VAGE	WAT
	2"			•	•	•]	ACET	AR	AR	AR	AR	ANTI	2	GRE/	5	Ā	Ĕ	οχ	ŏ	PES	STE	STE	SEWA	SEA
Available Swivel Seals (Refer to 0-Ring Compatibility Chart for desired application)	Buna	•	•	•	•	•		→	1	1	1	3	4	2	1	1 3	1	1	1	4	2	2	4	4	1	1
	EPDM	•	•	•	•	•		→	1	1	1	2	4	1	4	4 2	4	4	1	4	2	4	1	2	1	1
	Viton®	•	•	•	•	•	•	\rightarrow	1	2	1	1	1	2	1	1 1	1	1	1	2	1	1	2	3	2	2
	AFLAS			•	•			\rightarrow	1	3	1	1	1	1	2	2 1	2	1	1	4	2	1	2	3	1	1



Brass Swivels

CNC machined from solid brass swivels are built for general multi-purpose applications. Configured in a 90 degree fluid path with full flow designed. Working pressure up to 3,000 PSI & -40°F to 400°F.



Zinc Plated Steel Swivels

Machined from strong low carbon steel & configured in a 90 degree fluid path with full flow designed. Zinc plated steel swivels are recommended for non-corrosive applications. Working pressure up to 5,000 PSI & -40°F to 40°F*.



Electroless Nickel Plated Steel Swivels

Machined from strong low carbon steel & configured in a 90 degree fluid path with full flow designed. Nickel plated steel swivels are recommended for mildly corrosive applications. Working pressure up to 4 DOD PSI & 400°E



Stainless Steel Swivels

Machined from high quality, pure 316 stainless steel & configured in a 90 degree fluid path with full flow design. Stainless steel swivels offer superior corrosion protection. Working pressure up to 5,000 PSI & -40°F to 400°F*.

PVC INLET HOSE



In-line Swivels

Nickel plated steel or stainless steel swivel configured in an in-line fluid path with full flow design. Working pressure up to 1,500 PSI for 11/2* I.D. & 1,000 PSI for 2* I.D. -40°F to 400°F*.



WATER (UP TO 200F)

1

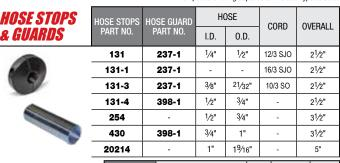
2

Melonized Steel Swivels

Configured in a 90 degree fluid path with ¹/4" ports, melonized steel swivels are used for hydraulic applications. Working pressure up to 10,000 PSI & -5°F to 400°F*.

*Temperature rating depends on the seal type selected

4.000 PSI & -40°F to 400°F*. **REEL SERIES MOUNTING &** ROLLER BRACKETS MP & HP P-W & SHW £, 15720 Swing Bracket For vertical surface mounting, allows reel to swing 180°. Powder coated crinkle black 1/4" steel. Weight: 5 lbs. 15725 For horizontal surface mounting, ball bearing rotation, allows reel to swivel 345°. Powder coated crinkle black heavy gauge steel. Weight: 6 lbs. 15721 NOT FOR USE IN CEILING APPLICATIONS. **EZ-Up Bracket** Reel easily slides in & out for easy over-head mounting. Use as an alternative to 15723 the #MR-1. Must be ordered with #15724 "I" or "H" beam installations. Weight: EZ-Up "I" or "H" Beam Adapter Must be ordered with #15723. Powder 15724 • coated crinkle black, all steel construction. • Mounting Bracket MR-1 For overhead mounting, fits 3" to 8 ½" flange on "I" or "H" beam. Powder coated crinkle black ¾16" bent steel. Weight: MRT-1 4RB 4-Way Roller Bracket • Heavy gauge steel, powder coated Coxreels blue (4RB) Available in stainless steel (4RB-SS). 4RB-SS • Weight: 1 lbs.





PART NO.	FITTINGS	I.D.	LENGTH	PSI	
5150-1.5	1/4" Male x Female NPT	1/4"	18"	300	
5153-1.5	3/8" Male x Female NPT	3/8"	18"	300	
5154-1.5	¹ /2" Male x Female NPT	1/2"	18"	300	
5155-1.5	3/4" Male x Male NPT	3/4"	18"	300	
5224-1.5	3/8" Male x Male NPT	3/8"	18"	3,000	
5256-1.5	¹ /2" Male x Male NPT	1/2"	18"	2,500	
5290-1.5	3/4" Male x Male NPT	3/4"	18"	1,500	
5304-1.5	1/4" Male x Male NPT	1/4"	18"	5,000	
5336-1.5	3/8" Male x Male NPT	3/8"	18"	4,000	

END ESTRICTORS	ADD SUFFIX	I.D.	DESCRIPTION	PSI
	-BXB	1/4"	Black PVC Bend Restrictor	300
	-BXB	3/8"	Black PVC Bend Restrictor	300
No. of Contract of	-BXB	1/2"	Black PVC Bend Restrictor	300

Designed to limit the degree of bending without compromising the integrity of the hose assembly while also preventing the hose-end from kinking, excessive wearing, & tearing.



WARNING: Cancer and reproductive Harm – See www.P65Warning.ca.gov for more information



CUSTOMIZE YOUR REEL FROM CONCEPT TO COMPLETION



CUSTOMIZE YOUR REEL WITH COXREELS CUSTOM PRODUCTS:

Our engineering capabilities and manufacturing processes allow us to design and build top quality products for any conceivable application where reels are needed.

- Customize fluid paths/axles or create custom brackets, mounts, and accessories.
- Integrate with your specific hardware, systems, or devices.
- . Modify drums, add divider disks, manipulate openings, or integrate hose handling devices.
- . Combine features of various reel model lines, creating your own hybrid reel.
- Create custom retraction systems.
- Increase temperature and pressure capabilities, or multiply
- The possibilities are only limited by your imagination!

POWDER COAT OPTIONS*

3 digit suffix for spring driven or 4 digit suffix for hand crank & motorized models.







-GXX or -GXXX Grav



-KXX or -KXXX Gloss Black



-CXX or -CXXX Crinkle Black



-WXX or -WXXX White



-NXX or -NXXX Green

*Minimum quantity & or dollar amount may apply



SAFETY REWIND SYSTEM

EZ-Coil® is a patented controlled retraction technology offered exclusively on Coxreels' Safety Series reels. EZ-Coil® retracts up to 80% slower than conventional reels, resulting in workplace safety, protection from injury & costly property damage.

NOBODY SHOULD BE WITHOUT EZ-COIL®!



ised on an independent evaluation performed by COXREELS. Dending on certain conditions, results may vary.



SAFETY FIRST 🛮



NOTE: All designs, specifications, and dimensional data contained in this book are subject to change without notice. No additional warranties, express or implied, including warranties of merchantability for fitness for a particular purpose, are created by the descriptions and depictions of the products on in this book.



All reels will carry the following warning

Parts and components will carry warning labels relative to the respective materials used.



WARNING

This product can expose you to chemicals including nickel, which are known to the State of California to cause cancer, and chemicals including chromium, which are known to the State of California to cause birth defects or other reproductive harm.

For more information: www.P65Warnings.ca.gov/produ



INDUSTRY CATALOGS

















PRODUCT CATALOGS

















CORPORATE HEADQUARTERS: Tempe, Arizona USA Phone: 480.820.6396 Fax: 480.820.5132 Toll Free: 800.COX.REEL Toll Free Fax: 800.229.REEL www.coxreels.com info@coxreels.com



INTERNATIONAL: EUROPE / MIDDLE EAST / AFRICA

Phone: +44 (0) 1536 464 990 Fax: +44 (0) 1536 464 999

www.crireels.com sales@crireels.com

