HOSE, CORD & CABLE REELS



SERVICE TRUCK REELS

COXREELS IT'S NOT JUST A LABEL, IT'S A BADGE OF HONOR

Hose, cord, and cable reels are essential components on service trucks, mechanic trucks, lube trucks, and skids. Reels are the preferred choice for managing hoses or neatly and conveniently storing them.

The Recognized Industry Leader

Coxreels is wholesale only since 1923. Our product is made to high standards, supplying industrial grade product to distributors and OEMs worldwide. We are recognized as the leader in the reeling industry. We have been providing the most complete and diverse line of hose, cord, and cable reels for 10 decades!

The Most Complete Line of Utility/Service Reels in the Market

Upgrade your shop floor or service vehicle with Coxreels heavy duty industrial grade hose, cord, and cable reels. Built for heavy use, indoor and outdoor applications, our hose, cord, and cable reels offer flexible mounting options and have designs that ease installation.

Proven reeling solutions to service vehicle needs!

We have reels for any conceivable application. The common applications we have identified on service trucks, mechanic trucks, lube trucks, enclosed lube trucks, lube skids, fuel trucks, water trucks, welder trucks and more include, but are not limited to:

- Air service reels for service vehicles featuring air compressors
- · Antifreeze/coolant reels for service vehicles with coolant product delivery capacities
- Water discharge reels for service vehicles featuring water tanks
- Oil product delivery reels for service vehicles featuring oil product tanks
- Waste oil dispensing reels for service vehicles featuring waste oil tanks
- Grease delivery reels for service vehicles featuring grease, heavy hydraulics product tanks
- Pressure washing reels for service vehicles with pressure washing capabilities
- Fuel dispensing reels for service vehicles featuring fuel tanks
- Welding hose reels for service vehicles with oxy-acetylene tanks
- Welding cable reels for service vehicles featuring welders.

Our versatile and wide reel selection handles various capacities and comes in different sizes to suit any service vehicle requirement. Our standard reeling devices suggested in this catalog are already specified to meet the needs of the utility and service markets. Coxreels also has the engineering power to design and build custom reels, so please consult the factory if you cannot locate a reel that will work with your equipment, we will be happy to assist you with a solution.

VALUE THE DIFFERENCE... Make COXREELS your reel choice!

2 SERVICE TRUCKS www.coxreels.com • 1.800.COX.REEL



PROFESSIONAL GRADE FEATURES

A HIGHER LEVEL OF STANDARDS



CPC™ POWDER COAT Our blue powder coat finish is long lasting, chip resistant & rust inhibiting



BRASS SWIVEL External fluid path. machined from solid brass, full flow, swivel for simple seal maintenance



STEEL AXLE 1" solid steel axle & lubricated bearings for extra strength & durability. Not a hollow tube & no fluid travels through it



durability for heavy-duty applications in commercial and industrial settings



External CPC powder

coated steel components

cover for simple slip ring

routine maintenance

COXREELS <u>-CÓII</u>

EZ-COIL® SERIES A patented safety system that retracts up to 80% slower than conventional reels



CNC SPUN DISCS All steel rolled edges & ribbed discs for added safety strength & durability



CARTRIDGE MOTOR Enclosed factory tuned & matched cartridge style motor for safe & easy replacement



LOW PROFILE RISER Low profile riser with open drum slot allows for smooth even hose wraps that will not pinch or bind your hose. NO HUMP!



ALL WELDED STEEL "A" FRAME All welded steel "A" frame for strength & durability. NOT BOLTED!




2 YEAR WARRANTY Coxreels proudly stands behind our reels as they are built to last!



USA MADE, QUALITY & SUPPORT

We take great pride in designing, building & supplying the world's finest reels made right here in the U.S.A.

3



VISIT US

Coxreels is committed to providing our customers with the ultimate online experience as they navigate through the most complete and diverse line of hose, cord, and cable reels.

We hope that you enjoy the fresh look and feel of our updated website and find that this portal serves as a valuable resource for you!





PERFORMANCE HOSE REELS

COXREELS® P Series "Performance" spring driven hose reels have a long history of dependability and trouble free performance. Their compact space-saving size and heavy duty construction make them highly versatile and virtually indestructible. Time-tested proven components, superior design and craftsmanship have contributed to it's worldwide reputation as the most trusted hose reel.

P SERIES						Do not exceed list	ed hose O.D. to obta		im ler
			HOSE				LESS HO	SE	SIZ
MODEL	I.D.	0.D.	FT.	PSI	APRX. LBS.	EZ-COIL MODELS	MODEL	APRX. LBS.	IND
OW PRESSURE						rvice with a maximum te water or oil.	emperature 150°F.		
P-LP-125	1/4"	1/2"	25	300	27	EZ-P-LP-125	P-LPL-125	24	1
P-LP-150	1/4"	1/2"	50	300	40	EZ-P-LP-150	P-LPL-150	35	:
P-LP-325	3⁄8"	5⁄8"	25	300	28	EZ-P-LP-325	P-LPL-325	25	2
P-LP-350	3⁄8"	5⁄8"	50	300	43	EZ-P-LP-350	P-LPL-350	36	:
P-LP-425	1/2"	3⁄4"	25	300	44	-	P-LPL-425	39	4
P-LP-450	1/2"	3⁄4"	50	300	48	EZ-P-LP-450	P-LPL-450	43	6
MEDIUM PRESS	JRE					wire braid hose suitabl num Temperature 212°F			
P-MP-320	3⁄8"	11/16"	20	3,000	46	-	P-MPL-320	41	4
P-MP-325	3⁄8"	11/16"	25	3,000	49	-	P-MPL-325	42	6
P-MP-420	1/2"	13/16"	20	2,500	47	-	P-MPL-420	41	6
P-MP-425	1/2"	13/16"	25	2,500	49	EZ-P-MP-425	P-MPL-425	42	6
IIGH PRESSURE						.E. 100R16 #1 or #2 wir emperature 212°F. (If us			
P-HP-120	1/4"	9⁄16"	20	5,000	46	-	P-HPL-120	41	4
P-HP-125	1/4"	9⁄16"	25	5,000	48	EZ-P-HP-125	P-HPL-125	42	4
P-HP-130	1/4"	9⁄16"	30	5,000	50	-	P-HPL-130	43	4
P-HP-320	3⁄8"	11/16"	20	4,000	47	-	P-HPL-320	41	4
P-HP-325	3⁄8"	11⁄16"	25	4,000	49	EZ-P-HP-325	P-HPL-325	42	4
P-HP-330	3/8"	11/16"	30	4.000	51		P-HPL-330	43	4

REEL	DIME	nsion	S Techn	ical Data S	Sheets Avai	lable On W	/ebsite
SIZE INDEX	w	W H		х	Y	М	Ν
1	57⁄8"	147⁄8"	131/2"	5"	6"	3"	5"
2	61/2"	147/8"	131/2"	5"	6"	3"	5"

6"

6"

Base

6"

6"

4"

4"

Mounting Pattern

5"

5'

18⁵/8" 17¹/8"

18⁵/8" 17¹/8"

Overall Dimensions

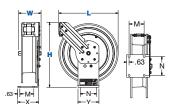
3

4

/////

6³⁄4"

7"



TOP REQUESTED UPGRADES & ACCESSORIES

WARNING: Cancer and reproductive Harm - See

www.P65Warning.ca.gov for more information

MA - 112 LA. PSERIES

 External fluid path with machined from solid brass 90° full-flow NPT swivel inlet (Zinc plated steel swivel on HP models)

· Sturdy single pedestal reel with space saving design

· 1" solid steel axle & lubricated precision bearings for

· Controlled retraction speed up to 80% slower on

Guide arm adjusts to wall, floor, vehicle & overhead positions · Solid one piece, heavy gauge 1/4" steel base & support post

· Enclosed factory tuned & matched cartridge-style spring motor

· Non-corrosive stainless steel spring, pawl & zinc plated ratchet

· Multi-position lock ratchet mechanism secures hose at

P SERIES :: REEL SPECIFICATIONS

facilitates workplace organization

· Swivel Seals: NITRILE DESIGN & STRUCTURE

for maximum stability

EZ-COIL models

smooth rotation

desired length



<u>ORDER EZ-COIL® MODELS</u>

EZ-Coil[®] is a patented controlled retraction technology offered exclusively on Coxreels' Safety Series reels. It retracts up to 80% slower than conventional reels, resulting in workplace safety, protection from injury & costly property damage.

UPGRADE TO NITRILE OR RUBBER HOSE

NITRILE HOSE: Premium high quality, oil resistant, multi-purpose hose. The high tensile spiral synthetic yarn reinforcement provides excellent kink resistance. Temperature range: -20° F to +212° F.

SYNTHETIC RUBBER HOSE: Versatile general purpose hose. The synthetic rubber tube and cover resists heat, sunlight, ozone, and weathering. Temperature range -40° F to +212° F

UPGRADE TO STAINLESS STEEL SWIVEL

Based on the upgraded medium pressure swivel, the stain-less steel swivel is machined from solid 316 stainless steel and features increased wall thicknesses with upgraded seals and backup rings.



SEE PAGE 17 FOR ADDITIONAL ACCESSORIES

UPGRADE TO SOLID ROLLERS

Heavy duty machined from solid plastic rollers.

ADD AIR TOOL KIT

/////

BEND RESTRICTOR: Designed to limit the degree of bending without compromising the integrity of the hose assembly while also preventing the hose-end from kinking, excessive wearing, and tearing. Available for low pressure models.

QUICK DISCONNECT: Quick disconnect couplings tread onto end of hose fitting to provide fast, leak-proof connections for low pressure hose lines.

ADD BEND RESTRICTOR

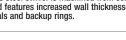
Designed to limit the degree of bending without compromising the integrity of the hose assembly while also preventing the hose-end from kinking, excessive wearing, and tearing. Available for low pressure models.



SERVICE TRUCKS www.coxreels.com • 1.800.COX.REEL

SWIVEL

@ EZ-COIL



HEAVY DUTY HOSE REELS

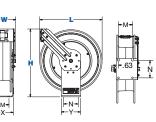
COXREELS® SH Series "Super HubTM" spring driven hose reels, like the P Series, have a long history of dependable performance. The larger chassis and frame accommodate longer lengths and larger diameters of hose. Coxreels' original Super HubTM dual axle support system increases the stability during operation, reduces vibration and strengthens the structural integrity of the reel.

SH, MP & HP SERIES

						im lengtr			
			HOSE				LESS HO	SE	SIZE
MODEL	I.D.	0.D.	FT.	PSI	APRX. LBS.	EZ-COIL MODELS	MODEL	APRX. LBS.	INDEX
LOW PRESSURE						vice with a maximum te	emperature 150°F.		
						water or oil.	I		_
SH-N-350	3⁄8"	5⁄8"	50	300	50	EZ-SH-350	SHL-N-350	44	1
SH-N-375	3⁄8"	5⁄8"	75	300	68	EZ-SH-375	SHL-N-375	59	2
SH-N-3100	3⁄8"	5⁄8"	100	300	71	EZ-SH-3100	SHL-N-3100	60	2
SH-N-450	1/2"	3⁄4"	50	300	54	EZ-SH-450	SHL-N-450	46	1
SH-N-475	1/2"	3⁄4"	75	300	68	EZ-SH-475	SHL-N-475	57	3
SH-N-4100	1/2"	3⁄4"	100	300	81	EZ-SH-4100	SHL-N-4100	66	3
SH-N-525	3⁄4"	1 ¹ /16"	25	300	52	EZ-SH-525	SHL-N-525	45	4
SH-N-550	3⁄4"	1 ¹ /16"	50	300	69	EZ-SH-550	SHL-N-550	56	5
MEDIUM PRESSU	RF					wire braid hose suitabl		application	S.
						Maximum Temperature :	1		
MP-N-350	3⁄8"	11⁄16"	50	3,000	65	EZ-MP-350	MPL-N-350	53	1
MP-N-450	1/2"	13⁄16"	50	2,500	67	EZ-MP-450	MPL-N-450	53	6
MP-N-525	3⁄4"	1 ¹ /16"	25	1,500	61	-	MPL-N-525	51	4
MP-N-535	3⁄4"	1 ¹ /16"	35	1,500	68	-	MPL-N-535	54	4
HIGH PRESSURE						.E. 100R16 #1 or #2 wir emperature 250°F.	re braid hose suitable	for grease	and
HP-N-150	1/4"	9⁄16"	50	5,000	64	EZ-HP-150	HPL-N-150	53	6
HP-N-350	3⁄8"	11⁄16"	50	4,000	65	EZ-HP-350	HPL-N-350	53	7

REEL DIMENSIONS Technical Data Sheets Available On Website

SIZE INDEX	W	H	L	Х	Y	М	Ν
1	81/4"	211/4"	191/2"	6"	6"	4"	5"
2	81/4"	251/2"	24"	6"	6"	4"	5"
3	83/4"	251/2"	24"	6"	6"	4"	5"
4	9¾"	211/4"	191/2"	6"	6"	4"	5"
5	91/8"	251/2"	24"	6"	6"	4"	5"
6	83/4"	211/4"	191/2"	6"	6"	4"	5"
7	9½"	211/4"	191/2"	6"	6"	4"	5"
	Overall Dimensions			Ba	se —	L Mounting	9 Pattern



/////

TOP REQUESTED UPGRADES & ACCESSORIES



ORDER EZ-COIL® MODELS

EZ-Coil® is a patented controlled retraction technology offered exclusively on Coxreels' Safety Series reels. It retracts up to 80% slower than conventional reels, resulting in workplace safety, protection from injury & costly property damage.

UPGRADE TO NITRILE OR RUBBER HOSE

NITRILE HOSE: Premium high quality, oil resistant, multi-purpose hose. The high tensile spiral synthetic yarn reinforcement provides excellent kink resistance. Temperature range: -20° F to +212° F.

SYNTHETIC RUBBER HOSE: Versatile general purpose hose. The synthetic rubber tube and cover resists heat, sunlight, ozone, and weathering. Temperature range -40° F to +212° F

UPGRADE TO STAINLESS STEEL SWIVEL

Based on the upgraded medium pressure swivel, the stainless steel swivel is machined from solid 316 stainless steel and features increased wall thicknesses with upgraded seals and backup rings.



SH, MP & HP SERIES .: REEL SPECIFICATIONS

- SWIVEL
 - External fluid path with machined from solid brass 90 $^\circ$ full-flow NPT swivel inlet (Zinc plated steel swivel on HP models)
 - Swivel Seals: NITRILE

SH, MP & HP SERIES

DESIGN & STRUCTURE

- Sturdy single pedestal reel features Coxreels' exclusive Super Hub™ dual axle support system
- Guide arm adjusts to wall, floor, vehicle & overhead positions
 Solid one piece, heavy gauge 1/4" steel base & support post
- for maximum stability • 1" solid steel axle & lubricated precision bearings for smooth rotation • Controlled retraction sneed up to 80%
- smooth rotation Controlled retraction speed up to 80% slower on EZ_COIL models
- Enclosed factory tuned & matched cartridge-style spring motor
- Non-corrosive stainless steel spring, pawl & zinc plated ratchet
 Multi-position lock ratchet mechanism secures hose at desired length



WARNING: Cancer and reproductive Harm – See www.P65Warning.ca.gov for more information

SEE PAGE 17 FOR ADDITIONAL ACCESSORIES



UPGRADE TO SOLID ROLLERS

Heavy duty machined from solid plastic rollers.



ADD AIR TOOL KIT

BEND RESTRICTOR: Designed to limit the degree of bending without compromising the integrity of the hose assembly while also preventing the hose-end from kinking, excessive wearing, and tearing. Available for low pressure models.

QUICK DISCONNECT: Quick disconnect couplings tread onto end of hose fitting to provide fast, leak-proof connections for low pressure hose lines.

ADD BEND RESTRICTOR

Designed to limit the degree of bending without compromising the integrity of the hose assembly while also preventing the hose-end from kinking, excessive wearing, and tearing. Available for low pressure models.



EZ-COIL®

/////

5

114, 314, 1D.

SUPREME DUTY HOSE REELS

T SERIES

w

93

97/8

121/2

reliability in the most abusive and demanding environments.

213 Triple axle support with a full frame & Super Hub™

T SERIES

TSERIES :: REEL SPECIFICATIONS

SWIVEL

114 - 1 1.0.

- External fluid path with machined from solid brass 90° full-flow NPT swivel inlet (Zinc plated steel swivel on HP models)
- Swivel Seals: NITRILE
- · Electroless nickel plated steel swivel on 1" models

DESIGN & STRUCTURE

- Sturdy dual pedestal reel features Coxreels' exclusive Super Hub™ triple axle support system
- · Guide arm adjusts to wall, floor, vehicle & overhead positions Stainless Steel rollers on 3/4" & 1" models
- · Solid one piece, heavy gauge 1/4" steel base & support posts for maximum strength
- · 1" solid steel axle & lubricated precision bearings for smooth rotation
- · Controlled retraction speed up to 80% slower on EZ-COIL models
- · Enclosed factory tuned & matched cartridge-style spring motor
- · Non-corrosive stainless steel spring, pawl & zinc plated ratchet
- · Multi-position lock ratchet mechanism secures hose at desired length
 - WARNING: Cancer and reproductive Harm See www.P65Warning.ca.gov for more information

TOP REQUESTED UPGRADES & ACCESSORIES



ORDER EZ=COIL@MODELS EZ-Coil[®] is a patented controlled retraction

technology offered exclusively on Coxreels' Safety Series reels. It retracts up to 80% slower than conventional reels, resulting in workplace safety, protection from injury & costly property damage.

UPGRADE TO NITRILE OR RUBBER HOSE

NITRILE HOSE: Premium high quality, oil resistant, multi-purpose hose. The high tensile spiral synthetic yarn reinforcement provides excellent kink resistance. Temperature range: -20° F to +212° F.

SYNTHETIC RUBBER HOSE: Versatile general purpose hose. The synthetic rubber tube and cover resists heat, sunlight, corne, and weathering. Temperature range -40° F to +212° F

h

UPGRADE TO STAINLESS STEEL SWIVEL

Based on the upgraded medium pressure swivel, the stain-less steel swivel is machined from solid 316 stainless steel and features increased wall thicknesses with upgraded seals and backup rings.



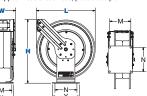
Do not exceed listed hose 0.D. to obtain maximum length.

			HOSE	LESS HOS	SE .	SIZE			
MODEL	I.D.	0.D.	FT.	PSI	APRX. LBS.	EZ-COIL MODELS	MODEL	APRX. LBS.	INDEX
LOW PRESSURE						rvice with a maximum t water or oil.	emperature 150°F.		
TSH-N-350	3⁄8"	5⁄8"	50	300	61	EZ-TSH-350	TSHL-N-350	55	1
TSH-N-375	3⁄8"	5⁄8"	75	300	82	EZ-TSH-375	TSHL-N-375	73	2
TSH-N-3100	3⁄8"	5⁄8"	100	300	85	EZ-TSH-3100	TSHL-N-3100	74	2
TSH-N-450	1/2"	3⁄4"	50	300	63	EZ-TSH-450	TSHL-N-450	55	1
TSH-N-475	1/2"	3⁄4"	75	300	82	EZ-TSH-475	TSHL-N-475	71	2
TSH-N-4100	1/2"	3⁄4"	100	300	95	EZ-TSH-4100	TSHL-N-4100	80	2
TSH-N-550	3⁄4"	1 ¹ /16"	50	300	83	EZ-TSH-550	TSHL-N-550	70	3
TSH-N-575	3⁄4"	1 ¹ /16"	75	300	93	-	TSHL-N-575	73	4
TSH-N-650	1"	1 ¹ /2"	50	300	98	-	TSHL-N-650	77	4
MEDIUM PRESSU	IRE					e wire braid hose suitab Maximum Temperature		pplications	δ.
TMP-N-350	3⁄8"	11/16"	50	3,000	74	EZ-TMP-350	TMPL-N-350	61	1
TMP-N-375	3⁄8"	11/16"	75	3,000	99	EZ-TMP-375	TMPL-N-375	80	2
TMP-N-3100	3⁄8"	11/16"	100	3,000	106	-	TMPL-N-3100	82	2
TMP-N-450	1/2"	13⁄16"	50	2,500	77	EZ-TMP-450	TMPL-N-450	64	1
TMP-N-475	1/2"	13/16"	75	2,500	100	EZ-TMP-475	TMPL-N-475	80	2
TMP-N-4100	1/2"	13⁄16"	100	2,500	106	-	TMPL-N-4100	80	2
TMP-N-550	3⁄4"	1 ¹ /16"	50	1,500	94	EZ-TMP-550	TMPL-N-550	74	3
TMP-N-575	3⁄4"	1 ¹ /16"	75	1,500	100	-	TMPL-N-575	77	5
TMP-N-650	1"	13⁄8"	50	1,250	116	-	TMPL-N-650	81	5
HIGH PRESSURE						A.E. 100R16 #1 or #2 wi remperature 250°F.	re braid hose suitable	for grease	and
THP-N-150	1/4"	9⁄16"	50	5,000	74	EZ-THP-150	THPL-N-150	62	1
THP-N-175	1/4"	9⁄16"	75	5,000	88	EZ-THP-175	THPL-N-175	71	2
THP-N-1100	1/4"	9⁄16"	100	5,000	104	EZ-THP-1100	THPL-N-1100	82	2
THP-N-350	3⁄8"	11/16"	50	4,000	78	EZ-THP-350	THPL-N-350	66	1
THP-N-375	3⁄8"	¹¹ /16"	75	4,000	98	EZ-THP-375	THPL-N-375	80	2
					To	order EZ-Coil® equipped	d models less hose, pl	ease add p	refix "EZ-"

COXREELS® T Series "Truck Mount" spring driven hose reels are the toughest hose reels in the spring driven line. The extra large chassis with dual pedestal-style arms and Coxreels' Super Hub™ provides triple axle support while reducing vibration and strengthening the structural integrity of the reel. Making it perfect for on and off-road applications that demand

REEL DIMENSIONS TH

1/1 9		lechn	ical Data S	sheets Avai	lable On W	lebsite	(273)
W	н	L	Х	Y	М	Ν	
3⁄8"	211/4"	191/2"	8"	9"	7"	8"	19 F
3⁄8"	25 ¹ /2"	24"	8"	9"	7"	8"	
7/8"	251/2"	24"	8"	9"	7"	8"	
2"	251/2"	24"	8"	9"	7"	8"	
21/2"	251/2"	24"	8"	9"	7"	8"	M
Overall Dimensions			Ba	ise	L Mountin	g Pattern	⊷x—-



SEE PAGE 17 FOR ADDITIONAL ACCESSORIES

UPGRADE TO SOLID ROLLERS

Heavy duty machined from solid plastic rollers. Only for T Series models 3/8" and 1/2".

ADD AIR TOOL KIT

////

BEND RESTRICTOR: Designed to limit the degree of bending without compromising the integrity of the hose assembly while also preventing the hose-end from kinking, excessive wearing, and tearing. Available for low pressure models.

QUICK DISCONNECT: Quick disconnect couplings tread onto end of hose fitting to provide fast, leak-proof connections for low pressure hose lines.

ADD BEND RESTRICTOR

Designed to limit the degree of bending without com-promising the integrity of the hose assembly while also preventing the hose-end from kinking, excessive wearing, and tearing. Available for low pressure models



SERVICE TRUCKS www.coxreels.com • 1.800.COX.REEL

6

-COIL

SPRING DRIVEN WELDING HOSE REELS P-W& SHW SERIES

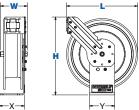
COXREELS® P-W and SHW Series spring driven "Welding" hose reels are the ideal solution for managing bulky twin line welding hose. The P-W Series, like the P Series, is more compact in size and shares the reputation for long lasting performance. The SHW Series has a larger chassis and frame to accommodate longer lengths of welding hose and Coxreels' original Super Hub dual axle support system for increased stability during operation, less vibration and greater structural integrity.

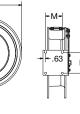
P-W & SH	N SE	RIES			Do not excee	ed listed hose O.D. to obta	in maxim	um length.
		HO	SE			LESS HOSE		SIZE
MODEL	I.D.	FT.	PSI	APRX. LBS.	EZ-COIL MODELS	MODEL	APRX. LBS.	INDEX
OXYGEN-ACETYLE	NE				amese type meeting R.M t recommended.	M.A. and C.G.A. type V.D. gr	ade R spec	cifications.
P-W-125	1/4"	25	200	46	EZ-P-W-125	P-WL-125 [†]	39	1
SHW-N-150	1/4"	50	200	64	EZ-SHW-150	SHWL-N-150 [†]	52	2
SHW-N-175	1/4"	75	200	80	EZ-SHW-175	SHWL-N-175 [†]	63	3
SHW-N-1100	1/4"	100	200	84	EZ-SHW-1100	SHWL-N-1100	62	3
OTHER FUELS					amese type grade "T." (propane, natural and fu	Grade "T" reels and hoses a lel.	are used fo	r a wide
P-WT-125	1⁄4"	25	200	46	EZ-P-WT-125	P-WTL-125 [†]	39	1
SHWT-N-150	1⁄4"	50	200	64	EZ-SHWT-150	SHWTL-N-150 [†]	52	2
SHWT-N-175	1/4"	75	200	80	EZ-SHWT-175	SHWTL-N-175 [†]	63	3
SHWT-N-1100	1/4"	100	200	84	EZ-SHWT-1100	SHWTL-N-1100	62	3

To order EZ-Coil[®] equipped models less hose, please add prefix "EZ-". Less hose models comes with inlet hose

REEL DIMENSIONS Technical Data Sheets Available On Website

SIZE INDEX	w	H	L	Х	Y	М	N
1	81⁄2"	185⁄8"	17"	6"	6"	4"	5"
2	10 ¹ /4"	21 ¹ /4"	19 ¹ /2"	6"	6"	4"	5"
3	101/4"	251⁄2"	24"	6"	6"	4"	5"
i	()verall Dimension	s	Ba	ISE	Mountin	a Pattern





Usted[†] **P-W & SHW SERIES** :: REEL SPECIFICATIONS

- External fluid path with 90° full-flow dual ported brass swivel offering both connections from the same side of the reel
- · Swivel lock bracket ensures maximum safety
- Swivel Seals: VITON[®]

DESIGN & STRUCTURE

- Designed for Oxy-Acetylene or "T" grade welding hose
 Single pedestal reel with space saving design facilitates
- workplace organization • Guide arm adjusts to wall, floor & overhead positions
- Solid one piece, heavy gauge 1/4" steel base & support post for maximum stability
- 1" solid steel axle & lubricated precision bearings for smooth rotation
- Coxreels' exclusive Super Hub™ dual axle support system on models with size index #2 & #3
- Controlled retraction speed up to 80% slower on
 EZ-COIL models
- Enclosed factory tuned & matched cartridge-style spring motor
- Non corrosive stainless steel spring, pawl & zinc plated ratchet
- Multi-position non-sparking lock ratchet mechanism secures hose at desired length



WARNING: Cancer and reproductive Harm – See www.P65Warning.ca.gov for more information

SEE PAGE 17 FOR ADDITIONAL ACCESSORIES

TOP REQUESTED UPGRADES & ACCESSORIES



MADE IN THE

USA SINCE 1923 ORDER EZ-COIL® MODELS

EZ-Coil[®] is a patented controlled retraction technology offered exclusively on Correels' Safety Series reels. It retracts up to 80% slower than conventional reels, resulting in workplace safety, protection from injury & costly property damage.



4=<u>way roller bracket</u>

Heavy gauge steel, powder coated Coxreels blue (4RB). Weight: 1 lbs.

EZ-COIL®



P-WC SERIES SPRING DRIVEN WELDING CABLE REELS

COXREELS® P-WC Series spring driven "Welding Cable" reels protect and extend the life of your welding cable by neatly and conveniently storing it on a 25, 35 or 50 foot self-retracting welding cable reel. They are the solution for keeping your work area safe, organized and efficient.

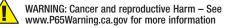
P-WC SERIES :: REEL SPECIFICATIONS

- External, easily accessible heavy gauge CPC[™] powder coated steel components cover for simple slip ring routine maintenance
- Electrical current runs through a 450 AMP rated slip ring

DESIGN & STRUCTURE

#65A-#2105A

- Designed for electrode & grounding lead applications (each lead requires an individual reel)
- Single pedestal reel with space saving design facilitates workplace organization
- Welding cable clamp available (see below)
- Guide arm adjusts to wall, floor, vehicle & overhead positions
 Solid one piece, heavy gauge 1/4" steel base & support post for maximum stability
- 1" solid steel axle & lubricated precision bearings for smooth rotation
- Enclosed factory tuned & matched cartridge-style spring motor
- Non corrosive stainless steel spring, pawl & zinc plated ratchet
- Multi-position lock ratchet mechanism secures cable at desired length



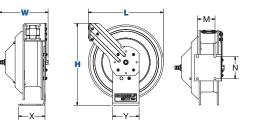
P-WC	SERIES	Caution: Whe
		OADLE

		CABLE				LESS CABI	LE	SIZE
MODEL	FT.	TYPE	VOLT.	AMPS.	APRX. LBS.	MODEL	APRX. LBS.	INDEX
WELDING CABLE	REEL	Protect & ex clean & orga		of your weldir	ng cable while	keeping your work area a	nd vehicles	
P-WC13-3506	35	6GA	600	75	31	P-WC13L-3506	26	1
P-WC13-5006	50	6GA	600	75	35	P-WC13L-5006	28	1
P-WC13-3504	35	4GA	600	150	34	P-WC13L-3504	26	1
P-WC13-5004	50	4GA	600	150	39	P-WC13L-5004	28	1
P-WC13-3502	35	2GA	600	225	36	P-WC13L-3502	26	1
P-WC17-5002	50	2GA	600	225	56	P-WC17L-5002	42	2
P-WC13-2501	25	1GA	600	300	35	P-WC13L-2501	26	1
P-WC17-5001	50	1GA	600	300	60	P-WC17L-5001	42	2
P-WC13-2510	25	1/0	600	350	37	P-WC13L-2510	26	1
P-WC17-5010	50	1/0	600	350	64	P-WC17L-5010	42	2
P-WC17-3520	35	2/0	600	450	60	P-WC17L-3520	42	2
P-WC17-5020	50	2/0	600	450	68	P-WC17L-5020	42	2

en using reel for extended periods of time unwind all cable to prevent heat build up.

REEL DIMENSIONS Technical Data Sheets Available On Website

SIZE INDEX	W	H	L	Х	Y	М	Ν				
1	81⁄2"	141⁄2"	133⁄4"	5"	6"	3"	5"				
2	11"	18 ¹ ⁄4"	17 ¹ ⁄4"	6"	6"	4"	5"				
		Overall Dimensions	3	Ba	ISE	Mounting Pattern					



TOP REQUESTED UPGRADES & ACCESSORIES



ADD ELECTROD #1101/DER Electrode holder features a six-position jaw pattern & has fully insulated, protected springs. # 7685



ADD GROUNDING GLAMP 300 Amp with solid copper jaws & fits cable ballpoint thru 3/0. #7688

SEE PAGE 17 FOR ADDITIONAL ACCESSORIES





HAND GRANK & MOTORIZED WELDING REELS 1125WCL SERIES

COXREELS® 1125WCL Series hand crank or motorized "Welding Cable" reels are great for grounding cable. Save time and effort as you extend the life of your expensive welding cable investment. All electrical components are set inside the drum offering a special narrow width. A stacking bracket is available to create a lead/ground combination in one organized unit.

1125WCL SERIES

		LESS C	ABLE								
MODEL	MODEL CABLE TYPE & CAPACITY APRX.										
WODEL	#2	#1	#1/0	#2/0	LBS.						
1125WCL-6- <mark>X</mark>	300'	250'	200'	150'	38	2					
1125WCL-12-X	600'	500'	400'	300'	45	3					



SUFFIX OPTIONS FOR YOUR REEL

Featuring a direct gear drive, the 1125WCL Series drive system is more dependable and maintenance free than a chain and sprocket. A solid steel ring gear is directly welded to the side of the disc for added rigidity and strength. Choose from several motor options shown in the table below. Select from the options below to substitute the "X" with.

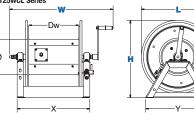
SEE PAGE 11 FOR ADDITIONAL MOTOR ACCESSORIES

SUFFIX	TYPE	DESCRIPTION	ADD ON APRX. LBS
Α	AIR - 4 VANE	ALUMINIUM BODY AIR MOTOR	8
С	FRONT HAND CRANK	BEVEL GEARED CRANK	3
ED	12 V DC, 1/2 HP EXP.	EXPLOSION PROOF, REVERSABLE	26
EB	24 V DC, 1/2 HP EXP.	EXPLOSION PROOF, REVERSABLE	26
EA	115 V AC, 1/2 HP EXP.	REVERSABLE AC RECTIFIED	26
н	HYDRAULIC	END PORTED 9/16-18 UNF	6

REEL DIMENSIONS Technical Data Sheets Available On Website

		W			H			Y				
SIZE INDEX	CRANK	ELEC.	AIR / HYD.	CRANK	ELEC.	L	Х	CRANK	ELEC.	Ø	Dw	
1	18"	-	-	13"	-	12"	8"	6"	-	5-1/2"	6-1/2"	
2	183⁄4"	197⁄8"	17¼"	18 ¹ /2"	19 ¹ /8"	171⁄2"	113⁄8"	153⁄8"	16"	8-1/2"	6"	
3	243⁄4"	257⁄8"	231/4"	181⁄2"	19½"	171⁄2"	173⁄8"	153⁄8"	16"	8-1/2"	12"	
Overall Dimensions								Base		Dri	ım	

1125WCI Series



TOP REOUESTED UPGRADES & ACCESSORIES



ADD 4-WAY ROLLERS

4-way enclosed pinch-proof stainless steel rollers are 1 in diameter supported by powder coated steel brackets. Weight: Add 10 lbs. to reel weight. Only for 1125WCL Series



SEE PAGE 17 FOR ADDITIONAL ACCESSORIES

ADD PINLOCK TO MOTORIZED MODELS The spring-loaded lock pin assembly is designed to lock & secure the reel, even in mobile conditions over rough terrain. Only for 1125WCL Series.

1125WCL SERIES :: REEL SPECIFICATIONS

- Drum-located slip ring assembly for simple routine maintenance
- · Electrical current runs through a 450 AMP rated slip ring

DESIGN & STRUCTURE

SLIP-RING

- · Designed for electrode & grounding lead applications
- · All welded steel "A" frame construction
- · Narrow width for convenient installation in restricted spaces
- · Permanently lubricated self-aligning pillow block bearings for trouble-free & smooth rotation
- · Adjustable tension brake to prevent "free-wheeling" during operation
- · Long-handled locking pin to secure reel from rotation during transport or storage
- · Reliable direct gear drive on motor driven models
- · Solid steel direct hand crank with smooth round handle
- · See Motor Options Chart



WARNING: Cancer and reproductive Harm - See www.P65Warning.ca.gov for more information





www.coxreels.com • 1.800.COX.REEL SERVICE TRUCKS



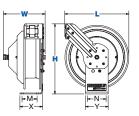
POWER CORD REELS

COXREELS® PC Series spring driven "Power Cord" reels are heavy duty, industrial grade power sources. They replace tangled extension cords and self-retract to increase safety, productivity and efficiency. Modeled after the P and SH Series, the PC Series are designed for long-lasting, trouble-free performance even under the most demanding conditions.

PC SERIES	S						0	BRece	eptacle End	Plug
			COR	D						s
MODEL	ACCESSORY	INLET OUTLET	AWG / NO COND.	CORD FT.	TYPE	VOLTS	AMPS	APRX. LBS.	EZ-COIL MODELS	INI
FOR INDOOR U	SE ONLY!		All models	rated at [.]	15 volt	s, 60 hz	single p	hase on	ly.	
PC13-3516-A†	Single Industrial Receptacle [†]	6	16/3	35	SJ0	115	13	34	-	
PC13-5016-A [†]	neceptacie		16/3	50	SJ0	115	13	36	EZ-PC13-5016-A	
PC24-0016-A [†]		$(\mathbf{\dot{\cdot}})$	16/3	100	SJ0	115	13	73	EZ-PC24-0016-A	
PC13-3512-A [†]	Single Industrial Receptaclet	ß	12/3	35	SJ0	115	20	37	-	
PC13-5012-A†	neceptacie		12/3	50	SJ0	115	20	40	EZ-PC13-5012-A	
PC24-0012-A [†]	(j)	\bigcirc	12/3	100	SJ0	115	20	81	EZ-PC24-0012-A	
PC13-3512-B [†]	Quad "4 Plug" Industrial Receptacle [†]		12/3	35	SJ0	115	20	38	-	
PC13-5012-B [†]			12/3	50	SJ0	115	20	41	EZ-PC13-5012-B	
PC24-0012-B [†]		\bigcirc	12/3	100	SJ0	115	20	84	EZ-PC24-0012-B	
PC13-3516-F [†]	Duplex G.F.C.I. Metal Industrial Receptacle [†]	6	16/3	35	SJ0	115	13	36	-	
PC13-5016-F [†]	industrial neceptacie.		16/3	50	SJ0	115	13	38	EZ-PC13-5016-F	
PC24-0016-F [†]		$ \odot$	16/3	100	SJ0	115	13	73	EZ-PC24-0016-F	
PC13-3512-F [†]		ß	12/3	35	SJ0	115	20	39	-	
PC13-5012-F [†]	4		12/3	50	SJ0	115	20	42	EZ-PC13-5012-F	
PC24-0012-F [†]	1	$ \bigcirc$	12/3	100	SJ0	115	20	83	EZ-PC24-0012-F	-
PC24-0016-X	With Cord, Less Accessory	(\mathbf{i})	16 / 3	100**	SJ0	115	13	71	EZ-PC24-0016-X	
PC13-5012-X**		(-`)	12/3	50**	SJ0	115	20	40	EZ-PC13-5012-X	
PC24-0012-X		69	12/3	100**	SJ0	115	20	81	EZ-PC24-0012-X	
PC13-3516-4	With Cord,		16/4	35	SJ0	115	10	34	-	
PC13-5016-4	Less Accessory		16/4	50	SJ0	115	10	36	-	
PC24-0016-4	1-		16/4	100	SJ0	115	10	74	-	
PC13-3512-4			12/4	35	SJ0	115	20	31	-	
PC13-5012-4	🖌		12/4	50	SJ0	115	20	40	EZ-PC13-5012-4	
PC24-0012-4			12/4	100	SJ0	115	20	85	-	
PC13L-5016**	Less Cord,		16/3	50*	SJ0	115	25	31	EZ-PC13L-5016	
PC24L-0016	Less Accessory		16/3	100	SJ0	115	25	62	EZ-PC24L-0016	
PC13L-5012**	1		12/3	50	SJ0	115	25	29	EZ-PC13L-5012	
PC24L-0012	1		12/3	100	SJ0	115	25	64	EZ-PC24L-0012	
PC13L-5016-4	Less Cord,		16/4	50	SJ0	115	25	31	-	
PC24L-0016-4	Less Accessory		16/4	100	SJ0	115	25	62	-	
PC13L-5012-4	1		12/4	50	SJ0	115	25	29	-	
PC24L-0012-4	1		12/4	100	SJ0	115	25	64	-	

REEL DIMENSIONS Technical Data Sheets Available On Website

SIZE INDEX	w	H	L	Х	Y	М	Ν
1	81⁄2"	147⁄8"	13½"	5"	6"	3"	5"
2	11"	185⁄8"	17"	6"	6"	4"	5"
3	10 ¹ /8"	21"	19 ¹ /2"	6"	6"	4"	5"
4	101⁄4"	251/2"	24"	6"	6"	4"	5"
	sions	Ba	ise	L Mountin	g Pattern -		



SEE PAGE 17 FOR ADDITIONAL ACCESSORIES

TOP REQUESTED UPGRADES & ACCESSORIES

WARNING: Cancer and reproductive Harm - See www.P65Warning.ca.gov for more information



ORDER EZ-COIL® MODELS

EZ-Coil[®] is a patented controlled retraction technology offered exclusively on Coxreels' Safety Series reels. It retracts up to 80% slower than conventional reels, resulting in workplace safety, protection from injury & costly property damage.



/////

UPGRADE'TO SOLID ROLLERS Heavy duty machined from solid plastic rollers.

SPRING DRIVEN DESIGN & STRUCTURE

106A-166A

00

SLIP RING

PC SERIES :: REEL SPECIFICATIONS

slip ring (35AMP on select models) Include 5' lead cable & grounding plug (except on less cord models)

facilitates workplace organization

on models with size index #3 & #4

for maximum stability

smooth rotation

spring motor

plated ratchet

desired length

EZ-COIL models

External heavy gauge CPC[™] powder coated steel components cover for simple slip ring routine maintenance Electrical current runs through a 25AMP / 600V rated

· Single pedestal cord reel with space saving design

· Guide arm adjusts to wall, floor & overhead positions Solid one piece, heavy gauge 1/4" steel base & support post

· 1" solid steel axle & lubricated precision bearings for

· Controlled retraction speed up to 80% slower on

· Enclosed factory tuned & matched cartridge-style

· Non-corrosive stainless steel spring, pawl & zinc

· Multi-position lock ratchet mechanism secures cord at

Coxreels' exclusive Super Hub™ dual axle support system

PC24-0012-B

PC SERIES

EZ-PC13-5016-A

(VL) Listed †

N' Listed #

C

EZ-COIL

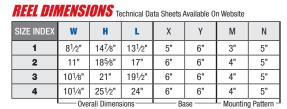
10 SERVICE TRUCKS www.coxreels.com • 1.800.COX.REEL

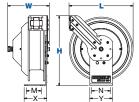


POWER LIGHT REELS PG SERIES

COXREELS® PC Series spring driven "Power Cord" reels are heavy duty, industrial grade power sources. They replace tangled extension cords and self-retract to increase safety, productivity and efficiency. Modeled after the P and SH Series, the PC Series are designed fo long-lasting, trouble-free performance even under the most demanding conditions.

PC SERIES	5						D _{Re}	ceptacle	e End Plug Er	nd
		INLET		CORD				APRX.	EZ-CÓIL	SIZE
	ACCESSORY	OUTLET	NO COND.	FT.	TYPE	VOLTS		LBS.	MODELS	INDEX
FOR INDOOR U PC13-3516-E [†]	Caged Drop Light with Tool Tap Plug	0	All models	rated a	SJTO	115, 60 h	z single 13	phase o 34	nıy. -	1
PC13-5016-E [†]			16 / 3	50	SJT0	115	13	36	EZ-PC13-5016-E	1
PC19-7516-E [†]			16 / 3	75	SJT0	115	13	60	-	2
PC24-0016-E [†]		(••	16 / 3	100	SJTO	115	13	73	EZ-PC24-0016-E	3
PC13-3516-H [†]	Industrial Duty LED Light [†]		16 / 3	35	SJTO	115	.17	35		1
PC13-5016-H [†]			16 / 3	50	SJTO	115	.17	37	EZ-PC13-5016-H	1
PC24-0016-H		(•	16 / 3	100	SJT0	115	.17	70	EZ-PC24-0016-H	3
PC13-3516-K	Super-Bright LED Light with Tool Tap on Handle	0	16 / 3	35	SJTO	115	.17	35	-	1
PC13-5016-K	200	(`)	16 / 3	50	SJTO	115	.17	37	EZ-PC13-5016-K	1
PC13-3516-M	Compact Super- Bright LED Light		16 / 3	35	SJT0	115	.17	35	•	1
PC13-5016-M			16 / 3	50	SJTO	115	.17	37	EZ-PC13-5016-M	1





TOP REQUESTED UPGRADES & ACCESSORIES



ORDER EZ-COIL® MODELS

EZ-Coil® is a patented controlled retraction technology offered exclusively on Coxreels' Safety Series reels. It retracts up to 80% slower than conventional reels, resulting in workplace safety, protection from injury & costly property damage.



UPGRADE'TO SOLID'ROLL'ERS

SEE PAGE 17 FOR ADDITIONAL ACCESSORIES

/////

11

Heavy duty machined from solid plastic rollers.

(I): Listed † PC SERIES :: REEL SPECIFICATIONS SLIP RING

PC24-0012-E

- External heavy gauge CPC[™] powder coated steel components cover for simple slip ring routine maintenance
- Electrical current runs through a 25AMP / 600V rated slip ring (35AMP on select models)
- Include 5' lead cable & grounding plug (except on less cord models)

DESIGN & STRUCTURE

- Single pedestal cord reel with space saving design facilitates workplace organization
- Guide arm adjusts to wall, floor & overhead positions
- Solid one piece, heavy gauge $1\!/\!4"$ steel base & support post for maximum stability
- Coxreels' exclusive Super Hub[™] dual axle support system on models with size index #3 & #4
- 1" solid steel axle & lubricated precision bearings for smooth rotation
- Controlled retraction speed up to 80% slower on
 EZ-CØIL models
- Enclosed factory tuned & matched cartridge-style spring motor
- Non-corrosive stainless steel spring, pawl & zinc plated ratchet
- Multi-position lock ratchet mechanism secures cord at desired length

WARNING: Cancer and reproductive Harm – See www.P65Warning.ca.gov for more information SPRING DRIVEN

TOGA. IGGA

EZ-PC13-5016-H





118-112 1.0. MPD & TDMP SERIES

COXREELS® MPD and TDMP Series "Dual Hydraulic" hose reels have similar features to their related series, but have been redesigned to handle dual hydraulic applications. Spring driven retraction at 3,000 PSI to 50 feet.

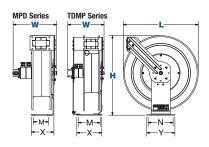
DUAL HYDRAULIC HOSE REELS

SPRING DRIVEN DUAL HYDRAULIC SERIES

		HOSE				LESS HO	SE	SIZE			
MODEL	I.D.	0.D.	FT.	PSI	APRX. LBS.	MODEL	APRX. LBS.	INDEX			
MPD SERIES		dium pressure reels are furnished standard with dual-hydraulic hose banded together every 2-3 feet wer strip-type clamps. Maximum temperature 250° F.									
-	-	-	-	-	-	MPDL-N-150	62	1			
MPD-N-330	3⁄8"	¹¹ ⁄16"	30	3,000	78	MPDL-N-330	62	1			
MPD-N-430	1/2"	13⁄16"	30	2,500	79	MPDL-N-430	62	1			
TDMP SERIES				tandard with d nperature 250		nose banded together e	every 2-3 fe	et with			
TDMP-N-350	3⁄8"	¹¹ ⁄16"	50	3,000	104	TDMPL-N-350	79	2			
TDMP-N-450	1/2"	¹³ ⁄16"	50	2,500	106	TDMPL-N-450	79	2			

REEL DIMENSIONS Technical Data Sheets Available On Website

SIZE INDEX	W	н	L	Х	Y	М	Ν
1	11 ¹ ⁄2"	21 ¹ ⁄8"	19 ¹ ⁄2"	6"	6"	4"	5"
2	115⁄8"	251⁄2"	24"	8"	9"	7"	8"
i	(verall Dimensions		Ba	ise	Mountin	a Pattern



MPD & TDMP SERIES :: REEL SPECIFICATIONS MPD SERIES

TDMP Series

- · External fluid path with dual port melanized 90° full-flow NPT swivel inlet
- Swivel Seals: TEFLON
- · Sturdy single pedestal design with Coxreels' exclusive Super Hub[™] dual axle support system
- · One-sided supply/return hookup
- · Enclosed factory tuned & matched cartridge-style spring motor
- Non corrosive stainless steel spring, pawl & zinc plated ratchet
- · Multi-position lock ratchet mechanism secures cable at desired length

TDMP SERIES

- · External fluid path with dual port melanized 90° full-flow NPT swivel inlet
- Swivel Seals: TEFLON
- Sturdy dual pedestal design with Coxreels' exclusive Super Hub[™] triple axle support system
- · One-sided supply/return hookup
- · Enclosed factory tuned & matched cartridge-style spring motor
- · Non corrosive stainless steel spring, pawl & zinc plated ratchet
- · Multi-position lock ratchet mechanism secures cable at desired length



WARNING: Cancer and reproductive Harm - See www.P65Warning.ca.gov for more information

TOP REQUESTED UPGRADES & ACCESSORIES



UPGRADE'TO SOLID'ROLLERS

Heavy duty machined from solid plastic rollers.



SPRING DRIVEN

MPD Se

SEE PAGE 17 FOR ADDITIONAL ACCESSORIES

STATIC DISCHARGE CABLE REELS SD & SDH SERIES

COXREELS® SD and SDH Series "Static Discharge" cable reels are built heavy duty and designed for long lasting performance. They are specifically designed to be used in combustible environments where the static buildup could ignite a spark and subsequent explosion. Static discharge or grounding reels are commonly paired with fuel hose reels.

SD SERIES

		CABLE			LESS CA	BLE	SIZE
MODEL	FT.	0.D.	APRX. LBS.	EZ-COIL MODELS	MODEL	APRX. LBS.	INDEX
GALVANIZED	CABLE						
SD-50	50	⁵ ⁄32"	20	EZ-SD-50	SDL-50	18	1
SD-75	75	5⁄32"	31	EZ-SD-75	-	-	2
SD-100	100	5⁄32"	32	EZ-SD-100	SDL-100	28	2
STAINLESS S	TEEL CABI	E					
SD-50-1	50	5⁄32"	20	EZ-SD-50-1	SDL-50	18	1
SD-75-1	75	5⁄32"	31	EZ-SD-75-1	-	-	2
SD-100-1	100	5⁄32"	32	EZ-SD-100-1	SDL-100	28	2

SDH SFRIFS

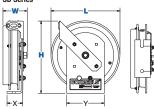
To order EZ-Coil® equipped models less hose, please add prefix "EZ-"

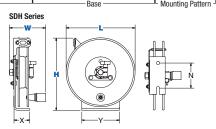
	Cl	BLE		LESS CA	BLE	SIZE
MODEL	FT.	0.D.	APRX. LBS.	MODEL	APRX. LBS.	INDEX
GALVANIZED	CABLE					
SDH-100	100	5/32"	24	-	-	3
SDH-200	200	5/32"	28	SDHL-200	20	3
STAINLESS S	TEEL CABLE					
SDH-100-1	100	5/32"	24	-	-	3
SDH-200-1	200	5/32"	28	SDHL-200	20	3

REEL DIMENSIONS Technical Data Sheets Available On Website

	SIZE INDEX	W	Н	L	Х	Y	N
	1	37⁄8"	111⁄2"	11"	21/2"	6"	4"
Γ	2	4"	15"	141/2"	21/2"	6"	4"
	3	5 ³ ⁄4"	11 ¹ /2"	11"	21/2"	6"	4"
_	1		· Overall Dimensions ·		Ba	se	Mounting Pattern

SD Series





TOP REQUESTED UPGRADES & ACCESSORIES



ORDER EZ-COIL[®] MODELS ON SD SERIES III/

EZ-Coil® is a patented controlled retraction technology offered exclusively on Coxreels' Safety Series reels. It retracts up to 80% slower than conventional reels, resulting in workplace safety, protection from injury & costly property damage.

ORDER 100 AMP CLAMP

Heavy duty copper clamp designed for heavy grounding requirements. It has a jaw opening of 1.06" and a steel spring.



ORDER DOUBLE GLAMP

Heavy duty clamps made from zinc plated steel. Both clamps are rated for 50 amp. Each has a jaw opening of 1.06" and a steel spring.

SD & SDH SERIES :: REEL SPECIFICATIONS

STATIC DISCHARGE

F7-SD Series

- Available with 7 strand x 7 wire galvanized steel or stainless steel 3/32" cable
- High visibility orange vinyl cable cover (0.D.= 5/32" with cable cover)
- Includes cable, ball stop & 50 Amp grounding clamp (100 Amp copper grounding clamp available, consult factory)

SDH Series

DESIGN & STRUCTURE

- · Compact static discharge cable reel available in spring rewind or direct hand crank retraction
- · Guide arm adjusts to wall, floor, vehicle & overhead positions
- · Solid one piece, heavy gauge 1/4" steel base for maximum stability
- 1" solid steel axle & lubricated precision bearings for smooth rotation
- · Bottom of base is un-powder coated to ground reel
- · Controlled retraction speed up to 80% slower on EZ-COIL models
- (On SD Series only) Enclosed factory tuned & matched cartridge-style spring motor. Non corrosive stainless steel spring, pawl & zinc plated ratchet
- (On SD Series only) Multi-position non-sparking lock ratchet mechanism secures cable at desired length. Simple design with direct hand crank action.
 - WARNING: Cancer and reproductive Harm See www.P65Warning.ca.gov for more information

EZ-COIL®









FUEL SERIES



FUEL SERIES :: REEL SPECIFICATIONS

SWIVEL

 Machined from solid brass 90° full-flow NPT swivel inlet for fuel dispensing applications. Electroless nickel plated steel swivel on 1" models · Swivel seals: Nitrile

HOSE

SPRING DRIVEN

6 -COIL

Ď

- Fuel dispensing hose designed to convey non-aromatic fuels including diesel, kerosene, fuel oil & heating oil. Temperature Range: -20°F to +190°F
- (On -GS Models only) Fuel dispensing hose designed to convey aromatic fuels.

DESIGN & STRUCTURE

- · Guide arm adjusts to wall, floor, vehicle & overhead positions
- · Solid one piece, heavy gauge 1/4" steel base & support post for maximum stability
- · 1" solid steel axle & lubricated precision bearings for smooth rotation
- (On SH Series only) Sturdy single pedestal reel features Coxreels' exclusive Super Hub™ dual axle support system
- (On T Series only) Sturdy dual pedestal reel features Coxreels' exclusive Super Hub™ triple axle support system
- · (On XTM Series only) Fully welded box frame construction, with redundant flanges. Wider frames feature Coxreels' exclusive Super Hub™ triple axle support system
- · (On SP Series only) Reel features a sturdy box-style
- · Controlled retraction speed up to 80% slower on EZ-COIL models
- · Enclosed factory tuned & matched cartridge-style spring motor
- · Non-corrosive stainless steel spring, pawl & zinc plated ratchet · Multi-position lock ratchet mechanism secures hose at desired length frame design



WARNING: Cancer and reproductive Harm - See www.P65Warning.ca.gov for more information

TOP REQUESTED UPGRADES & ACCESSORIES



ORDER EZ-COIL® MODELS

EZ-Coil® is a patented controlled retraction technology offered exclusively on Coxreels' Safety Series reels. It retracts up to 80% slower than conventional reels, resulting in workplace safety, protection from injury & costly property damage

SPRING DRIVEN FUEL HOSE REELS

COXREELS® Fuel Dispensing Reels are designed to handle various non-aromatic fuel applications including diesel, kerosene, fuel oil and heating oil. Coxreels®

professional fuel dispensing reels are available in heavy-duty single pedestal (SH Series), supreme-duty dual pedestal (T Series) or box-style frame (SP Series) configurations. These fuel reels are an essential component found in utility, ground support, and bulk liquid handling transport services mounted on fuel storage & dispensing systems, fuel/lube trucks, aircraft refuelers, and tank trucks. The convenient uncoiling systems with the added hose control allow the operator to efficiently handle fuel transfers.

FUEL HOSE SERIES

uel SH Series

Models are equipped with fuel hose. Note: Do not exceed listed hose O.D. to obtain maximum length HOSE **LESS HOSE** SIZE APRX. APRX. EZ-CÓIL MODEL I.D. 0.D. FT. PSI MODEL 1 BS 1 BS **FUEL HOSE SH SERIES** EZ-SHF-525 *SHFL-N-525 SHF-N-525 3⁄4" 25 45 13⁄16" 300 52 1 FUEL HOSE T SERIES TSHF-N-535 3⁄4' 13⁄16' 35 300 EZ-TSHF-535 TSHFL-N-535 2 77 67 TSHF-N-550 3⁄4" 13⁄16" 50 300 83 EZ-TSHF-550 *TSHFL-N-550 70 2 TSHF-N-575 3/4" 13/16 75 300 93 TSHL-N-575-BXN 73 3 TSHF-N-635 1" 11/2" 35 300 92 TSHL-N-635-BXN 71 4 TSHF-N-650 1" 1¹/2" 50 300 98 TSHL-N-650-BXN 77 3 FUEL HOSE XTM SERIES XTMF-LP-550 3/4" 11/16" 50 300 94 5 XTMF-LP-550-GS 3/4" 11/16 50 300 94 5 ---XTMF-LP-575 3/4" 1¹/16" 75 300 101 -_ 5 XTMF-LP-650 1" 11/2" 50 300 114 6 ---XTMF-LP-650-GS 1" 11/2" 50 300 114 6 ---FUEL HOSE SP SERIES SLPF-550 3⁄4" 1¹/16" 50 300 99 SLPL-550 86 7 SLPF-575 3⁄4" 1¹/16" 75 300 136 SLPL-575 117 8 3/4" 1¹/16" 100 300 151 126 8 **SLPF-5100** SLPL-5100 1" 9 SLPF-625 11/2 25 300 106 SLPL-625 90 **SLPF-650** 1" 11/2" 50 300 139 SLPL-650 109 10 SLPF-675 1" 1¹/2" 75 300 193 SLPL-675 148 11 * EZ-Coil® option only available on these less hose models. Please add prefix "EZ-"

REEL DIMENSIONS Technical Data Sheets Available On Website

		Technical Data Si	ICCIS Available Of	I WODSILG			
SIZE INDEX	W	н	L	Х	Y	М	N
1	9 ³ /8"	21¼"	19½"	6"	6"	4"	5"
2	97⁄8"	251/2"	24"	8"	9"	7"	8"
3	12"	251/2"	24"	8"	9"	7"	8"
4	10"	251/2"	24"	8"	9"	7"	8"
5	10 ¹ /8"	261⁄8"	24 ¹ /16"	10"	15"	8 ²⁹ /32"	10"
6	12 ³ ⁄4"	261⁄8"	24 ¹ /16"	12 ³ ⁄4"	15"	11 ¹¹ /16"	10"
SIZE INDEX	W	Н	L	Х	Y	Ø	Dw
7	195⁄8"	201/2"	227/8"	153⁄8"	211⁄2"	101⁄2"	71/2"
8	195⁄8"	241/2"	263⁄8"	153⁄8"	25"	101⁄2"	71/2"
9	21"	201/2"	22 ⁷ ⁄8"	15 ³ ⁄8"	21 ¹ /2"	10 ¹ /2"	71/2"
10	21"	241/2"	26 ³ ⁄8"	15 ³ ⁄8"	25"	10 ¹ /2"	71/2"
11	21"	281/2"	303⁄8"	153⁄8"	29"	101⁄2"	71/2"
		Overall Dimension	s	Barren Ba	ise	Mountin	g Pattern

SEE PAGE 17 FOR ADDITIONAL ACCESSORIES

UPGRADE TO SOLID ROLLERS

Heavy duty machined from solid plastic rollers. Only for T Series 1/2" models and SH Series.

14 SERVICE TRUCKS www.coxreels.com • 1.800.COX.REEL



LARGE CAPACITY/VOLUME HOSE REELS



COXREELS® 1185 Series hand crank and motor driven hose reels are designed to handle long lengths of large diameter hose for increased volume delivery. Coxreels' exclusive low profile outlet riser and open drum design provide a noncrimping, flat smooth hose wrap. The sturdy all welded "A" frame base provides exceptional strength to handle the extra weight without sacrificing performance, even in demanding mobile applications.

<i>1185 SERIES</i>	- ALL F	REELS SUF	PPLIED LE	SS HOSE						
			LES	S HOS	:					
MODEL	STA	NDARD	CAP		TIONAL C ducer requi		INLET SWIVEL & OUTLET	PSI	APRX.	SIZE INDEX
mobel	I.D.	0.D.	FT.	I.D.	0.D.	FT.	RISER	101	LBS.	
1185 SERIES - IN-LIN	E SWI	VEL								
1185-1124	1 ¹ /2"	2 ¹ /16"	50	1 ¹ /4"	1 ¹³ ⁄16"	75	1 ¹ /2" F NPT	1,500	76	1
1185-1524	1 ¹ /2"	2 ¹ /16"	75	1 ¹ /4"	1 ¹³ ⁄16"	100	1 ¹ /2" F NPT	1,500	81	2
1185-2024	1 ¹ /2"	2 ¹ /16"	100	1 ¹ /4"	1 ¹³ ⁄16"	125	1 ¹ /2" F NPT	1,500	94	3
1185-2528	1 ¹ /2"	2 ¹ /16"	150	1 ¹ /4"	1 ¹³ ⁄16"	220	1 ¹ /2" F NPT	1,500	122	4
1185 SERIES - 90° SI	NIVEL									
1185-1124-BUXX	11⁄2"	2 ¹ /16"	50	11⁄4"	1 ¹³ ⁄16"	75	11/2" F NPT	3,000	76	1
1185-1524-BUXX	11⁄2"	2 ¹ /16"	75	11⁄4"	1 ¹³ ⁄16"	100	11/2" F NPT	3,000	81	2
1185-2024-BUXX	11⁄2"	2 ¹ /16"	100	11⁄4"	1 ¹³ ⁄16"	125	11/2" F NPT	3,000	94	3
1185-2528-BUXX	11⁄2"	2 ¹ /16"	150	11⁄4"	1 ¹³ ⁄16"	220	11⁄2" F NPT	3,000	122	4

REEL DIMENSIONS Technical Data Sheets Available On Website

	W									
SIZE INDEX	CRANK	ELEC.	AIR / Hyd.	-BUXX EQUIPPED	H	L	Х	Y	Ø	Dw
1	25"	261/8"	233⁄8"	267/8"	26"	24"	17"	221/4"	101/2"	111⁄2"
2	29"	301/8"	273⁄8"	307⁄8"	26"	24"	21"	221/4"	101⁄2"	15½"
3	331/2"	345⁄8"	317⁄8"	353⁄8"	26"	24"	251/2"	221/4"	101⁄2"	20"
4	381/2"	395⁄8"	367⁄8"	403⁄8"	30"	28"	301/2"	241/2"	101⁄2"	25"
	<u> </u>		—Overall Di	imensions			Ba	se ———	Dr	um —



MOTORIZE THE REWIND OF YOUR REEL

Featuring a lubricated chain and a zinc plated steel sprocket, the 1185 Series drive system provides a smooth, continuous rewind on motorized reels. Choose from several motor options shown in the table below.

SEE PAGE 22 FOR ADDITIONAL MOTOR ACCESSORIES

SUFFIX	TYPE	DESCRIPTION	ADD ON LBS
A	AIR - 4 VANE	ALUMINUM BODY AIR MOTOR	8
AB	AIR - 6 VANE	CAST IRON AIR MOTOR	8
C	FRONT HAND CRANK	BEVEL GEARED CRANK	3
E	12 V DC, ¹ /3 HP	REVERSIBLE	13
ED	12 V DC, 1/2 HP EXP.	EXPLOSION PROOF, REVERSIBLE	26
EF	24 V DC, ¹ /3 HP	REVERSIBLE	13
EB	24 V DC, 1/2 HP EXP.	EXPLOSION PROOF, REVERSIBLE	26
EA	115 V AC, 1/2 HP EXP.	EXPLOSION PROOF REVERSIBLE AC RECTIFIED	26
EJ	230 V AC, 1/2 HP EXP.	EXPLOSION PROOF REVERSIBLE AC RECTIFIED	26
Н	HYDRAULIC	END PORTED 9/16-18 UNF	6

TOP REQUESTED UPGRADES & ACCESSORIES

ADD 4-WAY ROLLERS

4-way enclosed pinch-proof stainless steel rollers are 1 in diameter supported by powder coated steel brackets. Weight: Add 10 lbs. to reel weight.



IPGRADE TO STAINLESS STEEL

STAINLESS STEEL CAPTIVE BEARING SWIVEL / STAINLESS STEEL IN-LINE SWIVEL: the stainless steel swivel is machined from solid 304 stainless steel for increased corrosion resistance

STAINLESS STEEL FLUID PATH: This options uses the same swivel as described in the stainless steel swivel upgrade options and couples it to a upgraded 304 stainless steel plumbing axle to improve the corrosion resistance of the entire fluid path.



1185 In-Line Swivel Series 1185 90° Swivel Series COXREELS

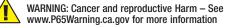
1185 SERIES :: REEL SPECIFICATIONS

SWIVEL

- External fluid path with in-line electroless nickel plated steel full-flow NPT swivel inlet
- Swivel Seals: NITRILE
- (Optional high pressure models with suffix -BUXX) External fluid path with electroless nickel plated steel 90° full-flow NPT swivel inlet. Swivel Seals: AFLAS. 3,000 PSI.

DESIGN & STRUCTURE

- · All welded steel "A" frame construction for superior reel structure
- · Exclusive low profile outlet riser & open drum slot design for flat smooth hose wrap
- · Robust lubricated horizontal surface mount bearings for easy rotation
- · (On hand crank models) Long-handled locking pin to secure reel from rotation during transport or storage
- Reliable chain & sprocket drive on motor driven models
- · Solid steel direct hand crank with smooth round handle
- · See Motor Options Chart



SEE PAGE 17 FOR ADDITIONAL ACCESSORIES

ADD 3-WAY ROLLERS

3-way open spool roller assembly with 1.5 chrome-plated machined steel spools & 1.5 stainless steel tubing bottom roller & powder coated steel brackets. Weight: Add 14 lbs. to reel weight.

ADD PINLOCK TO MOTORIZED MODELS

The spring-loaded lock pin assembly is designed to lock & secure the reel, even in mobile conditions over rough terrain.



1600 SERIES

and usability.

MODEL

1680-1120

1680-0824

1680-1520

1680-1124

1680-2220

1680-1324

1680-1524

1680-1128

1680-2024

1680-1328

1680-2224

1680-1528

1680-2028

1680-2824

1680-3324

1680-2428

1680-3328

ΔB

С

E

ED

EF

EB

F۵

EJ

н

1680 Models

HAND CRANK & MOTORIZED HYBRID FRAME HOSE REELS

COXREELS® 1600 Series features the most versatile symmetric reel design in the market today. This feature -rich reel series is the most versatile in the marketplace and features nearly endless component configurations on a robust platform for any conceivable application. Targeted for the tough demands of customers requiring various dimensional choices, the series offers flexible size envelopes for any given hose capacity. The 1600 series hybrid frame offers unique accessories and upgrades which allow for application tailoring resulting in enhanced performance

LESS HOSE

CRANK

247/8

213/8

287/8

213/8

353/8'

267/8

287/8

247/8

333/8"

267/8

353/8'

287/8'

333/8

413/8

463/8

373/8"

463/8"

DIMENSIONS

AIR/

HYD.

237/8

203/8

277/8"

203/8"

343/8"

257/10"

277/10"

237/10"

323/8"

257/10

343/8'

277/10"

323/8

403/8'

453/8"

363/8"

453/8"

213/4"

251/4

213/4

291/4"

213/4"

251/4

251/4"

291/4"

251/4

291/4'

251/4'

291/4

291/4'

251/4'

251/4

291/4"

291/4"

Х

181/2"

15'

221/2

15"

29'

201/2

221/2

181/2

27"

201/2

29'

221/2

35'

27"

40"

31"

40"

٧

201/4'

231/4

201/4

261/4"

201/4"

231/4"

231/4'

261/4"

231/4"

261/4

231/4'

261/4

231/4'

261/4"

231/4"

261/4"

261/4"

W

ELEC.

251/8"

215/8

291/8"

215/8"

355/8"

271/8"

291/8

251/8

335⁄8"

271/8

355/8'

291/8'

335/8

415⁄8"

465/8"

375/8"

465/8"

- ALL REELS SUPPLIED LESS HOSE

L

DISC

SIZE

20"

24'

20"

24"

20"

24"

24"

28"

24"

28"

24"

28'

28'

24"

24"

28"

28"

DW

DRUM

WIDTH

11.5'

8 5'

15.5'

11.5"

20"

13.5'

15.5

11.5

20"

13.5'

22'

15 5

20'

28

33"

24"

33"

Optional

Hose

Cap.

11/4" I.C

40'

55

85

100

130

145'

175

200

350'

Hose

Cap

1¹/2'

I.D.

35

50

70'

85

100

125

150

200

275'

A

AI FRON

12

12 V I

////



1680 MODEL .: REEL SPECIFICATIONS

SWIVEI

11/21.0.

- External fluid path with in-line nickel plated steel full-flow NPT swivel inlet
- Swivel Seals: NITRILE

DESIGN & STRUCTURE

- · All welded hybrid frame with added bolts
- Exclusive low profile outlet riser & open drum slot design for flat smooth hose wrap
- Permanently lubricated self-aligning pillow block bearing for trouble-free & smooth rotation & robust lubricated horizontal surface mount bearing for easy rotation
- Adjustable tension brake to prevent "free-wheeling" during operation
- · Long-handled locking pin to secure reel from rotation during transport or storage
- · Reliable chain & sprocket drive on motor driven models
- · Solid steel direct hand crank with smooth round handle
- · All metal bevel crank and gear construction
- · See Motor Options Chart

WARNING: Cancer and reproductive Harm - See www.P65Warning.ca.gov for more information

<u>TOP REQUESTED UPGRADES & ACCESSORIES</u>

ADD ROLLERS

4-WAY ROLLERS: 4-way enclosed pinch-proof stainless steel rollers are 1 in diameter supported by powder coated steel brackets.

3-WAY ROLLERS: 3-way open spool roller assembly with 1.5 chrome-plated machined steel spools & 1.5 stainless steel tubing bottom roller & powder coated steel brackets

UPGRADE TO STAINLESS STEEL

STAINLESS STEEL CAPTIVE BEARING SWIVEL: Featuring heavy duty ball bearings for smooth rotation and increased side load capabilities. The stainless steel swivel is machined from solid 304 stainless steel for increased

STAINLESS STEEL FLUID PATH: This options uses the same swivel as described in the stainless steel swivel upgrade and couples it to a upgraded 304 stainless steel plumbing axle to improve the corrosion resistance of the entire fluid path.

24 24 V I 115 V 230 V

MOTORIZE THE REWIND OF YOUR REEL TIM

Featuring a lubricated chain and a zinc plated steel sprocket, the 1600 Series drive system provides a smooth, continuous rewind on motorized reels. Choose from several motor options shown in the table below.

SEE PAGE 22 FOR ADDITIONAL MOTOR ACCESSORIES

SEE PAGE 17 FOR ADDITIONAL ACCESSORIES

APRX

LBS

60

67

68

73

82

77

81

88

91

92

95

96

106

107

117

114

132

TYPE	DESCRIPTION	ADD ON LBS
IR - 4 vane	ALUMINUM BODY AIR MOTOR	8
IR - 6 VANE	CAST IRON AIR MOTOR	8
t hand crank	BEVEL GEARED CRANK	3
V DC, 1/3 HP	REVERSIBLE	13
DC, ¹ / ₂ HP EXP.	EXPLOSION PROOF, REVERSIBLE	26
V DC, 1⁄3 HP	REVERSIBLE	13
DC, 1/2 HP EXP.	EXPLOSION PROOF, REVERSIBLE	26
/ AC, ¹ /2 HP EXP.	EXPLOSION PROOF REVERSIBLE AC RECTIFIED	26
/ AC, ¹ /2 HP EXP.	EXPLOSION PROOF REVERSIBLE AC RECTIFIED	26
HYDRAULIC	END PORTED 9/16-18 UNF	6

ADD UNIVERSAL ROLLERS /////

4-WAY ROLLERS: 4-way enclosed pinch-proof stainless steel rollers are 1" in diameter

3-WAY ROLLERS: 3-way open spool roller assembly with 1.5" chrome-plated machined steel spools and 1.5" stainless steel bottom roller

Rollers mounted on universal bracket with 4 various positions 0°. 30°, 60°, 90°. Made from steel, powder coat black.

IDUER GEARS AVAILABLE

Reduce drum speed & increase torque. Available in three sizes : 1:2 ratio, 1:3 ratio, and 1:4 ratio, they are factory installed on the motor kits.





16

<u>MOTORIZED</u>



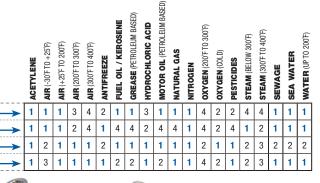
ACCESSORIES

SWIVELS & O-RING COMPATIBILITY CHART -

		Brass	Zinc Plated Steel	Electroless Nickel Plated Steel	Stainless Steel	In-Line Nickel Plated Steel or Stainless Steel	Melonized Steel
	1⁄4"	•	•				•
	3⁄8"	•	•		•		
Available Swivel I.D.	1/2"	•	•		•		
SWIVEI I.D. Female NPT fittings	3⁄4"	•			•		
(*BSPT fittings available)	1"			•	•		
	1 1/2"			•	•	•	
	2"			•	•	•	
Available	Buna	•	•	•	•	•	
Swivel Seals	EPDM	•	•	•	•	•	
(Refer to O-Ring Compatibility Chart for	Viton®	•	•	•	•	•	•
Compatibility Chart for desired application)	AFLAS			•	•		

O-RING COMPABILITY CHART

Intended as a general guideline only. Users must test under their own operating guidelines to determine suitability. Please consult factory if your application is not listed. **1** = Recommended | 2 = Fair | 3 = Poor | 4 = Unsatisfactory





Brass Swivels CNC machined from solid brass swivels are built for general multi-purpose applications. Configured in a 90 degree fluid path with full flow designed. Working pressure up to 3,000 PSI & -40°F to 400°F*.



Zinc Plated Steel Swivels Machined from strong low carbon steel & configured in a 90 degree fluid path with full flow designed. Zinc plated steel swivels are recommended for non-corrosive applications. Working pressure up to 5,000 PSI & -40°F to 400°F⁺.



Electroless Nickel Plated Steel Swivels Machined from strong low carbon

steel & configured in a 90 degree fluid path with full flow designed. Nickel plated steel swivels are recommended for mildly corrosive applications. Working pressure up to 4,000 PSI & -40°F to 400°F*.



Stainless Steel Swivels

Machined from high quality, pure 316 stainless steel & configured in a 90 degree fluid path with full flow design. Stainless steel swivels offer superior corrosion protection. Working pressure up to 5,000 PSI & -40°F to 400°F*.



In-line Swivels

Nickel plated steel or stainless steel

swivel configured in an in-line fluid path with full flow design. Working pressure up to 1,500 PSI for 11/2" I.D. & 1,000 PSI for 2" I.D. -40°F to 400°F*.



Melonized Steel Swivels Configured in a 90 degree fluid path

configured in a 90 degree huid pair with 1/4" ports, melonized steel swivels are used for hydraulic applications. Working pressure up to 10,000 PSI & -5°F to 400°F*.

17

*Temperature rating depends on the seal type selected

		,	_				· F .						ang aopoi			ype selecte
MOUNTING 8	ł			R	EEL S	EL SERIES			HOSE STOPS	HOSE STOPS	HOSE GUARD	HOSE		0000		
	ROLLER BRACKETS		AH & Hb			& GUARDS	PART NO.	PART NO.	I.D.	0.D.	.D. CORD		OVERALL			
				₽			& SI	J		131	237-1	1⁄4"	1/2"	12/3	3 SJO	2 ¹ /2"
		PART NO.	۵.	ST,	⊢	ЪС	P-W	P-WC		131-1	237-1	-	-	16/3	3 SJO	21/2"
ed									9	131-3	237-1	3⁄8"	21/32"	10/	3 SO	21/2"
	Swing Bracket	15720	٠	•		•	•	•		131-4	398-1	1/2"	3⁄4"		-	2 ¹ /2"
	For vertical surface mounting, allows reel to swing 180°. Powder coated crinkle black						_			254	-	1/2"	3⁄4"		-	31/2"
	1/4" steel. Weight: 5 lbs.	15725			•					430	398-1	3⁄4"	1"		-	31/2"
-							_			20214	-	1"	1 ^{9/} 16"		-	5"
	Swivel Bracket For horizontal surface mounting, ball bearing rotation, allows reel to swivel 345°. Powder coated crinkle black heavy gauge steel. Weight: 6 lbs. NOT FOR USE IN CELING APPLICATIONS.	15721	•	•	•	•	•	•	PVC INLET HOSI ASSEMBLIES	PART NO 5150-1.		TINGS		.D.	LENGTH	I PSI 300
					-					5153-1.		x Female		/4	18"	300
EZ-Up Bracket Reel easily slides in & out for easy over-	Reel easily slides in & out for easy over-	15723								5154-1.	- /	x Female		/2"	18"	300
	head mounting. Use as an alternative to the #MR-1. Must be ordered with #15724		٠	•	•	•	•	•		5155-1.		e x Male N		/4"	18"	300
	for "I" or "H" beam installations. Weight: 6.5 lbs.									5224-1.	5 ³ /8" Mal	e x Male N	PT 3	/8"	18"	3,000
										5256-1.	5 ¹ /2" Mal	e x Male N	PT 1	/2"	18"	2,500
	EZ-Up "I" or "H" Beam Adapter Must be ordered with #15723. Powder									5290-1.	5 ³ ⁄4" Mal	e x Male N	PT 3	/4"	18"	1,500
	coated crinkle black, all steel construction.	15724	•	•	•	•	•	•		5304-1.	5 ¹ /4" Mal	e x Male N	PT 1	/4"	18"	5,000
-	Weight: 5 lbs.									5336-1.	5 ³ /8" Mal	e x Male N	PT 3	/8"	18"	4,000
	Mounting Bracket For overhead mounting, fits 3" to 8 ½" flange on "1" or "H" beam. Powder coated	MR-1	•	•		•	•	•	BEND RESTRICTORS	ADD SUFFIX	I.D.	C	DESCRIPT	ION		PSI
crinkle black 3/16" bent steel. Weight: 13 lbs.	MRT-1			•					-BXB	1/4"	Black	PVC Bend	Restric	ctor	300	
10 100.										-BXB	3⁄8"	Black	PVC Bend	Restric	ctor	300
۵	4-Way Roller Bracket	4RB								-BXB	1/2"	Black	PVC Bend	Restric	ctor	300
	Heavy gauge steel, powder coated Coxreels blue (4RB)	1/4"-3/4"					•		Designed to limit the degree of preventing the hose-end from k	of bending withou	It compromising	the integri	ty of the	hose a	assembly	while also
	Available in stainless steel (4RB-SS). Weight: 1 lbs.	4RB-SS ¹ /4"-3/4"	•	•	•	•	•	•		WARNIN	G: Cancer an 5Warning.ca	d repro				e

MADE IN THE USA SINCE 1923

ACCESSORIES

	R BRACKETS	PART NO.	1125	1185	1600	MODEL UPGRADES & ADDIT	IUND	P/	ART N	10.	1125	1185
	Top Rewind	15353* 15369* 24" disc size 15369-1*		•		Spring Loaded Lock The spring-loaded lock pin to lock & secure the reel, e conditions over rough terra	assembly is designed even in mobile	2	2084	3	•	•
	4-way enclosed pinch-proof stainless steel rollers are 1" in diameter supported by powder coated stee brackets. Specify drum width. Weight: 10 lbs.	28" disc size 16901 20" disc size 16902 24" disc size 16903			•	3-Way Pin Lock Kit 3 Positions - Pin locks reel v steel spin. Disengages for fr to activate switch for electric	vith heavy duty 3/4" solid ee unwind. Can be used	1	1670	2		
Ń	Top Rewind CEILING MOUNT APPLICATIONS 4-way enclosed pinch-proof stainless steel rollers are 1" in diameter supported by powder coated stee brackets. Specify ceiling mount & specify drum	28" disc size	•			Universal Bracket Ki 4 various positions 0°, 30°, bevel crank on either side c removable center guard ca access. Made from powder	, 60°, 90° for mounting of the reel. Includes p for easy bearing	1	1640	0		
	width. Weight: 10 lbs. Bottom Rewind	15354*	•	-					7406	6	•	
	4-way enclosed pinch-proof stainless steel rollers are 1" in diameter supported by powder coated stee	15270-1*		•					3176			•
	brackets. Specify drum width. Weight: 10 lbs.	PART OF FRAME			•	Gear Guards			3176			•
	Top Rewind Extension 4-way enclosed pinch-proof stainless steel rollers are 1" in diameter supported by powder coated stee	15353-P*	•			Guards beveled gears or ch & foreign matter, while also operator from injury.	iain & sprocket from dirt v protecting	16	601- " disc 602-	122 size		
	brackets. Specify drum width. Weight: 10 lbs. 4-Way Roller	CONSULT		•	•			24 16	" disc 602-	size		
	4-way enclosed pinch-proof stainless steel rollers are 1" in diameter.	FACTORY	-			Lower Chain Guards			1662 disc			
	Universal Roller 4-Way 4-way enclosed pinch-proof stainless steel rollers	16930 20" disc size			•	Guard access to chain from bracket to cover access to	n side of reel. Includes		1662 " disc :			
	are 1" in diameter. Mounted on universal bracket with $120^{\circ} \stackrel{90^{\circ}}{\longrightarrow} 60^{\circ}$	16931		-		from gap between disk & fr	rame.		1662 disc			
	4 various positions 0°, 30°, 60°, 90°. Made	24" disc size			•			1	7250)-2	H	┢
	from steel, powder $(-)^{\circ}$	16932				Idler Gear Reduce drum speed & incre	duce drum speed & increase torque. Available three sizes, they are factory installed on the		1:2 rat 7250)-3	┝┤	┢
1 drum width dimension	as the suffix to the part number	28" disc size				in three sizes, they are fact motor kits.			1:3 rat 7250 1:4 rat)-4	$\left \right $	┢
	00 reel drum width is 12". Order part number: BRACKET ASSEMBLIES	15353- 12 Part No.	1125	1185	1600	3 Way Brake A 3-position brake with loc spinning positions. Easily cl for gloved-hand operation.	lears brackets & guards		1670	,		
II	Top Rewind 3-way open spool roller assembly with 1.5"	15359*	•			not protrude past front of re	of reel.					
	chrome-plated machined steel spools & 1.5" stainless steel tubing bottom roller & powder	15360* 24" disc size		•		Heavy Duty Band Bra Steel band lined with brake	ke friction material.		8340		•	
2	coated steel brackets. Specify drum width. Weight: 14 lbs.	15361* 28" disc size		•		Tension is adjusted with a whand (no tools required).	wing nut or a knob by		8302 3302		⊢	•
5	Bottom Rewind	15362*	•			- Increased braking power - Increased brake life.			0° Swi		$\left - \right $	
	3-way open spool roller assembly with 1.5" chrome-plated machined steel spools & 1.5" stainless steel tubing bottom roller and powder	15363* 24" disc size		•		- Easier & more precise bra Crank Handle Holste			1670	5	⊢	-
	coated steel brackets. Specify drum width. Weight: 14 lbs.	15364* 28" disc size		•		Universal design mounts to reel with independent mounts	either side of the		1670	4		
í –	3-Way Roller	CONSULT				chained retaining pin to kee						
	3-way open spool roller assembly with 1.5" chrome-plated machined steel spools & 1.5" stainless steel tubing bottom roller.	FACTORY	•	•	•			1	RK-0 1/2" Hos	se	•	
	Universal Roller 3-Way	16933				Hose Strain Relief Ki	t		RK-0 3/4" Hos		•	
	3-way open spool roller assembly with 1.5" chrome-plated machined steel spools and 1.5"	20" disc size			•	- Allows the hose to be sec - The clamp provides a stra			RK-1 1" Hos		•	
	stainless steel bottom roller. Mounted on universal bracket with 4 various positions	16934				is fully extended from the reel. - Allow the hose to be route	ad botwoon the river	HS	RK-1 orestry	00F	•	F
	0°, 30°, 60°, 90°. Made from steel, powder coat	24" disc size				Anow the hose to be route connection & the hose clamp with a p		HS	RK-1	125		•
	black. Mount multiple roller guides for dual direction payout.	16935 28" disc size			•			HS	¹ /4" Ho SRK-1	150	H	•
	as the suffix to the part number								¹ /2" Ho	ose OPTIO)NS	
	00 reel drum width is 12". Order part number: STACKING BRACKET		-	1250	101	SPEED CONTROLLERS FOR MOTORIZED MODELS	PART NO. E EB	1	1		EF	A
ZJ JENIEJ J	DIAGNINU DNAGNEI	PART NO.		1231		Electric Motor		Г				Γ
	Top Rewind Stack your 1125 Series reels for double the storage in the same work area. Powder coated crinkle	7480				Speed Controller For AC motors	20868	_	•	•		
	black, steel construction. Weight 6 lbs.					Control Valve Control valve for No. 4 Gast Air Motor available upon request	15212					•
	as the suffix to the part number 00 reel drum width is 12 ". Order part number:	7480- 12				Control Valve		+	+	$\left \right $		
	•		-			Control valve for No. 6 Gast Air	15212-1					
	: Cancer and reproductive Harm – See Warning.ca.gov for more information					Motor available upon request					' I	



ACCESSORIES

SPEED CONTROLLERS FOR MOTORIZED MODELS			MOTOR OPTIONS					5		SPEED CONTROLLERS FOR			5				
		PART NO.	E	EB	ED	EA	EJ	E	F	MOTORIZED MODELS	PART NO.	Е	EB	ED	EA	EJ	EF
511	Explosion Proof Stationary Push Button Switch	20882								Electrical Box & Switch - Installs on any DC electric motor kit.	16780-12 12 VDC	•		•			
8	For 12V D.C. applications, must be used with solenoid. Cast $^{3}\!/_{\!\!4}$ N.P.T. hub inlet.	20002								Push button switch mounts to frame or to 3-Way Pin Lock. - Works with all guards and accessories.	16780-24 24 VDC		•				•
O Streng O	Vapor Proof Junction Box Includes box cover & gasket, has three ³ / ₄ " N.P.T. hubs.	20883	•	•	•	•	•	•	•	115/230 AC/Volt Variable Speed Controller - 10-amp fuse. - On/off push button switch. - Forward/reverse feature.	20875				•	•	
	General Purpose Reversing Switch For direct starting & reversing of A.C.	15210								115/230 AC/Volt Variable Speed Controller - 10-amp fuse. - On/off push button switch.	20874				•	•	
in the second	rewind motor.									115/230 AC/Volt Variable Speed Controller	20873				•		
	Sealed Push Button Switch Weather proof, dust proof momentary contact. To be used with solenoid.	20876	•	•	•	•	•	•	•	10-amp fuse. 12 Volt DC Electric Motor Variable Speed Controller							
B	Solenoid Relay 12V D.C. for activating motor.	20877	•		•					On/off push button switch. • Relay, 50-amp circuit breaker. • Forward/reverse feature.	20872	•		•			
	Circuit Breaker 50 amp automatic reset, circuit breaker. A circuit breaker is recommended for all 12V D.C. explosion proof motors.	20878	•		•					12 Volt DC Electric Motor Variable Speed Controller On/off push button switch. • Relay, 50-amp circuit breaker.	20871	•		•			
	Switch Box (Includes #20876, #20877, & #20878 & all parts needed to assemble the entire switch box) - Casing is powder coated crinkle black.	8281	•		•					12 Volt DC Electric Motor Variable Speed Controller	20870	•		•			

CUSTOMIZE YOUR REEL FROM CONCEPT TO COMPLETION



Our engineering capabilities and manufacturing processes allow us to design and build top quality products for any conceivable application where reels are needed.

- Customize fluid paths/axles or create custom brackets, mounts, and accessories.
- Integrate with your specific hardware, systems, or devices.
- Modify drums, add divider disks, manipulate openings, or integrate hose handling devices.
- · Combine features of various reel model lines, creating your own hybrid reel.
- Create custom retraction systems.
- Increase temperature and pressure capabilities, or multiply fluid paths.
- The possibilities are only limited by your imagination!

POWDER COAT OPTIONS* 3 digit suffix for spring driven or 4 digit suffix for hand crank & motorized models.

-BXX or -BXXX -RXX or -RXXX Blue Red







-KXX or -KXXX -CXX or -CXXX **Crinkle Black** Gloss Black

-WXX or -WXXX White

Green *Minimum quantity & or dollar amount may apply



SAFETY REWIND SYSTEM

EZ-Coil® is a patented controlled retraction technology offered exclusively on Coxreels' Safety Series reels. EZ-Coil® retracts up to 80% slower than conventional reels, resulting in workplace safety, protection from injury & costly property damage. **NOBODY SHOULD BE WITHOUT EZ-COIL®!**

	2 Slower R	Retraction
OU^{\prime}	Conventional SPRING DRIVEN REELS	COXREELS
SPEED	25 ft./sec.	🗗 ft./sec.
WHIPPING	5-15 ft.	1 ft.
IMPACT	500 ft./lbs.	0-1ft./lbs.
Based on an independent	evaluation performed by COXR	EELS.

Depending on certain conditions, results may vary





INDUSTRY CATALOGS

CATALOG: LT-CUFIC22



PRODUCT CATALOGS



CORPORATE HEADQUARTERS: Tempe, Arizona USA Phone: 480.820.6396 Fax: 480.820.5132 Toll Free: 800.COX.REEL Toll Free Fax: 800.229.REEL www.coxreels.com info@coxreels.com



INTERNATIONAL: EUROPE / MIDDLE EAST / AFRICA Phone: +44 (0) 1536 464 990 Fax: +44 (0) 1536 464 999 www.crireels.com sales@crireels.com

-

SERVICE TRUCKS REELS INDUSTRY CATALOG