# 112 -314 1.0. EZ-DEF SERIES & EZ-FUELING REELS SPRING DRIVEN



# **EZ-DEF & EZ-FUELING SERIES** :: REEL SPECIFICATIONS DEF SERIES SWIVEL

- Non-corrosive stainless steel 90° full flow NPT swivel for Diesel Exhaust Fluid (DEF) dispensing applications.
- Swivel seals: Viton<sup>®</sup>

# DEF SERIES HOSE

· DEF dispensing hose designed to convey the high-purity, aqueous urea solution DEF. Temperature Range: -40°F to +257°F

### FUEL SERIES SWIVEL

- Machined from solid brass 90° full-flow NPT swivel inlet for fuel dispensing applications. Electroless nickel plated steel swivel on 1" models
- · Swivel seals: Nitrile

## FUEL SERIES HOSE

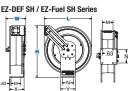
· Fuel dispensing hose designed to convey non-aromatic fuels including diesel, kerosene, fuel oil, & heating oil. Temperature Range: -20°F to +190°F

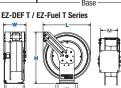
### DESIGN & STRUCTURE

· Each of these reels is built of their standard series with their own unique features & benefits

### **EZ-COIL** RETRACTION

- OUR PATENTED SAFETY SYSTEM THAT RETRACTS UP TO 80% SLOWER THAN CONVENTIONAL SPRING DRIVEN REELS
- · Enclosed factory tuned & matched cartridge-style spring motor
- · Non-corrosive, stainless steel spring, pawl, & zinc plated ratchet · Multi-position lock ratchet mechanism secures hose at desired length





# TOP REQUESTED UPGRADES & ACCESSORIES



UPGRADE TO SOLID ROLLERS

Heavy duty machined from solid plastic rollers. Only for T Series 1/2" models and SH Series.

WARNING: Cancer and reproductive Harm - See page 19 for more information - www.P65Warning.ca.gov

COXREELS® EZ-DEF Series are equipped with a stainless steel, external full-flow swivel and chemical resistant Viton® seals to provide a safe, reliable Diesel Exhaust Fluid (DEF) dispensing solution. The swivel is easy to access for simple seal maintenance and fast DEF dispenser hose installation. Coxreels® professional DEF reeling systems are available in heavy-duty single pedestal (EZ-SH Series) or supreme-duty dual pedestal (EZ-T Series) configurations. Both versatile designs are outfitted with Coxreels' original Super Hub™ dual axle support systems to increase stability and reduce vibration during operation, making these reels the perfect DEF handling solutions for either stationary or rugged mobile applications.

# **EZ-DEF SERIES**

Models are equipped with DEF hose. Note: Do not exceed listed hose 0.D. to obtain maximum length.									
HOSE						LESS HOSE		SIZE	
MODEL	I.D.	0.D.	FT.	PSI	APRX. LBS.	MODEL	APRX. LBS.	INDEX	
DEF-SH SERIES									
-	1/2"	7⁄8"	50	300	-	EZ-SHL-N-450-BBX	46	1	
EZ-SH-525-DF-BBX	3⁄4"	11/16"	25	300	52	-	-	2	
EZ-SH-550-DF-BBX	3⁄4"	11/16"	50	300	69	-	-	3	
DEF-T SERIES									
-	1/2"	3⁄4"	50	300	-	EZ-TSHL-N-450-BBX	55	4	
-	3⁄4"	11/16"	35	300	-	EZ-TSHL-N-535-DEF-BBX	67	5	
EZ-TSH-550-DE-BBX	3⁄4"	11/16"	50	300	83	EZ-TSHL-N-550-DEF-BBX	-	5	

# **COXREELS**<sup>®</sup> Fuel Dispensing Reels are designed to handle various non-aromatic fuel applications including diesel, kerosene, fuel oil, and heating oil. Correels<sup>®</sup> professional fuel dispensing reels are available in heavy-duty single pedestal (SH Series), or

supreme-duty dual pedestal (T Series) configurations. These fuel reels are an essential component found in utility, ground support, and bulk liquid handling transport services mounted on fuel storage & dispensing systems, fuel/lube trucks, aircraft refuelers, and tank trucks. The convenient uncoiling systems with the added hose control allow the operator to efficiently handle fuel transfers.

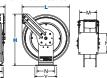
# EZ-FUEL HOSE SERIES

Models are equipped with fuel hose. Note: Do not exceed listed hose O.D. to obtain maximum length.


		HOSE				LESS HOSE		SIZE
MODEL	I.D.	0.D.	FT.	PSI	APRX. LBS.	MODEL	APRX. LBS.	INDEX
FUEL HOSE SH SERIES								
EZ-SHF-525	3⁄4"	13⁄16"	25	300	52	EZ-SHFL-525	45	6
FUEL HOSE T SERIES								
EZ-TSHF-535	3⁄4"	1 <sup>3</sup> ⁄16"	35	300	77	EZ-TSHFL-535	67	7
EZ-TSHF-550	3⁄4"	1 <sup>3</sup> /16"	50	300	83	EZ-TSHFL-550	70	7

## **RFEL DIMENSIONS** Technical Data Sheets Available On Website

LEE DIMENSION RECINICAL DATA SHEETS AVAILABLE ON WEDSILE									
SIZE INDEX	W	H	L	Х	Y	М	N		
1	81/4"	211/4"	191/2"	6"	6"	4"	5"		
2	<b>9</b> <sup>3</sup> ⁄ <sub>8</sub> "	211/4"	191/2"	6"	6"	4"	5"		
3	97/8"	251/2"	24"	6"	6"	4"	5"		
4	93/8"	211/4"	191/2"	8"	9"	7"	8"		
5	97/8"	251/2"	24"	8"	9"	7"	8"		
6	93/8"	211/4"	191/2"	6"	6"	4"	5"		
7	97/8"	251/2"	24"	8"	9"	7"	8"		
1	L(	Overall Dimension	s	Ba	ise	Mounting Pattern			



SEE PAGE 17 FOR ADDITIONAL ACCESSORIES





**EZ-COIL® REELS**