

# **AUTOMOTIVE REELS**



Hose, cord, and cable reels are essential components for applications that require high product flow and/or longer hose such as general duty, automotive dealerships, and service garages. Whether you need a low, medium or high-pressure rating, for grease, oil or air and water, Coxreels offers a reel to fit the application.

# The Recognized Industry Leader

Coxreels is wholesale only since 1923. Our product is made to high standards, supplying industrial grade product to distributors and OEMs worldwide. We are recognized as the leader in the reeling industry. We have been providing the most complete and diverse line of hose, cord, and cable reels for 10 decades!

# The Most Complete Line of Automotive Reels in the Market

Coxreels' automotive hose reels are designed to ensure long life in the toughest environments where large hose diameters or long lengths are required for increased flow and versatility.

Possible fields of application:

- Automotive Service Centers
- Industrial Manufacturing Facilities
- Independent Repair Facilities
- Small Fast Lubes
- Public Works Garages
- Fleet Maintenance Facilities

- Lubrication Stations
- Small Maintenance Shops
- Tire Shops
- Car Dealerships
- Truck Dealers
- Racing Pit Stops

# **Proven Reeling Solutions to Automotive Needs!**

Automotive hose reels not only make hoses last longer, they save time and allow for hassle-free maintenance. Compact design and quality steel construction are incorporated into Coxreels' diverse line of automotive reels. No matter what your application, we have a solution for you!

Our versatile and wide reel selection handles various capacities and comes in different sizes to suit any service vehicle requirement. Our standard reeling devices suggested in this catalog are already specified to meet the needs of the utility and service markets. Coxreels also has the engineering power to design and build custom reels, so please consult the factory if you cannot locate a reel that will work with your equipment, we will be happy to assist you with a solution.

**VALUE THE DIFFERENCE...** 

Make COXREELS your reel choice!



# PROFESSIONAL GRADE FEATURES

# A HIGHER LEVEL OF STANDARDS



**CPC™ POWDER COAT** 

Our blue powder coat finish is long lasting, chip resistant & rust inhibiting



**BRASS SWIVEL** 

External fluid path. machined from solid brass, full flow, swivel for simple seal maintenance



STEEL AXLE

1" solid steel axle & lubricated bearings for extra strength & durability. Not a hollow tube & no. fluid travels through it



# STEEL CONSTRUCTION

High-Quality steel construction provides superior strenght and durability for heavy-duty applications in commercial and industrial settings



**COMPONENT COVER** 

External CPC powder coated steel components cover for simple slip ring routine maintenance



**EZ-COIL® SERIES** 

A patented safety system that retracts up to 80% slower than conventional reels



All steel rolled edges & ribbed discs for added safety strength & durability



CARTRIDGE MOTOR

Enclosed factory tuned & matched cartridge style motor for safe & easy replacement



**LOW PROFILE RISER** 

Low profile riser with open drum slot allows for smooth even hose wraps that will not pinch or bind your hose. NO HUMP!



**ALL WELDED STEEL** "A" FRAME

All welded steel "A" frame for strength & durability.

NOT BOLTED!




## **2 YEAR WARRANTY**

Coxreels proudly stands behind our reels as they are built to last!



# **USA MADE, QUALITY** & SUPPORT

We take great pride in designing, building & supplying the world's finest reels made right here in the U.S.A.



www.coxreels.com • 1.800.COX.REEL

# VISIT US

Coxreels is committed to providing our customers with the ultimate online experience as they navigate through the most complete and diverse line of hose. cord, and cable reels.

We hope that you enjoy the fresh look and feel of our updated website and find that this portal serves as a valuable resource for you!

FOLLOW US









SPRING DRIVEN



**COXREELS®** P Series "Performance" spring driven hose reels have a long history of dependability and trouble free performance. Their compact space-saving size and heavy duty construction make them highly versatile and virtually indestructible. Time-tested proven components, superior design and craftsmanship have contributed to it's worldwide reputation as the most trusted hose reel.

# SETTINGS

- Automotive Service Centers
- Industrial **Manufacturing Facilities**
- Independent Repair Facilities
- Small Fast Lubes
- Public Works Garages
- Lubrication Stations
- Small Maintenance Shops
- Tire Shops
- Car Dealerships Truck Dealers
- Fleet Maintenance Facilities

# **P SERIES**

Do not exceed listed hose O.D. to obtain maximum len

	HOSE							SE	SIZE
MODEL	I.D.	0.D.	FT.	PSI	APRX. LBS.	MODELS	MODEL	APRX. LBS.	INDEX
LOW PRESSURE						rvice with a maximum to water or oil.	emperature 150°F.		
P-LP-125	1/4"	1/2"	25	300	27	EZ-P-LP-125	P-LPL-125	24	1
P-LP-150	1/4"	1/2"	50	300	40	EZ-P-LP-150	P-LPL-150	35	3
P-LP-325	3/8"	5/8"	25	300	28	EZ-P-LP-325	P-LPL-325	25	2
P-LP-350	3/8"	5/8"	50	300	43	EZ-P-LP-350	P-LPL-350	36	3
P-LP-425	1/2"	3/4"	25	300	44	-	P-LPL-425	39	4
P-LP-450	1/2"	3/4"	50	300	48	EZ-P-LP-450	P-LPL-450	43	4
<b>MEDIUM PRESSI</b>	JRE					wire braid hose suitabl num Temperature 212°F			
P-MP-325	3/8"	<sup>11</sup> /16"	25	3,000	49	-	P-MPL-325	42	4
P-MP-425	1/2"	13/16"	25	2,500	49	EZ-P-MP-425	P-MPL-425	42	4
HIGH PRESSURE						.E. 100R16 #1 or #2 wir emperature 212°F. (If us			
P-HP-125	1/4"	9/16"	25	5,000	48	EZ-P-HP-125	P-HPL-125	42	4
P-HP-325	3/8"	11/16"	25	4,000	49	EZ-P-HP-325	P-HPL-325	42	4

To order EZ-Coil® equipped models less hose, please add prefix "EZ-"

# · Guide arm adjusts to wall, floor, vehicle & overhead positions · Solid one piece, heavy gauge 1/4" steel base & support post

for maximum stability 1" solid steel axle & lubricated precision bearings for smooth rotation

· Sturdy single pedestal reel with space saving design

External fluid path with machined from solid brass 90° full-flow NPT swivel inlet (Zinc plated steel swivel on HP models)

• Controlled retraction speed up to 80% slower on EZ-COIL models

P SERIES :: REEL SPECIFICATIONS

facilitates workplace organization

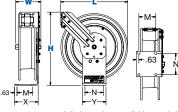
 Swivel Seals: NITRILE DESIGN & STRUCTURE A

- · Enclosed factory tuned & matched cartridge-style
- · Non-corrosive stainless steel spring, pawl & zinc plated ratchet
- · Multi-position lock ratchet mechanism secures hose at desired length

WARNING: Cancer and reproductive Harm - See page 15 for more information - www.P65Warning.ca.gov

# **REEL DIMENSIONS**

SIZE INDEX	W	Н	L	Х	Υ	М	N
1	57/8"	147/8"	131/2"	5"	6"	3"	5"
2	61/2"	14 <sup>7</sup> /8"	13 <sup>1</sup> /2"	5"	6"	3"	5"
3	63/4"	185⁄8"	171/8"	6"	6"	4"	5"
4	7"	185⁄8"	171/8"	6"	6"	4"	5"
	-Overal	Dimensio	ns —	Ba	se	Mounting	Pattern



# TOP REQUESTED UPGRADES & ACCESSORIES

SEE PAGE 14 FOR ADDITIONAL ACCESSORIES



# ORDER EZ-COIL® MODELS

EZ-Coil® is a patented controlled retraction technology offered exclusively on Coxreels' Safety Series reels. It retracts up to 80% slower than conventional reels, resulting in workplace safety, protection from injury & costly property damage.



# UPGRADE TO NITRILE OR RUBBER HOSE

NITRILE HOSE: Premium high quality, oil resistant, multi-purpose hose. The high tensile spiral synthetic yarn reinforcement provides excellent kink resistance. Temperature range: -20° F to +212° F.

**SYNTHETIC RUBBER HOSE:** Versatile general purpose hose. The synthetic rubber tube and cover resists heat, sunlight, ozone, and weathering. Temperature range -40° F to +212° F



# UPGRADE TO STAINLESS STEEL SWIVEL ////

Based on the upgraded medium pressure swivel, the stainless steel swivel is machined from solid 316 stainless steel and features increased wall thicknesses with upgraded seals and backup rings.



# **UPGRADE TO SOLID ROLLERS**

Heavy duty machined from solid plastic rollers.



# ADD AIR TOOL KIT

BEND RESTRICTOR: Designed to limit the degree of bending without compromising the integrity of the hose assembly while also preventing the hose-end from kinking, excessive wearing, and tearing. Available for low

QUICK DISCONNECT: Quick disconnect couplings tread onto end of hose fitting to provide fast, leak-proof connections for low pressure hose lines.

# ADD BEND RESTRICTOR

Designed to limit the degree of bending without compromising the integrity of the hose assembly while also preventing the hose-end from kinking, excessive wearing, and tearing. Available for low pressure models.





# **HEAVY DUTY HOSE REELS**

# SH, MP & HP SERIES

COXREELS® SH Series "Super Hub™" spring driven hose reels, like the P Series, have a long history of dependable performance. The larger chassis and frame accommodate longer lengths and larger diameters of hose. Coxreels' original Super Hub™ dual axle support system increases the stability during operation, reduces vibration and strengthens the structural integrity of the reel.

# SETTINGS

- Automotive Service Centers
- Vehicle Lift Systems
- Industrial Manufacturing Facilities
- Independent Repair Facilities
- Public Works Garages
- Small Maintenance Shops

Car Dealerships

- Truck Dealers
- Fleet Maintenance Facilities

# SH, MP & HP SERIES

Do not exceed listed hose O.D. to obtain maximum length.

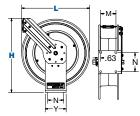
			HOSE				LESS HO	SE	SIZE
MODEL	I.D.	0.D.	FT.	PSI	APRX. LBS.	MODELS	MODEL	APRX. LBS.	INDEX
LOW PRESSURE						rvice with a maximum to water or oil.	emperature 150°F.		
SH-N-350	3/8"	5/8"	50	300	50	EZ-SH-350	SHL-N-350	44	1
SH-N-3100	3/8"	5/8"	100	300	71	EZ-SH-3100	SHL-N-3100	60	2
SH-N-450	1/2"	3/4"	50	300	54	EZ-SH-450	SHL-N-450	46	1
SH-N-4100	1/2"	3/4"	100	300	81	EZ-SH-4100	SHL-N-4100	66	3
MEDIUM PRESSU	IRE					wire braid hose suitable Maximum Temperature 2		application	S.
MP-N-350	3/8"	11/16"	50	3,000	65	EZ-MP-350	MPL-N-350	53	1
MP-N-450	1/2"	13/16"	50	2,500	67	EZ-MP-450	MPL-N-450	53	4
HIGH PRESSURE						.E. 100R16 #1 or #2 wir emperature 250°F.	e braid hose suitable	for grease	and
HP-N-150	1/4"	9/16"	50	5,000	64	EZ-HP-150	HPL-N-150	53	4
HP-N-350	3/8"	11/16"	50	4,000	65	EZ-HP-350	HPL-N-350	53	5

To order EZ-Coil® equipped models less hose, please add prefix "EZ-"

# **REEL DIMENSIONS**

SIZE INDEX	W	H	L	Х	Υ	М	N
1	81/4"	211/4"	191/2"	6"	6"	4"	5"
2	81/4"	25½"	24"	6"	6"	4"	5"
3	83/4"	25½"	24"	6"	6"	4"	5"
4	83/4"	211/4"	191/2"	6"	6"	4"	5"
5	91/4"	211/4"	191/2"	6"	6"	4"	5"
	Overa	II Dimensi	ions —	Ba	se —	Mounting	g Pattern





Technical Data Sheets Available On Webs

# Double axle support with Super Hub™ SH, MP & HP SERIES :: REEL SPECIFICATIONS

- External fluid path with machined from solid brass 90° full-flow NPT swivel inlet (Zinc plated steel swivel on HP models)
- · Swivel Seals: NITRILE

# DESIGN & STRUCTURE

- Sturdy single pedestal reel features Coxreels' exclusive Super Hub™ dual axle support system
- Guide arm adjusts to wall, floor, vehicle & overhead positions
- Solid one piece, heavy gauge 1/4" steel base & support post for maximum stability
- 1" solid steel axle & lubricated precision bearings for smooth rotation
- Controlled retraction speed up to 80% slower on **EZ-COIL** models
- Enclosed factory tuned & matched cartridge-style spring motor
- Non-corrosive stainless steel spring, pawl & zinc plated ratchet
- Multi-position lock ratchet mechanism secures hose at desired length



WARNING: Cancer and reproductive Harm – See page 15 for more information – www.P65Warning.ca.gov

SEE PAGE 14 FOR ADDITIONAL ACCESSORIES



# ORDER EZ-COIL® MODELS

TOP REQUESTED UPGRADES & ACCESSORIES

EZ-Coil® is a patented controlled retraction technology offered exclusively on Coxreels' Safety Series reels. It retracts up to 80% slower than conventional reels, resulting in workplace safety, protection from injury & costly property damage.



NITRILE HOSE: Premium high quality, oil resistant, multi-purpose hose. The high tensile spiral synthetic yarn reinforcement provides excellent kink resistance. Temperature range: -20° F to +212° F.

**SYNTHETIC RUBBER HOSE:** Versatile general purpose hose. The synthetic rubber tube and cover resists heat, sunlight, ozone, and weathering. Temperature range -40° F to +212° F



# UPGRADE'TO STAINL'ESS STEEL'SWIVEL

Based on the upgraded medium pressure swivel, the stainless steel swivel is machined from solid 316 stainless steel and features increased wall thicknesses with upgraded seals and backup rings.



# UPGRADE TO SOLID ROLLERS

Heavy duty machined from solid plastic rollers.



# ADDAIR TOOL KIT

**BEND RESTRICTOR:** Designed to limit the degree of bending without compromising the integrity of the hose assembly while also preventing the hose-end from kinking, excessive wearing, and tearing. Available for low pressure models.

QUICK DISCONNECT: Quick disconnect couplings tread onto end of hose fitting to provide fast, leak-proof connections for low pressure hose lines.



# ADD BEND RESTRICTOR

Designed to limit the degree of bending without compromising the integrity of the hose assembly while also preventing the hose-end from kinking, excessive wearing, and tearing. Available for low pressure models.



# C SERIES

# DUAL PURPOSE SPRING DRIVEN HOSE REELS



COXREELS® C Series "Combination" spring driven hose reels are a combination of two hose reels in one compact assembly. They are perfect for applications in which two sources are needed to get the job done when space is a critical factor. The single mounting base creates stability and adds to the convenience of one mounting pattern. This series is available in dual hose combinations and in air hose/electrical cord combinations.

# SETTINGS

- Automotive Service Centers
- Industrial
- **Manufacturing Facilities**
- Independent Repair Facilities
- Public Works Garages
- Small Maintenance Shops
- Tire Shops
- Car Dealerships
- Truck Dealers

Receptacle End

Plug End

APRX.

Fleet Maintenance Facilities



- Two external fluid paths with machined from solid brass 90° full-flow NPT swivel inlets
- · Swivel Seals: NITRILE
- (On Air/Electric Reels) External CPC™ powder coated steel components cover for simple slip ring routine maintenance
- (On Air/Electric Reels) Include 5' lead cable & grounding plug

# DESIGN & STRUCTURE

- · Compact two reel assembly for dual hose applications, each reel operates independently
- Guide arm adjusts to wall, floor & overhead positions
- · Single expanded, 1/4" steel mounting base for increased stability & space efficiency
- One mounting pattern allow 1/2 the installation time required to install 2 reels at one station
- 1" solid steel axle & lubricated precision bearings for smooth rotation
- · Enclosed factory tuned & matched cartridge-style spring motor
- · Non-corrosive stainless steel spring, pawl & zinc
- Multi-position lock ratchet mechanism secures hose at desired length



WARNING: Cancer and reproductive Harm - See page 15 for more information - www.P65Warning.ca.gov

C SERIES	Air/ wa	ter Duai	Purpose	Reeis	exceed listed hose O.D. to o	btain maxim	num length.	
		HOSE		LESS HOS		SIZE		
MODEL	I.D.	0.D.	FT.	PSI	APRX. LBS.	MODEL	APRX. LBS.	INDEX
LOW PRESSURE			hose are for hose can be			naximum temperature 150°	F.	
C-LP-125-125	1/4"	1/2"	25	300	66	C-LPL-125-125	60	1
C-LP-150-150	1/4"	1/2"	50	300	74	C-LPL-150-150	64	1
C-LP-325-325	3/8"	5/8"	25	300	67	C-LPL-325-325	60	2
C-LP-350-350	3/8"	5/8"	50	300	78	C-LPL-350-350	64	2
C-LP-425-425	1/2"	3/4"	25	300	70	C-LPL-425-425	60	2

C SERIES Air/Electric Dual Purpose Reels **HOSE & CORD** INLET AWG/ CORD OUTLET NO COND. FT. MODEL **ACCESSORY** 

TYPE AMPS. I.D. O.D. PSI Coxreels electric and pneumatic hose reels op **FOR INDOOR USE ONLY!** Single Industrial 8 C-L350-5016-A Receptacle SJ0 13 3/8' 5/8" 50 300 3 16/3 50  $\odot$ Single Industrial 0 Receptacle<sup>†</sup> C-L350-5012-A 12/3 50 SJ0 20 3/8' 5/8" 50 300 84 3 Quad "4 Plug" Industrial Receptacle 0 C-L350-5012-B 12/3 50 SJ0 20 3/8' 5/8" 50 300 85 3 Duplex G.F.C.I. Metal 0 C-L350-5016-F 16/3 50 S.I0 13 3/8' 5/8" 50 300 79 3 C-L350-5012-F 12/3 50 SJ0 20 3/8' 5/8" 50 300 3

REEL DIMENSIONS Technical Data Sheets Available On Website

SIZE INDEX	W	Н	L	Χ	Y	М	N
1	10½"	185/8"	17"	8"	9"	7"	8"
2	11½"	185/8"	17"	8"	9"	7"	8"
3	16"	18 <sup>5</sup> /8"	17"	8"	9"	7"	8"
		Warell Dimension		D.o.		Mountin	n Dottorn

SEE PAGE 14 FOR ADDITIONAL ACCESSORIES

# TOP REQUESTED UPGRADES & ACCESSORIES



Heavy duty machined from solid plastic rollers.



# ORDERMAKT MODELS

-E SUFFIX: Caged drop light with tool tap plug.

-H SUFFIX: Industrial duty LED light 6X 3W HO

-K SUFFIX: Industrial duty LED light 12X 1W SMD

-M SUFFIX: Industrial duty LED light 8W COB



# UPGRADE'TO NITRILE'OR RUBBER HOSE

NITRILE HOSE: Premium high quality, oil resistant, multi-purpose hose. The high tensile spiral synthetic yarn reinforcement provides excellent kink resistance. Temperature range: -20° F to +212° F.


SYNTHETIC RUBBER HOSE: Versatile general purpose hose. The synthetic rubber tube and cover resists heat, sunlight, ozone, and weathering. Temperature range -40° F to +212° F

# ADD BEND RESTRICTOR

Designed to limit the degree of bending without compromising the integrity of the hose assembly while also preventing the hose-end from kinking, excessive wearing, and tearing.









# EZ-COIL®

# SPRING DRIVEN WELDING HOSE REELS

SHW SERIES

**COXREELS®** SHW Series spring driven "Welding" hose reels are the ideal solution for managing bulky twin line welding hose. The SHW Series has a larger chassis and frame to accommodate longer lengths of welding hose and Coxreels' original Super Hub dual axle support system for increased stability during operation, less vibration and greater structural integrity.

# SETTINGS

- Automotive Service Centers
- Weding Shops
- Independent Repair Facilities
- Car Dealerships
- Truck Dealers
- Fleet Maintenance Facilities

# 

# **SHW SERIES**

Do not exceed listed hose O.D. to obtain maximum lengt

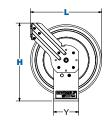
		HO	SE			LESS HOSE		SIZE
MODEL	I.D.	FT.	PSI	APRX. LBS.	EZ-COIL MODELS	MODEL	APRX. LBS.	INDEX
OXYGEN-ACETYLE	NE				amese type meeting R.M t recommended.	M.A. and C.G.A. type V.D. gr	ade R spec	ifications.
P-W-125	1/4"	25	200	46	EZ-P-W-125	P-WL-125†	39	1
P-W-135	1/4"	35	200	48	-	P-WL-135†	40	1
P-W-140	1/4"	40	200	51	-	P-WL-140 <sup>†</sup>	42	1
SHW-N-150	1/4"	50	200	64	EZ-SHW-150	SHWL-N-150†	52	2
SHW-N-175	1/4"	75	200	80	EZ-SHW-175	SHWL-N-175†	63	3
SHW-N-1100	1/4"	100	200	84	EZ-SHW-1100	SHWL-N-1100	62	3
OTHER FUELS					amese type grade "T." ( propane, natural and fu	Grade "T" reels and hoses a el.	are used fo	r a wide
P-WT-125	1/4"	25	200	46	EZ-P-WT-125	P-WTL-125†	39	1
SHWT-N-150	1/4"	50	200	64	EZ-SHWT-150	SHWTL-N-150†	52	2
SHWT-N-175	1/4"	75	200	80	EZ-SHWT-175	SHWTL-N-175†	63	3
SHWT-N-1100	1/4"	100	200	84	EZ-SHWT-1100	SHWTL-N-1100	62	3

To order EZ-Coil® equipped models less hose, please add prefix "EZ-". Less hose models comes with inlet hose

# REEL DIMENSIONS Technical Data Sheets Available On Website

SIZE INDEX	W	н	L	Х	Υ	М	N
1	81/2"	185⁄8"	17"	6"	6"	4"	5"
2	10 <sup>1</sup> /4"	21 <sup>1</sup> /4"	19 <sup>1</sup> /2"	6"	6"	4"	5"
3	101/4"	251/2"	24"	6"	6"	4"	5"
	Overall Dimensions				ise —	Mounting Mounting	g Pattern







# SHW SERIES :: REEL SPECIFICATIONS

# SWIVEL

- External fluid path with 90° full-flow dual ported brass swivel offering both connections from the same side of the reel
- · Swivel lock bracket ensures maximum safety
- Swivel Seals: VITON®

# DESIGN & STRUCTURE

- · Designed for Oxy-Acetylene or "T" grade welding hose
- Single pedestal reel with space saving design facilitates workplace organization
- · Guide arm adjusts to wall, floor & overhead positions
- Solid one piece, heavy gauge  $1\!/4\text{"}$  steel base & support post for maximum stability
- 1" solid steel axle & lubricated precision bearings for smooth rotation
- Coxreels' exclusive Super Hub<sup>™</sup> dual axle support system on models with size index #2 & #3
- Controlled retraction speed up to 80% slower on **EZ-COIL** models
- Enclosed factory tuned & matched cartridge-style spring motor
- Non corrosive stainless steel spring, pawl & zinc plated ratchet
- Multi-position non-sparking lock ratchet mechanism secures hose at desired length



WARNING: Cancer and reproductive Harm – See page 15 for more information – www.P65Warning.ca.gov

SEE PAGE 14 FOR ADDITIONAL ACCESSORIES

# TOP REQUESTED UPGRADES & ACCESSORIES



# ORDER EZ-COIL® MODELS

EZ-Coil® is a patented controlled retraction technology offered exclusively on Coxreels' Safety Series reels. It retracts up to 80% slower than conventional reels, resulting in workplace safety, protection from injury & costly property damage.



# 4-WAY ROLLER BRACKET

Heavy gauge steel, powder coated Coxreels blue (4RB). Weight: 1 lbs.



# IG & PC10 SERIES

# **COMPACT BENCH HOSE &** CORD SPRING DRIVEN REELS



COXREELS® LG Series "Little Giant" is the first lightweight - heavy duty reel on the market. The LG is perfect for commercial or industrial applications where space or budget is limited. It is extremely lightweight and compact and can install almost anywhere. This little giant can accept either a 1/4" or 3/8" hose to tackle the jobs of reels almost double its size.

COXREELS® PC10 Series Power-Cord Series is a unique compact addition to our original line of power cord and light reels. This ground-breaking design sets a new bar as the ideal cord management solution capable of fulfilling any commercial or industrial application where space is limited.

# SETTINGS

- Bench Mount
- Automotive Service Centers
- Independent Repair Facilities
- Fleet Maintenance Facilities
- Small Maintenance Shops

# LG SERIES

SIZE	SE	LESS HO			E	HOS		
INDEX	APRX. LBS.	MODEL	APRX. LBS.	PSI	FT.	0.D.	I.D.	MODEL
		emperature 150°F.	Models with he Models less ho	SURE	LOW PRESS			
1	8	LG-LPL-115	9	300	15	1/2"	1/4"	LG-LP-115
1	8	LG-LPL-125	11	300	25	1/2"	1/4"	LG-LP-125
1	8	LG-LPL-310	9	300	10	5/8"	3/8"	LG-LP-310
1	8	LG-LPL-320	11	300	20	5/8"	3/8"	LG-LP-320

CORD

OUTLET | NO COND.

AWG /

16/3

12/3

12/3

16/3

12/3

16/3

12/3

30

30

30

SJ0

SJ0

SJ0

115

300

300

20

13

20

19

2

2

2

INI FT

 $\odot$ 

**ACCESSORY** 

Single Industrial

Single Industrial Receptacle<sup>†</sup>

Quad "4 Plug" Industrial Receptacle

Duplex G.F.C.I. Metal

Industrial Receptacle

With Cord.

ess Accessory

Receptacle<sup>†</sup>

# c(UL)us Listed †

LG & PC10 SERIES :: REEL SPECIFICATIONS

- External fluid path with machined from solid brass 90° full-flow NPT swivel
- Swivel Seals: NITRILE

# PC 10 SLIP RING

- External heavy gauge CPC™ powder coated steel components cover for simple slip ring routine maintenance
- · Electrical current runs through a 25AMP / 600V rated slip rina
- Include 5' lead cable & grounding plug (except on less cord models)

- · Compact & lightweight spring driven hose reel save space & facilitate workplace organization
- CoxComposite™ grommet with continuous radius design that does not pinch or catch the hose during operation
- · Solid one piece, 12GA steel base & support post for maximum stability
- 1/2" solid steel axle & lubricated precision bearings for smooth rotation
- (On LG models)Designed for lightweight PVC hose & tubing
- · Enclosed factory tuned & matched cartridge-style spring motor
- Non-corrosive CoxComposite™ ratchet hub with self lubricating bronze bearings secures hose at desired length



WARNING: Cancer and reproductive Harm - See page 15 for more information – www.P65Warning.ca.gov

# PC 10 SERIES

**FOR INDOOR USE ONLY!** 

MODEL

PC10-3016-A1

PC10-3012-A<sup>†</sup>

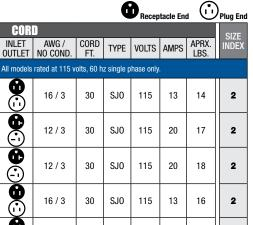
PC10-3012-B1

PC10-3016-F1

PC10-3012-F1

PC10-3016-X

PC10-3012-X



# **REEL DIMENSIONS** Technical Data Sheets Available On Website

SIZE INDEX	W	Н	L	Х	Y	М	N
1	51/4"	105/8"	10 <sup>1</sup> /2"	4 <sup>11</sup> /16"	83/8"	21/2"	6"
2	73/8"	105/8"	101/2"	45/8"	83/8"	21/2"	6"
		verall Dimension	3	l Ra	ise —	Mounting Mounting	Pattern —

## TOP REQUESTED UPGRADES & ACCESSORIES

SEE PAGE 14 FOR ADDITIONAL ACCESSORIES



# <u> IG = ADD BEND RESTRICTOR</u>

Designed to limit the degree of bending without compromising the integrity of the hose assembly while also preventing the hose-end from kinking, excessive wearing, and tearing.



# LG = UPGRADE TO NITRILE OR RUBBER HOSE

NITRILE HOSE: Premium high quality, oil resistant, multi-purpose hose. The high tensile spiral synthetic yarn reinforcement provides excellent kink resistance. Temperature range: -20° F to +212° F.

SYNTHETIC RUBBER HOSE: Versatile general purpose hose. The synthetic rubber tube and cover resists heat, sunlight, ozone, and weathering. Temperature range -40° F to +212° F

/////



## Order Light Models

- -E SUFFIX: Caged drop light with tool tap plug.
- -H SUFFIX: Industrial duty LED light 6X 3W HO
- -K SUFFIX: Industrial duty LED light 12X 1W SMD
- -M SUFFIX: Industrial duty LED light 8W COB





# POWER CORD REELS PC SERIES

**COXREELS®** PC Series spring driven "Power Cord" reels are heavy duty industrial grade power sources. They replace tangled extension cords and self-retract to increase safety, productivity and efficiency. Modeled after the P and SH Series, the PC Series are designed for long-lasting, trouble-free performance even under the most demanding conditions.

# SETTINGS

- Automotive Service Centers
- Industrial **Manufacturing Facilities**

FOR INDOOR USE ONLY!

**PC SERIES** 

MODEL

PC13-5016-A<sup>†</sup>

PC13-5012-A<sup>†</sup>

PC24-0012-A<sup>†</sup>

PC13-5012-B<sup>†</sup>

PC24-0012-B

PC13-5012-F<sup>†</sup>

PC24-0012-F1

SIZE INDEX

1

- Independent Repair Facilities
- Small Fast Lubes

INI FT

OUTLET

•

8

•

REEL DIMENSIONS Technical Data Sheets Available On Website

147/8"

**ACCESSORY** 

Single Industria Receptacle<sup>†</sup>

Single Industrial Receptacle<sup>†</sup>

Quad "4 Plug"

Industrial Receptacle

Duplex G.F.C.I. Metal Industrial Receptacle

AWG / NO COND.

16/3

12/3

12/3

12/3

12/3

12/3

12/3

131/2"

24"

- Public Works Garages
- Lubrication Stations
- Small Maintenance Shops

CORD

FT.

50 SJ0 115 13 36

50

100 SJ0 115 20 81

50 SJ0 115 20 41

100 SJ0 115 20 84

50 SJ0 115 20 42

100 SJ0 115 20 83

5"

6"

TYPE

SJ0

115 20 40

\*Consult factory with 4 conductor requirements. \*\*When not using specified cord type capacity may vary.

Base

Υ

6"

6"

All models rated at 115 volts, 60 hz single phase only

VOLTS AMPS

• Tire Shops

APRX.

LBS

Car Dealerships

EZ-COIL

EZ-PC13-5016-A

EZ-PC13-5012-A

EZ-PC24-0012-A

EZ-PC13-5012-B

EZ-PC24-0012-B

EZ-PC13-5012-F

EZ-PC24-0012-F

3"

4"

1

2

1

2

1

2

N

5"

5'

Mounting Pattern

- Truck Dealers
- Fleet Maintenance Facilitie



PC SERIES :: REEL SPECIFI-

# SAY: Listed \*\* SLIP RING

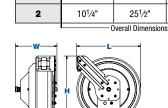
- External heavy gauge CPC<sup>™</sup> powder coated steel components cover for simple slip ring routine maintenance
- · Electrical current runs through a 25AMP / 600V rated slip ring (35AMP on select models)
- · Include 5' lead cable & grounding plug (except on less cord models)

- · Single pedestal cord reel with space saving design facilitates workplace organization
- · Guide arm adjusts to wall, floor & overhead positions
- · Solid one piece, heavy gauge 1/4" steel base & support post for maximum stability
- · Coxreels' exclusive Super Hub™ dual axle support system on models with size index #4
- 1" solid steel axle & lubricated precision bearings for smooth rotation
- · Controlled retraction speed up to 80% slower on EZ=COIL models
- · Enclosed factory tuned & matched cartridge-style spring motor
- · Non-corrosive stainless steel spring, pawl & zinc plated ratchet
- · Multi-position lock ratchet mechanism secures cord at desired length



WARNING: Cancer and reproductive Harm - See page 15 for more information - www.P65Warning.ca.gov

SEE PAGE 14 FOR ADDITIONAL ACCESSORIES



COXREELS

81/2

# TOP REQUESTED UPGRADES & ACCESSORIES



EZ-Coil® is a patented controlled retraction technology offered exclusively on Coxreels' Safety Series reels. It retracts up to 80% slower than conventional reels, resulting in workplace safety, protection from injury & costly property damage.



# **UPGRADE'TO SOLID ROLLERS**

Heavy duty machined from solid plastic rollers.



# ORDER LIGHT MODELS

- -E SUFFIX: Caged drop light with tool tap plug.
- -H SUFFIX: Industrial duty LED light 6X 3W HO
- -K SUFFIX: Industrial duty LED light 12X 1W SMD
- -M SUFFIX: Industrial duty LED light 8W COB





# \*300 SERIES

# SPRING DRIVEN EXHAUST REELS



**COXREELS®** 300 Series "Exhaust" spring driven reels are there to provide ventilation

where necessary. This heavy duty frame was built to provide strength, stability and durability. The 300 Series reels have features found on many of our reels like spun discs, welded steel frame and enclose cartridge motor. These reels also feature an easy access panel to have ccess to the main drum with internal ducting included, making it ready to go.

# SETTINGS

- Automotive Service Centers
- Industrial
- **Manufacturing Facilities**
- Independent Repair Facilities
- Public Works Garages
- Small Maintenance Shops
- Car Dealerships
- Truck Dealers
- Fleet Maintenance Facilities

# DESIGN

- Exhaust hose reel designed to enable the extraction of exhaust fumes directly from the source of their emission & maintain safer shop air quality.
- · 6" exhaust ductwork on all models

300 SERIES :: REEL SPECIFICATIONS

- · For floor, wall & overhead mounting applications
- · Easy access panel to the drum for convenient routine maintenance
- · Hose guide rail
- · Internal ducting is included

## STRUCTURE

- · Reel features an all welded steel frame, no bolts, for strength & durability
- · Drum mounted hose guide
- · Enclosed factory tuned & matched cartridge-style spring motor
- · Cast iron lock ring with non-sparking bronze pawl
- · Multi-position lock ratchet mechanism secures hose at desired length.

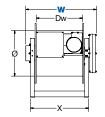
# **EXHAUST REELS**

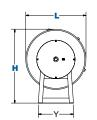
	<u> </u>	SS HOSE		
MODEL	I.D.	LENGTH	APRX. LBS.	SIZE INDEX
319-424	4"	24' Capacity	103	1
328-440	4"	40' Capacity	115	2
319-520	5"	20' Capacity	103	1
328-532	5"	32' Capacity	115	2
332-536	5"	36' Capacity	121	3
319-620	6"	20' Capacity	105	1
328-632	6"	32' Capacity	117	2
332-636	6"	36' Capacity	123	3

Capacities above are based on 6-8 feet of overall hose length hanging off of the reel.

# REEL DIMENSIONS Technical Data Sheets Available On Website

SIZE INDEX	W	Н	L	X	Υ	Ø	Dw			
1	281/4"	291/2"	24"	231/4"	14"	18"	19"			
2	371/4"	291/2"	24"	321/4"	14"	18"	28"			
3	411/4"	291/2"	24"	361/4"	14"	18"	32"			
	(	Overall Dimension	s —	Ba	se —	Drum —				







WARNING: Cancer and reproductive Harm - See page 15 for more information - www.P65Warning.ca.gov

# **Easy Access Panel**

• An easy to remove panel allows full access to the drum

# All Welded Steel Frame

• An all welded steel frame for strength, durability, stability & to prevent tip-overs

# PERFECT FOR:

**Repair Centers Fire Stations Service Station Smog Stations Emergency Crews** 





# PORTABLE HOSE REELS CM & DM SERIES

**COXREELS®** CM Series "Caddy Mount" and DM Series "Dolly Mount" hand crank hose reels offer lightweight, compact portability for long lengths of hose.

Eliminate the task of manually coiling and uncoiling hose and easily transport it to the job site on wheels. High pressure applications are no problem with a 4,000 PSI rating. Also, a 4' inlet hose with 3/4" female fitting and male garden adapter is available with this series for use with garden hose. See options below.

# SETTINGS

- Automotive Service Centers
- Industrial **Manufacturing Facilities**
- Independent Repair Facilities
- Public Works Garages
- Small Maintenance Shops
- Truck Dealers
- Fleet Maintenance Facilities

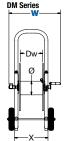
# PORTABLE HOSE REELS SERIES

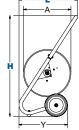
- ALL REELS SUPPLIED LESS HOSE

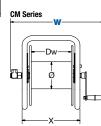
LESS HOSE														
MODEL	STAN	DARD CAPA	ACITY		ONAL CAPA ducer Requi		PSI	APRX LBS.	SIZE INDEX					
	I.D.	0.D.	FT.	I.D.	0.D.	FT.		LDO.						
CM SERIES - CADDY MOUNT														
112-3-100-CM	3/8"	5/8"	5/8" 100		1/2"	1/2" 150		18	1					
112-3-150-CM	3/8"	5/8"	150	1/4"	1/2"	225	4,000	22	2					
117-4-225-CM	1/2"	7/8"	225	3/8"	3/4"	315	4,000	28	3					
DM SERIES - DO	OLLY MOUNT													
117-3-200-DM	3/8"	5/8"	200	1/4"	1/2"	350	4,000	37	4					
117-4-225-DM	1/2"	7/8"	225	3/8"	3/4"	315	4,000	39	5					

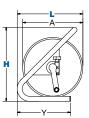
# **REEL DIMENSIONS** Technical Data Sheets Available On Website

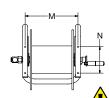
SIZE INDEX	W	Н	L	Х	Υ	М	N	Ø	Dw		
1	181/2"	143/4"	13½"	11 <sup>1</sup> /2"	105/8"	101/2"	51/4"	51/2"	8"		
2	23"	143/4"	13 <sup>1</sup> /8"	16"	10 <sup>1</sup> /2"	10 <sup>1</sup> /2"	51/4"	5 <sup>1</sup> /2"	12 <sup>1</sup> /2"		
3	23"	181/2"	18"	16"	125/8"	101/2"	51/4"	51/2"	121/2"		
4	19"	361/4"	21"	12"	171/2"	-	-	51/2"	8"		
5	231/2"	361/4"	21"	16 <sup>1</sup> /2"	171/2"	-	-	51/2"	121/2"		
	Ov	erall Dimension	ons——	Ba	se —	Mounting	g Pattern —	— Drum —			











# TOP REQUESTED UPGRADES & ACCESSORIES

GARDEN'HOSE'KIT

WARNING: Cancer and reproductive Harm - See page 15 for more information - www.P65Warning.ca.gov

SEE PAGE 14 FOR ADDITIONAL ACCESSORIES



# UPGRADE TO CAPTIVE BEARING SWIVEL / ////

Featuring heavy duty ball bearings for smooth rotation and increased side load capabilities, our captive bearing swivel options are available in several seal configurations and material choices and can be factory installed on all of our hand crank and motorized reels lines. Aso available in 304



# UPGRADE TO STAINLESS STEEL SWIVEL \_////

You are able to connect any hose to a reel with 1/2"

plumbing. You will be able to use any garden hose for everything from watering plants to washing your car. Kit

includes: NPT to garden hose adaptor & adaptor hose.

Based on the upgraded medium pressure swivel, the stain-less steel swivel is machined from solid 316 stainless steel and features increased wall thicknesses with upgraded seals and backup rings.



# UPGRADE TO STAINLESS STEEL FLUID PATH 1111

This options uses the same swivel as described in the stainless steel swivel upgrade and couples it to a upgraded 304 stainless steel plumbing axle to improve the corrosion resistance of the entire fluid path.



# CM & DM SERIES :: REEL SPECIFICATIONS

## SWIVEL

- · Machined solid brass 90° full-flow NPT swivel inlet
- · Up to 4,000 PSI working pressure
- · Swivel Seals: NITRILE

# CM SERIES DESIGN & STRUCTURE

- · High quality one piece 1" steel tube frame structure
- Hose Control bar prevents hose from slipping off the discs
- · Adjustable tension brake to prevent "free-wheeling"
- · Base has holes for temporary or permanent installation

# DM SERIES DESIGN & STRUCTURE

- · High quality three piece 11/4" steel tube frame structure
- · Solid 8" rubber tires for easy transport
- · Rubber front feet prevent reel from slipping forward
- · Removable handle allow for compact storage
- · Adjustable tension brake to prevent "free-wheeling"
- · Direct hand crank rewind



**HAND CRANK** 

# **V SERIES**

# **VACUUM HOSE REELS**



V-100 SERIES :: REEL SPECIFICATIONS

# DESIGN & STRUCTURE

- Solid one piece, heavy gauge steel "U" shaped frame design
- Lightweight & compact design makes this reel the ideal solution for commercial vacuum systems
- · Direct connect port for vacuum hose with bullet cuffs
- Adjustable tension brake to prevent "free-wheeling" during operation, transport or storage
- Swivel allows for the connection of 11/2" and 2" hose on the inlet.
- · Open drum design for no hassle hose wrap.
- · Direct hand crank rewind.

WARNING: Cancer and reproductive Harm – See page 15 for more information – www.P65Warning.ca.gov

**COXREELS®** V Series spring driven and hand crank vacuum hose reels are available in both vacuum only and vacuum/pneumatic combinations. Both are designed to extract unwanted fumes, particles and by-products from your work area. The vacuum/pneumatic models have dual plumbing for vacuum extraction while simultaneously powering pneumatic tools such as grinders and sanders in an enclosed efficient system.

# **SETTINGS**

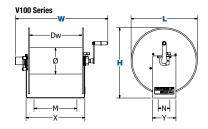
- Automotive Service Centers
- Industrial
- **Manufacturing Facilities**
- Independent Repair Facilities
- Public Works Garages
- Small Maintenance Shops
- Car Dealerships
- Truck Dealers
- Fleet Maintenance Facilities

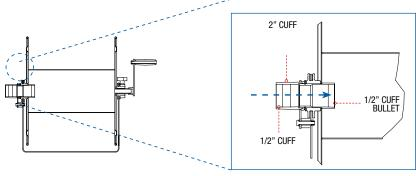
# **V SERIES**

	HOS	LESS HO	SE	0175				
MODEL	DESCRIPTION		VACUUM		APRX.	MODEL	APRX.	SIZE INDEX
MODEL	DESCRIPTION	INLET	CAP.	VAC. HP	LBS.	WIODEL	LBS.	
V100 SERIES	5							
V-112H-730	Vacuum Only, Direct Crank	1 <sup>1</sup> /2" - 2"Cuff	30' of 1 <sup>1</sup> / <sub>4</sub> " Vac hose	Less than 5HP	24	V-112-730	19	1
V-117H-835	Vacuum Only, Direct Crank	1½" - 2"Cuff	35' of 1½" Vac hose	Less than 5HP	35	-	-	2
V-117H-850	Vacuum Only, Direct Crank	1½" - 2"Cuff	50' of 1½" Vac hose	5HP or more	38	V-117-850	30	2

## REEL DIMENSIONS Technical Data Sheets Available On Website

SIZE INDEX	W	Н	L	Х	Y	Ø	Dw		
1	235/8"	18"	17"	15"	6"	63/4"	131/2"		
		uorall Dimoneione		L Rac	0	Drum —			





## SWIVEL

The upgraded swivel allows for the connection of 2" hose on the inlet in addition to the 1.5" hose.

# TOP REQUESTED UPGRADES & ACCESSORIES

SEE PAGE 14 FOR ADDITIONAL ACCESSORIES



## Ann Pillings

The spring-loaded lock pin assembly is designed to lock & secure the reel, even in mobile conditions over rough terrain.



# SPRING DRIVEN HOSE REELS NITRO-PRO® SERIES ALUMI-PRO® SERIES

COXREELS® Alumi-Pro® Series "Aluminum Professional-Grade" spring driven hose reels have the strength of steel without the weight! The Alumi-Pro® series is modeled after Coxreels' popular P Series line of hose reels, but are uniquely constructed out of high quality aluminum. They're compact, lightweight and non-corrosive making them the perfect choice when polypropylene or plastic hose reels are not the preferred choice due to their limited strength and durability.

# SETTINGS

- Automotive Service Centers
- Racing Pit Stops
- Independent Repair Facilities
- Public Works Garages
- Small Maintenance Shops
- Tire Shops
- Car Dealerships
- Truck Dealers
- Fleet Maintenance Facilities

# ALUMI-PRO®SERIES

		HOSE				LESS H	SIZE		
MODEL	I.D.	0.D.	FT. PSI		APRX.LBS.	MODEL	APRX.LBS.	INDEX	
LOW PRESSURE									
P-LP-125-AL	1/4"	1/2"	25	300	18	P-LPL-125-AL	15	1	
P-LP-150-AL	1/4"	1/2"	50	300	25	P-LPL-150-AL	18	3	
P-LP-325-AL	3/8"	5/8"	25	300	19	P-LPL-325-AL	16	2	
P-LP-350-AL	3/8"	5/8"	50	300	27	P-LPL-350-AL	20	3	
P-LP-425-AL	1/2"	3/4"	25	300	29	P-LPL-425-AL	22	4	
P-LP-430-AL	1/2"	3/4"	30	300	31	P-LPL-430-AL	22	4	

**COXREELS®** Nitro-Pro® Series spring driven hose reels are the only nitrogen hose reels specifically engineered, tested and approved for use with nitrogen tire inflation systems. These professional-grade specialty reels feature compact space-saving size and heavy duty construction for flexible installation and long-lasting performance. The EZ-Coil model features Coxreels®' patented rewind safety system that retracts up to 80% slower than conventional spring driven reels.

# NITRO-PRO®SERIES

		LESS HO	SIZE						
MODEL	I.D.	0.D.	FT.	PSI APRX. LBS.		MODELS	MODEL	APRX. LBS.	INDEX
P-NP-350	3/8"	5/8"	50	300	43	EZ-P-NP-350	P-NPL-350	36	3

To order EZ-Coil® equipped models less hose, please add prefix "EZ-"

## REEL DIMENSIONS Technical Data Sheets Available On Website

SIZE INDEX	W	Н	L	X	Y	M	N		
1	57/8"	147/8"	131/2"	5"	6"	3"	5"		
2	61/2"	147/8"	131/2"	5"	6"	3"	5"		
3	63/4"	185/8"	171/8"	6"	6"	4"	5"		
4	7"	18 <sup>5</sup> /8"	17 <sup>1</sup> /8"	6"	6"	4"	5"		
		Overall Dimension	9	L Ra	156	Mounting Pattern			

TOP REQUESTED UPGRADES & ACCESSORIES

# NITRO-PRO® & ALUMI-PRO® SERIES :: REEL SPECIFICATIONS

- Alumi-Pro: External fluid path with machined from solid brass 90° full-flow NPT swivel inlet
- · Nitro-Pro: Nitrogen quality seals in the machined from solid brass 90° full-flow NPT swivel
- Swivel Seals: NITRILE

# DESIGN / STRUCTURE

- · Guide arm adjusts to wall, floor, vehicle & overhead positions
- 1" solid steel axle & lubricated precision bearings for smooth rotation
- · On Alumi-Pro models: Single pedestal reel for applications that require professional grade strength without the weight
- On Alumi-Pro models: Industrial strength CPC™ powder coated aluminum construction
- On Nitro-Pro models: Designed for nitrogen tire inflation systems
- · On Nitro-Pro models: Solid one piece, heavy gauge 1/4" steel base & support post for maximum stability
- On Nitro-Pro models: Durable special "Nitrogen Green" pro-prietary CPC™ powder coat finish



WARNING: Cancer and reproductive Harm – See page 15 for more information – www.P65Warning.ca.gov

SEE PAGE 14 FOR ADDITIONAL ACCESSORIES



## ORDERIEZ-GOTI® MODELS = NITRO-PRO®W

EZ-Coil® is a patented controlled retraction technology offered exclusively on Coxreels' Safety Series reels. It retracts up to 80% slower than conventional reels, resulting in workplace safety, protection from injury & costly property damage.



NITRILE HOSE: Premium high quality, oil resistant, multi-purpose hose. The high tensile spiral synthetic yarn reinforcement provides excellent kink resistance. Temperature range: -20° F to +212° F.

SYNTHETIC RUBBER HOSE: Versatile general purpose hose. The synthetic rubber tube and cover resists heat, sunlight, ozone, and weathering. Temperature range -40° F to +212° F



# UPGRADE TO STAINLESS STEEL SWIVEL

Based on the upgraded medium pressure swivel, the stainless steel swivel is machined from solid 316 stainless steel and features increased wall thicknesses with upgraded seals and backup rings.



## UPGRADE TO SOUD ROLLERS

Heavy duty machined from solid plastic rollers.



# /ADD/AIRTOOL KIT

BEND RESTRICTOR: Designed to limit the degree of bending without compromising the integrity of the hose assembly while also preventing the hose-end from kinking, excessive wearing, and tearing. Available for low pressure models.

QUICK DISCONNECT: Quick disconnect couplings tread onto end of hose fitting to provide fast, leak-proof connections for low pressure hose lines.



# <u> ADD BEND RESTRICTOR</u>

Designed to limit the degree of bending without compromising the integrity of the hose assembly while also preventing the hose-end from kinking, excessive wearing, and tearing. Available for low pressure models



# *ACCESSORIES*

MOUNTING	G &				REE	L SEI	RIES			MOUNTING &			REEL SE				RIES	
	ROLLER BRACKETS  PART		<b>a</b>	SH, MP & HP	С	PC	P-W & SHW	Alumi-Pro®	Nitro-Pro®	ROLLER BRACKETS	PART NO.	<b>a</b>	SH, MP & HP	С	PC	P-W & SHW	Alumi-Pro®	Nitro-Pro®
	Swing Bracket For vertical surface mounting, allows	15720	•	•		•	•	•	•	EZ-Up "I" or "H" Beam Ar Must be ordered with #15723. Pr coated crinkle black, all steel	•	•						•
	reel to swing 180°. Powder coated crinkle black 1/4" steel. Weight: 5 lbs.	15725			•					construction. Weight: 5 lbs.								
	Swivel Bracket For horizontal surface mounting, ball									Mounting Bracket For overhead mounting, fits 3" to	MR-1	•	•		•	•	•	•
	bearing rotation, allows reel to swivel 345°. Powder coated crinkle black heavy gauge steel. Weight: 6 lbs. NOT FOR USE IN CEILING APPLICATIONS.		•	•	•	•	•	•	•	1/2" flange on "I" or "H" beam. P coated crinkle black 3/16" bent st Weight: 13 lbs.	MRT-1			•				
	EZ-Up Bracket Reel easily slides in & out for easy									4-Way Roller Bracket Heavy gauge steel, powder coate	<b>4RB</b> 1/4"-3/4"	•	•	•	•	•	•	•
	overhead mounting. Use as an alternative to the #MR-1. Must be ordered with #15724 for "I" or "H" beam installations. Weight: 6.5 lbs.	15723	•	•	•	•	•	•		Coxreels blue (4RB) Available in stainless steel (4RB-weight: 1 lbs.	4RB-SS	•	•	•	•	•	•	•

# CUSTOMIZE YOUR REEL FROM CONCEPT TO COMPLETION

# **CUSTOMIZE YOUR REEL WITH COXREELS CUSTOM PRODUCTS:**

Our engineering capabilities and manufacturing processes allow us to design and build top quality products for any conceivable application where reels are needed.

- Customize fluid paths/axles or create custom brackets, mounts, and accessories.
- Integrate with your specific hardware, systems, or devices.
- . Modify drums, add divider disks, manipulate openings, or integrate hose handling devices.
- Combine features of various reel model lines, creating your own hybrid reel.
- Create custom retraction systems.
- Increase temperature and pressure capabilities, or multiply
- The possibilities are only limited by your imagination!

# **POWDER COAT OPTIONS\***

3 digit suffix for spring driven or 4 digit suffix for hand crank & motorized models.



-RXX or -RXXX



Red

-GXX or -GXXX Gray



-KXX or -KXXX

Gloss Black

-BXX or -BXXX

Blue







-CXX or -CXXX Crinkle Black

-WXX or -WXXX White

-NXX or -NXXX Green

\*Minimum quantity & or dollar amount may apply



# SAFETY REWIND SYSTEM

EZ-Coil® is a patented controlled retraction technology offered exclusively on Coxreels' Safety Series reels. EZ-Coil® retracts up to 80% slower than conventional reels, resulting in workplace safety, protection from injury & costly property damage.

NOBODY SHOULD BE WITHOUT EZ-COIL®!



Based on an independent evaluation performed by COXREELS. Depending on certain conditions, results may vary.



# 2 Year Warranty +

Products manufactured by Coxreels are warranted for a period of two years from the date of sale to original purchaser. If within such warranty period any such equipment is proved, to Coxreels' satisfaction, to be defective, Coxreels shall be liable for the repair or, at Coxreels' option, replacement when the product is returned, freight prepaid, to Coxreels' plant or a Coxreels' service dealer. Coxreels' obligation hereunder shall be confined to such repair or replacement and shall be further conditioned upon Coxreels receiving written notice of any alleged defect within ten days after its discovery. Coxreels assumes no responsibility for improper choice of models or where products are used in excess of rated capacities and design functions, or under abnormal conditions. We make available a free engineering service to help with any product selection, application or problem.

Warranty is void if the product or any part thereof has been tampered with, altered, or repaired by other than authorized service personnel. Coxreels' responsibility ceases upon delivery to any common carrier, and we do not, unless previously instructed, insure shipments beyond point of delivery to such carrier. Any products, components or accessories that are not manufactured by Coxreels and are supplied by other manufacturers are subject to their respective guarantees or warranties. Certain products will carry their own warranties. Equipment specially built to customers' specifications and requirements is not subject to cancellation nor returnable for credit under any condition. We reserve the right to modify or alter materials, dimensions, design and construction, when necessary, to improve performance.

# RETURN POLICY -

 No material will be accepted for return without written authorization by the factory, and a return goods authorization number assigned. Materials must be returned prepaid. A 20% restocking fee and a \$5.00 repacking charge normally applies. No material will be accepted for a credit after one year from the date of purchase. Custom products and special orders are not returnable.

## STATEMENT OF HOSE APPLICATIONS

Coxreels does not manufacture any hose. All hose supplied by Coxreels is selected from reliable commercial sources and is recommended for application on the basis of data supplied by the manufacturer. Coxreels assumes no responsibility for any other application or use. Hose supplied by Coxreels carries the warranty as listed by the manufacturer (90 days).

- Net 30 days on approved creditMinimum billing \$25.00
- Service charge 11/2% on past due accounts

- · Our responsibility ceases upon delivery to common carrier. Consignee must file claim for shortage and damaged freight with the carrier.

NO YEAR

## DELIVERY

. Most standard items are shipped in five - ten business days or less. Consult customer service for availability.

## Coxreels' Customer Service - 1.800.269.7335

Call and request a Returned Merchandise Authorization# (RMA #). Warranty claims must be made by authorized Coxreels distributors. Be prepared to give the following information: product model number, serial number and purchase invoice number.

- · Replacement parts ordered will be invoiced to your account.
- Once given an RMA #, you must write it on all boxes and paperwork. Coxreels will not accept your return without an RMA #.

  • Upon receiving the return, if it is determined to be covered under warranty,
- a credit memo will be issued and mailed to you for your records.



# SAFETY INFORMATION BEFORE CHOOSING AND USING

SERIOUS INJURY, DEATH AND DESTRUCTION OF PROPERTY can result from improper selection or improper use of products described in this catalog. Sin has no control over the number and variety of applications for which its products may be purchased or the conditions under which they may be use liability on any claim, whether in contract, tort (including negligence), or otherwise, for any loss or damage shall in no case exceed the price paid for p part thereof which give rise to claim. However, the general information contained herein shall allow the customer to select and assume all responsibility and fitness for specific applications. As always, COXREELS technical assistance and support is available for your convenience.



# **WARNING** - USER RESPONSIBILITIES

The customer, installer, and endusers shall, through analysis and testing, assume sole responsibility in making the final selection of reels and accessories. Furthermore, these parties shall hold COXREELS harmless for all liability, claims, suits, and expenses incurred. These parties shall ensure training, performance, endurance, routine inspections, maintenance, safety precautions and warnings regarding the application are enforced at all times. COXREELS is not responsible for use of products in excess of rated and recommended capacities, design functions, or abnormal conditions.



# **CAUTION** - PROPER SELECTION OF ACCESSORIES

Coxreels offers a wide variety of accessory items and optional features for its reels. It is the sole responsibility of the customer, installer, and end users to ensure that the proper items and features have been selected to fit the application. Consult with Coxreels technical support for available accessories and optional features which will help you to keep your product safe in its environment. These items may include mounting brackets, guards, guides, and electrical components.



# **WARNING** - FOLLOW INSTRUCTIONS

The customer, installer, and end users shall ensure that all potential users of these products receive continual training and access to all relevant product manuals and safety instructions. This information should be thoroughly reviewed prior to installation, stored and reviewed continually during use of the product. Coxreels assumes no responsibility for fitness of installation and continued use in specific applications. Any overhead installations should be such that the reel is not supported solely by bolts under tension. A safety chain or cable is necessary to eliminate potential for damage or personal injury.



## **IMPORTANT** - FOLLOW GOOD MAINTENANCE PRACTICES

When receiving your products, establish a program for inspection, testing, and periodic replacement of worn items depending on factors such as; severity of application, frequency of equipment use, and past performance indicators. Use only properly trained persons to perform these duties. Update training periodically. **Document** the maintenance, inspections, and testing of products. **Never allow** an improperly functioning reel or accessory product to be put into use.

Documented inspections shall include in part, pressurized units, swivel joints, hose, hose fittings, cable, mounting hardware, roller guides and any such moving parts. Never allow the use of hoses or cables other than what is intended in the design of the reel. Changes in diameter, weight, length, or flexibility can affect the function and may cause damage or personal injury. Consult specific product manuals, or factory, with any questions regarding proper maintenance practices.

The use of any replacement components other than those provided by Coxreels is prohibited. Coxreels shall be held harmless from any improper selection of such components which may affect function and overall safety of the product.

NOTE: All designs, specifications, and dimensional data contained in this book are subject to change without notice. No additional warranties, express or implied, including warranties of merchantability for fitness for a particular purpose, are created by the descriptions and depictions of the products on in this book.



# PROP 65

All reels will carry the following warning.

Parts and components will carry warning labels relative to the respective materials used.

For more information see http://www.coxreels.com/ prop65.html



# WARNING

This product can expose you to chemicals including nickel, which are known to the State of California to cause cancer, and chemicals including chromium, which are known to the State of California to cause birth defects or other reproductive harm.

For more information: www.P65Warnings.ca.gov/produc





# **INDUSTRY CATALOGS -**


















# **PRODUCT CATALOGS -**



















# **CORPORATE HEADQUARTERS:**

Tempe, Arizona USA

P: 480.820.6396 F: 480.820.5132

Toll Free: 800.COX.REEL

www.coxreels.com info@coxreels.com

# INTERNATIONAL:

EUROPE / MIDDLE EAST / AFRICA

P: +44 (0) 1536 464 990 F: +44 (0) 1536 464 999

www.crireels.com sales@crireels.com



**AUTOMOTIVE REELS CATALOG**