# HOSE, CORD & CABLE REELS



**INDUSTRY CATALOG** 

# AG & PEST CONTROL REELS

# IT'S NOT JUST A LABEL, **T'S A BADGE OF HONOR**

Hose reels are essential components in industrial cleaning applications. Reels are the best choice for high pressure hose management solution in the power washing industry as they are used to neatly store and efficiently handle hoses on pressure washer units, adding convenience while routinely spraying and cleaning properties and equipment.

### The Recognized Industry Leader

Coxreels is wholesale-only since 1923. Our product is made to high standards, supplying industrial grade product to distributors and OEMs worldwide. We are recognized as the leader in the reeling industry. We have been providing the most complete and diverse line of hose, cord, and cable reels for 10 decades!

## The Most Complete Line of AG & Pest Control Reels in the Market

Our hose reels are innovatively designed and built to withstand the demanding worksite environments, chemicals, and heavy spraying where pest infestations are found; such

> as indoor and outdoor settings anywhere from homes, buildings, warehouses and facilities; to gardens, golf courses, agricultural farms, plantations and more. Also in farms, forestry services, landscape development and grounds maintenance, golf courses, and turf care. We understand that you take pride in growing and

cultivating crops and livestock while protecting it and controling the pest. We are equally as proud in the durability and reliability of our reels to help you accomplish those goals.

#### Proven reeling solutions to AG & Pest Control needs!

Coxreels® has the broadest, most complete line of reels, perfectly suited to help you get the job done - efficiently and effectively. We got you covered!

- Pest Control (Insect or Mammals)
- Chemical Spraying
- Inspect Buildings, Dwellings, and Grounds
   High-Flow Watering
- Agricultural Pest Control Spraying
  - Lawn Spraying
  - Skid Sprayer Units
  - Washdown / Pressure Washing
- General Landscaping Farming / Ranching
- Hydro Seeding
- Livestock Care
- Turf Care
- Fueling / DEF

Our versatile and wide reel selection handles various capacities and comes in different sizes to suit any agricultural or pest control requirement. Our standard reeling devices suggested in this catalog are already specified to meet the needs of the ag & pest control market. Coxreels also has the engineering power to design and build custom reels, so please consult the factory if you cannot locate a reel that will work with your equipment, we will be happy to assist you with a solution.

# VALUE THE DIFFERENCE... Make COXREELS your reel choice!



COXREE

www.coxreels.com • 1.800.COX.REEL



# **PROFESSIONAL GRADE FEATURES**

# A HIGHER LEVEL OF STANDARDS



**CPC™ POWDER COAT** Our blue powder coat finish is long lasting, chip resistant & rust inhibiting



External fluid path, machined from solid brass, full flow, swivel for simple seal maintenance



STEEL AXLE 1" solid steel axle & lubricated bearings for extra strength & durability. Not a hollow tube & no fluid travels through it



#### **USA MADE, QUALITY** & SUPPORT

We take great pride in designing, building & supplying the world's finest reels made right here in the U.S.A.



STEEL CONSTRUCTION construction provides superior strenght and







**EZ-COIL® SERIES** A patented safety system that retracts up to 80% slower than conventional reels



**CARTRIDGE MOTOR** Enclosed factory tuned & matched cartridge style motor for safe & easy replacement



LOW PROFILE RISER Low profile riser with open drum slot allows for smooth even hose wraps that will not pinch or bind your hose. NO HUMP!



#### ALL WELDED STEEL "A" FRAME

All welded steel "A" frame for strength & durability. NOT BOLTED!





High-Quality steel

durability for heavy-duty

applications in commercial and industrial settings

**2 YEAR WARRANTY** Coxreels proudly stands behind our reels as they are built to last!

FOLLOW US


AGRICULTURAL | PEST CONTROL



Coxreels is committed to providing our customers with the ultimate online experience as they navigate through the most complete and diverse line of hose, cord, and cable reels.

We hope that you enjoy the fresh look and feel of our updated website and find that this portal serves as a valuable resource for you!

0



www.coxreels.com • 1.800.COX.REEL

**COMPACT & PORTABLE HAND CRANK HOSE REELS** 

COXREELS® 100 Series hand crank hose reels are lightweight, compact, versatile reels that perform at working pressures up to 4,000 PSI. Save time and effort while increasing the safety of your work environment. The sturdy "U" shaped frame and all steel construction make this one tough little reel. CM Series "Caddy Mount" and DM Series "Dolly Mount" hand crank hose reels offer compact portability for long lengths of hose. Eliminate the task of manually coiling and uncoiling hose

4,000 PSI

MODEL

112.3.50.BVXX

14<sup>1</sup>/2"W x 13"H x 12"L

Shipping weight: 15 lbs.

112-3-100-BVXX

181/4"W x 13"H x 12"L

Shipping weight: 19 lbs.

112-3-150-BVXX

233/4"W x 13"H x 12"L

Shipping weight: 21 lbs

117-3-250-BVXX

181/4"W x 18"H x 17"l

Shipping weight: 30 lbs.

117-3-400-BVXX

223/4"W x 18"H x 17"L

Shipping weight: 33 lbs.

117-3-550-BVXX

281/4"W x 18"H x 17"L

Shipping weight: 35 lbs.

and easily transport it to the job site on wheels.

3/8" I.D.

CAPACITY

50'

(85 ft. of 1/4" hose)

100'

(150 ft. of 1/4" hose)

150'

(225 ft. of 1/4" hose)

250'

(350 ft. of 1/4" hose)

400'

(550 ft. of 1/4" hose

550'

(800 ft, of 1/4" hose)



**100 SERIES** 

**100 SERIES** :: REEL SPECIFICATIONS

#### SWIVEL

318 1.0.

- Fluid path with machined from solid brass 90° full-flow NPT swivel inlet
- Swivel Seals: VITON<sup>®</sup> Optimum for pesticide and agriculture (available in NITRILE & EPDM)

#### DESIGN & STRUCTURE

- · Professional grade, compact & lightweight design
- · Open drum design for no hassle hose wrap
- · Solid one piece, heavy gauge steel "U" shaped frame
- · Adiustable tension brake to prevent "free-wheeling"
- during operation, transport or storage
- 51/2" Drum "Ø"
- · Direct hand crank rewind



# DM SERIES MOUNTING CART FRAME DOLLY MOUNT

- High quality three piece 1<sup>1</sup>/4" steel tube frame structure
- Solid 8" rubber tires for easy transport
- Rubber front feet prevent reel from slipping forward
- · Removable handle allow for compact storage

To order a 112-3-250 with dolly mount, simply suffix the option -DM to the model number Example: 112-3-250-DM

#### ADD ROLLERS"

4-way enclosed pinch-proof stainless steel rollers are 1 in diameter supported by powder coated steel brackets. Weight: Add 10 lbs. to reel weight.

Change suffix to -BVCX Example: 112-3-250-BVCX

# STRENGTHEN DRUM WITH BRAWNY OPTION

The Brawny feature closes the drum opening, increasing the drum strength to resist potential damage from hose constriction under increased or pulsing pressure usage.

Add preffix -BR to the model number Example: BR-112-3-250-BVXX

#### UPGRADE TO STAINLESS STEEL SWIVEL

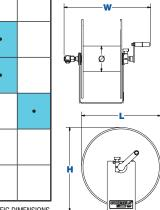
Based on the upgraded medium pressure swivel, the stain-less steel swivel is machined from solid 316 stainless steel and features increased wall thicknesses with upgraded seals and backup rings Change suffix second letter to G to the model number Example: 112-3-250-BGXX

WARNING: Cancer and reproductive Harm - See page 19 for more information - www.P65Warning.ca.gov





SODO PS



VISIT: WWW.COXREELS.COM/TECH-SUPPORT FOR SPECIFIC DIMENSIONS

# MOUNTING TUBE FRAME GADDY MOUNT

- High quality one piece 1" steel tube frame structure
- Hose Control bar prevents hose from slipping off the discs
- Base has holes for temporary or permanent installation

To order a 112-3-250 with caddy mount, simply suffix the option -CM to the model number Example: 112-3-250-CM

#### UPGRADE TO ALL STAINLESS STEEL

Upgrade to a 1/2" model. Non-corrosive external fluid path with machined from high quality stainless steel 90° full-flow NPT swivel inlet. Electro-polished stainless steel finish. Swivel seals available in NITRILE Non-Toxic Food Grade Grease.

Add suffix -SS and change B for S to the model number

Example: 112-4-75-SS-SVXX Not all parts are Stainless Steel

#### ADD PINLOCK

The spring-loaded lock pin assembly is designed to lock & secure the reel, even in mobile conditions over rough terrain.

Add suffix -XXP to the end Example: 112-3-250-BVXX-XXP

#### UPGRADE TO STAINLESS STEEL FLUID PATH ////

This options uses the same swivel as described in the stainless steel swivel upgrade and couples it to a upgraded 304 stainless steel plumbing axle to improve the corrosion resistance of the entire fluid path.

Change suffix second letter to B to the model number Example: 112-3-250-BBXX



# AGRICULTURAL | PEST CONTROL

www.coxreels.com • 1.800.COX.REEL

HAND CRANK





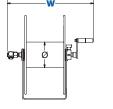
CM SERIES

ŝ



COXREELS® 100 Series hand crank hose reels are lightweight, compact, versatile reels that perform at working pressures up to 4,000 PSI. Save time and effort while increasing the safety of your work environment. The sturdy "U" shaped frame and all steel construction make this one tough little reel. CM Series "Caddy Mount" and DM Series "Dolly Mount" hand crank hose reels offer compact portability for long lengths of hose. Eliminate the task of manually coiling and uncoiling hose and easily transport it to the job site on wheels.

<b>1/2<sup>III</sup> I.D.</b> <sup>7</sup> /8" 0.D. Hose	4,000 PSI	
CAPACITY	MODEL	
<b>75'</b> (100 ft. of <sup>3</sup> /8" hose)	<b>112-4-75-BVXX</b> 23 <sup>3</sup> /4"W x 13"H x 12"L Shipping weight: 21 lbs.	
<b>225'</b> (315 ft. of <sup>3</sup> /8" hose)	<b>117-4-225-BVXX</b> 223/4"W x 18"H x 17"L Shipping weight: 19 lbs.	
<b>350'</b> (450 ft. of <sup>3</sup> /8" hose)	<b>117-4-350-BVXX</b> 28 <sup>1</sup> /4"W x 18"H x 17"L Shipping weight: 21 lbs.	







## DM SERIES MOUNTING CART FRAME DOLLY MOUNT

- High quality three piece 11/4" steel tube frame structure
- Solid 8" rubber tires for easy transport · Rubber front feet prevent reel from slipping
- forward · Removable handle allow for compact storage

To order a 117-4-225 with dolly mount, simply

suffix the option -DM to the model number Example: 117-4-225-DM

#### ADD ROLLERS

4-way enclosed pinch-proof stainless steel rollers are 1 in diameter supported by powder coated steel brackets. Weight: Add 10 lbs. to reel weight.

Change suffix to -BVCX Example: 117-4-225-BVCX

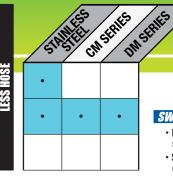
# STRENGTHEN DRUM WITH BRAWNY OPTION

The Brawny feature closes the drum opening, increasing the drum strength to resist potential damage from hose constriction under increased or pulsing pressure usage.

Add preffix -BR to the model number Example: BR-117-4-225-BVXX

# UPGRADE TO STAINLESS STEEL SWIVEL Based on the upgraded medium pressure swivel, the stain-less steel swivel is machined from solid 316 stainless steel and features increased wall thicknesses with upgraded seals

and backup rings Change suffix second letter to G to the model number Example: 117-4-225-BGXX



VISIT: WWW COXBEELS COM/TECH-SUPPORT FOR SPECIFIC DIMENSIONS

#### **100 SERIES** :: REEL SPECIFICATIONS

COXREELS

- Fluid path with machined from solid brass 90° full-flow NPT swivel inlet
- Swivel Seals: VITON® Optimum for pesticide and agriculture (available in NITRILE & EPDM)

#### DESIGN & STRUCTURE

SWIVEL

- · Professional grade, compact & lightweight design
- · Open drum design for no hassle hose wrap
- · Solid one piece, heavy gauge steel "U" shaped frame
- Adjustable tension brake to prevent "free-wheeling" during operation, transport or storage
- 51/2" Drum "Ø"
- Direct hand crank rewind

# CM SERIES

MOUNTING TUBE FRAME CADDY MOUNT

- High quality one piece 1" steel tube frame structure
- Hose Control bar prevents hose from slipping off the discs
- Base has holes for temporary or permanent installation

To order a 117-4-225 with caddy mount, simply suffix the option -CM to the model number Example: 117-4-225-CM

#### UPGRADE TO ALL STAINLESS STEEL

Non-corrosive external fluid path with machined from high quality stainless steel 90° full-flow NPT swivel inlet. available in NITRILE Non-Toxic Food Grade Grease.

Add suffix -SS and change B for S to the model number Example: 117-4-225-SS-SVXX Not all parts are Stainless Steel

#### ADD PINLOCK

The spring-loaded lock pin assembly is designed to lock & secure the reel, even in mobile conditions over rough terrain.

Add suffix -XXP to the end Example: 117-4-225-BVXX-XXP



# UPGRADE TO STAINLESS STEEL FLUID PATH ////

This options uses the same swivel as described in the stainless steel swivel upgrade and couples it to a upgraded 304 stainless steel plumbing axle to improve the corrosion resistance of the entire fluid path.

Change suffix second letter to B to the model number Example: 117-4-225-BBXX

WARNING: Cancer and reproductive Harm - See page 19 for more information - www.P65Warning.ca.gov



# AGRICULTURAL | PEST CONTROL



HAND CRANK & MOTOR DRIVEN HOSE REELS



COXREELS

Fluid path with machined from solid brass 90° full-flow NPT

Swivel Seals: VITON® - Optimum for pesticide and agriculture

· All welded steel "A" frame construction for superior

Adjustable tension brake to prevent "free-wheeling"

· Long-handled locking pin to secure reel from rotation

· Solid steel direct hand crank with smooth round handle

Exclusive low profile outlet riser & open drum slot design

· Permanently lubricated self-aligning pillow block bearings

**1125 SERIES** :: REEL SPECIFICATIONS

(available in NITRILE & EPDM)

for flat smooth hose wrap

during transport or storage

for trouble-free & smooth rotation

DESIGN & STRUCTURE

reel structure

during operation

• 61/4" Drum - "Ø"

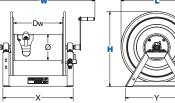
SWIVEL

swivel inlet

COXREELS® 1125 Series hand crank and motorized hose reels have the features demanded by industry professionals. The industry preferred design features a sturdy one piece all welded "A" frame base, low profile outlet riser and open drum slot design provides a non-crimping, flat smooth hose wrap.

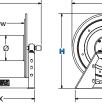
<b>1/2<sup>11</sup> I.D.</b> 7/8" O.D. Hose		3,0	00 PSI		
CAPACITY	MODEL	Dw	Elec. Motor WxH	Air Motor WxH	Stainless Steel
<b>100'</b> (140 ft. of <sup>3</sup> ⁄8" hose)	<b>1125-4-100-BVXX</b> 19 <sup>1</sup> ⁄2"W x 183⁄4"H x 175⁄8"L Shipping weight: 36 lbs.	6"	19 <sup>3</sup> ⁄4"x19 <sup>1</sup> ⁄4"	17"x19 <sup>1</sup> ⁄4"	•
<b>200'</b> (300 ft. of <sup>3</sup> ⁄8" hose)	<b>1125-4-200-BVXX</b> 251/2"W x 183/4"H x 175/8"L Shipping weight: 39 lbs.	12"	253⁄4"x191⁄4"	23"x19 <sup>1</sup> /4"	•
<b>325'</b> (450ft. of <sup>3</sup> /8" hose)	<b>1125-4-325-BVXX</b> 311⁄2"W x 183⁄4"H x 175⁄8"L Shipping weight: 48 lbs.	18"	313⁄4"x191⁄4"	29"x19 <sup>1</sup> /4"	
<b>450'</b> (625 ft. of <sup>3</sup> ⁄8" hose)	<b>1125-4-450-BVXX</b> 37 <sup>1</sup> /2"W x 18 <sup>3</sup> /4"H x 17 <sup>5</sup> /8"L Shipping weight: 52 lbs.	24"	37 <sup>3</sup> ⁄4"x19 <sup>1</sup> ⁄4"	35"x19 <sup>1</sup> /4"	
<b>500'</b> (700 ft. of <sup>3</sup> /8" hose)	<b>1125-4-500-BVXX</b> 41 <sup>1</sup> /2"W x 183/4"H x 175/8"L Shipping weight: 58 lbs.	28"	41 <sup>3</sup> ⁄4"x19 <sup>1</sup> ⁄4"	39"x19 <sup>1</sup> ⁄4"	

1125 Series



1125 Motorized Series

œ





5.000 PS

#### 5,000 PSI HIGH PRESSURE MODELS

Upgrade to 5000 PSI with a steel ball bearing swivel. Machined from high strength steel and nickel plated for corrosion resistance, the ball bearing swivel features maximum flow and enhanced load bearing capabilities. Swivel Seals: AFLAS (Also available with VITON® seals adding suffix -BVXX) Change prefix to -HP

Example: HP1125-4-200

#### MOTORIZE THE REWIND OF YOUR REEL

Featuring a direct gear drive, the 1125 Series drive system is more dependable and maintenance free than a chain and sprocket. A solid steel ring gear is directly welded to the side of the disc for added rigidity and strength. Choose from several motor options shown in the table below.

Add the suffix letter after the hose capacity in the model number Example: 1125-4-200-E-BVXX

		Example. 1120-4-200-	
SUFFIX	ТҮРЕ	DESCRIPTION	ADD ON LBS
Α	AIR - 4 VANE	ALUMINUM BODY AIR MOTOR	8
AB	AIR - 6 VANE	CAST IRON AIR MOTOR	8
C	FRONT HAND CRANK	BEVEL GEARED CRANK	3
E	12 V DC, <sup>1</sup> /3 HP	REVERSIBLE	13
ED	12 V DC, 1/2 HP EXP.	EXPLOSION PROOF, REVERSIBLE	26
EF	24 V DC, <sup>1</sup> /3 HP	REVERSIBLE	13
EB	24 V DC, 1/2 HP EXP.	EXPLOSION PROOF, REVERSIBLE	26
EA	115 V AC, 1/2 HP EXP.	EXPLOSION PROOF REVERSIBLE AC RECTIFIED	26
EJ	230 V AC, 1/2 HP EXP.	EXPLOSION PROOF REVERSIBLE AC RECTIFIED	26
Н	HYDRAULIC	END PORTED 9/16-18 UNF	6
			0050000050

SEE PAGE 18 FOR ADDITIONAL MOTOR ACCESSORIES





# 4,000 PSI

MEDIUM PRESSURE MODELS Upgrade to 4000 PSI with Coxreels Medium pressure swivel. Precision machined from solid brass, the swivel features upgraded wall thickness and upgraded seals and backup rings

Change prefix to -MP

Example: MP1125-4-200-BVXX



#### UPGRADE TO ALL STAINLESS STEEL Non-corrosive external fluid path with machined from high quality stainless steel 90° full-flow NPT swivel inlet. Electro-polished stainless steel finish "SS" or Standard unpolished "SP". Swivel seals available in NITRILE Non-

Toxic Food Grade Grease. Add suffix -SS and change B for S to the model number

Example: 1125-4-200-SS-SVXX \* Not all parts are Stainless Steel

UPGRADE'TO STAINLESS STEEL 

STAINLESS STEEL SWIVEL (4000 PSI): Based on the upgraded medium pressure swivel, the stainless steel swivel is machined from solid 316 stainless steel and features increased wall thicknesses with upgraded seals and backup rings Change suffix second letter to G on the model number

Example: 1125-4-200-BGXX

STAINLESS STEEL FLUID PATH: This options uses the same swivel as described in the stainless steel swivel upgrade and couples it to a upgraded 304 stainless steel plumbing axle to improve the corrosion resistance of the entire fluid path.

Change suffix second letter to B on the model number Example: 1125-4-200-BBXX

WARNING: Cancer and reproductive Harm - See page 19 for more information - www.P65Warning.ca.gov



MOTORIZED







5,00 PSI

#### ADD 4-WAY ROLLERS ////

4-way enclosed pinch-proof stainless steel rollers are 1 in diameter supported by powder coated steel brackets. Weight: Add 10 lbs. to reel weight.

> For TOP Roller Change suffix to -BECX Example: 1125-4-200-BVCX

For BOTTOM Roller Change suffix to -BEFX Example: 1125-4-200-**BVFX** 



#### ADD 3-WAY ROLLERS / ////

3-way open spool roller assembly with 1.5 chrome-plated machined steel spools & 1.5 stainless steel tubing bottom roller & powder coated steel brackets. Weight: Add 14 lbs. to reel weight.

> For TOP Roller Change suffix to -BVEX Example: 1125-4-200-BVEX

For BOTTOM Roller Change suffix to -BVHX Example: 1125-4-200-BVHX



#### ADD HIGH TEMP DRAG BRAKE /////

High temperature drag brake utilizes a metal band brake with Teflon PBI-Polyamide Glass Blend friction material to improve brake performance up to 600 F max.

To order ask for accessory:

7429-1-4



#### the drum that can be caused by hose pressure. The center drum has been thickened from 16GA to 14GA. For 3,000 PSI models add prefix BX Example: **BX**1125-4-200-BVXX

STRENGTHEN DRUM WITH BRAWNY OPTION

bowing. Prevents deformations & eventual crushing of

10 Gauge plates welded into each disc to keep them from

For 5,000 PSI models add prefix BH Example: BH1125-4-200-BVXX

#### ADD PINLOCK TO MOTORIZED MODELS

The spring-loaded lock pin assembly is designed to lock & secure the reel, even in mobile conditions over rough terrain.

Add suffix -XXP to the end Example: 1125-4-200-A-BVXX-XXP



#### PROTECT YOUR REEL WITH GEAR GUARDS //

For motorized models. Guards beveled gears or chain & sprocket from dirt and foreign matter, while also protecting operator from injury.

Add suffix -G after Motor suffix Example: 1125-4-200-AG-BVXX

## **OPTIONAL MODEL UPGRADE & ADDITIONS**

HOSE GUIDE	<i></i>	PART NO.	1125 SERIE	S STACKING BRACKET	PART NO.
	Pivoting Hose Guide Heavy gauge powder coated steel arm & pivot mount w/5 locking	15733 Bottom Return			
Q # #	positions. Stainless steel enclosed 4-way roller system & zinc plated axle for non-corrosive performance. Specify drum width. (For motor options E & ED only). Weight: 17 lbs.	<b>15732</b> Top Return		Top Rewind Stack your 1125 Series reels for double the storage in the same wor area. Powder coated crinkle black, steel	7480
1	Sliding Hose Guide 4-way, solid black delrin roller assembly, smooth tapered handle, non-corrosive zinc plated solid rods, heavy gauge "CPC" powder coated steel framing. Specify drum width. Weight: 8 lbs.	15734		construction. Weight 6 lbs.	1400
MODEL UPG	RADES	PART NO.		n as the suffix to the part number 200 reel drum width is <b>12</b> ". Order part number: 7480- <b>12</b>	
& ADDIT	& ADDITIONS		PORTABLE	HOSE REEL CART	PART NO.
	Wand Holder		$\bigcap$		<b>PR-1125-6</b> 1125-4-100
	<ul> <li>Lightweight aluminum construction with black CPC™ powder finish.</li> <li>24" long with a 1.6" diameter, ideal to store pressure washing guns &amp; other spraying devices.</li> <li>Left, right, front &amp; rear sides mount configuration.</li> </ul>	15735		Portable Cart Steel round handle detaches for compact storage. Steel front legs with rubber feet prevent sliding. High grade ball bearings with hardened cup. <sup>1</sup> /s <sup>4</sup> diameter steel axie. Solid 8" rubber tires. For 8" semi-pneumatic tires order model with prefix PRP. Weight: 17 lbs.	PRP-1125-6 1125-4-100
COVINEL N			har		<b>PR-1125-12</b> 1125-4-200
	-				<b>PRP-1125-12</b> 1125-4-200
V	<ul> <li>Hose Strain Relief Kit</li> <li>Allows the hose to be secured against the drum.</li> <li>The clamp provides a strain relief when the hose is fully extended from the reel.</li> <li>Allow the hose to be routed between the riser connection &amp; the hose clamp with a proper bend radius.</li> </ul>	HSRK-050		Carry Handles Easily bolts to "A" frame making the reel portable. 1" tube steel construction. Powder coated crinkle black. Weight: 8 lbs.	PR-1125-HC

WARNING: Cancer and reproductive Harm – See page 19 for more information – www.P65Warning.ca.gov

MOTORIZED



**1125 SERIES** HAND CRANK & MOTOR DRIVEN HOSE REELS



**1125 SERIES** :: REEL SPECIFICATIONS

#### SWIVEL

- Fluid path with machined from solid brass 90° full-flow NPT swivel inlet
- Swivel Seals: VITON  $^{\otimes}$  Optimum for pesticide and agriculture (available in NITRILE & EPDM)

#### DESIGN & STRUCTURE

- All welded steel "A" frame construction for superior reel structure
- Exclusive low profile outlet riser & open drum slot design for flat smooth hose wrap
- Permanently lubricated self-aligning pillow block bearings for trouble-free & smooth rotation
- Adjustable tension brake to prevent "free-wheeling" during operation
- Long-handled locking pin to secure reel from rotation during transport or storage
- 61/4" Drum "Ø"
- · Solid steel direct hand crank with smooth round handle

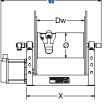
# **COXREELS®** 1125 Series hand crank and motorized hose reels have the features demanded by industry professionals. The industry preferred design features a sturdy one piece all welded "A" frame base, low profile outlet riser and open drum slot design provides a non-crimping, flat smooth hose wrap.

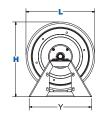
<b>3/4" I.D.</b>		3,0	00 PSI		
CAPACITY	MODEL	Dw	Elec. Motor WxH	Air Motor WxH	Stainless Steel
<b>50'</b> (100ft. of <sup>1</sup> /2" hose)	<b>1125-5-50-BVXX</b> 20¾"W x 18¾"H x 175⁄%"L Shipping weight: 38 lbs.	6"	20"x191⁄4"	173⁄8"x191⁄4"	
<b>100'</b> (200 ft. of <sup>1</sup> /2" hose)	<b>1125-5-100-BVXX</b> 263⁄4"W x 183⁄4"H x 175⁄6"L Shipping weight: 42 lbs.	12"	26"x19 <sup>1</sup> /4"	23 <sup>3</sup> ⁄8"x19 <sup>1</sup> ⁄4"	•
<b>175'</b> (325ft. of <sup>1</sup> /2" hose)	<b>1125-5-175-BVXX</b> 323⁄4"W x 183⁄4"H x 175⁄6"L Shipping weight: 50 lbs.	18"	32"x191⁄4"	293⁄8"x191⁄4"	
<b>200'</b> (450 ft. of <sup>1</sup> /2" hose)	<b>1125-5-200-BVXX</b> 383⁄4"W x 183⁄4"H x 175⁄6"L Shipping weight: 55 lbs.	24"	38"x19 <sup>1</sup> /4"	35¾"x19¼"	•
<b>250'</b> (500 ft. of 1/2" hose)	<b>1125-5-250-BVXX</b> 42¾"W x 18¾"H x 175%"L Shipping weight: 59 lbs.	28"	42"x19 <sup>1</sup> /4"	393⁄8"x191⁄4"	

VISIT: WWW.COXREELS.COM/TECH-SUPPORT FOR SPECIFIC DIMENSION

# 1125 Series

## 1125 Motorized Series





S SOO PS

#### MOTORIZE THE REWIND OF YOUR REEL

Featuring a direct gear drive, the 1125 Series drive system is more dependable and maintenance free than a chain and sprocket. A solid steel ring gear is directly welded to the side of the disc for added rigidity and strength. Choose from several motor options shown in the table below.

Add the suffix letter after the hose capacity in the model number Fxample: 1125-5-100-E-BVXX

SUFFIX	TYPE	DESCRIPTION	ADD ON LBS					
A	AIR - 4 VANE	ALUMINUM BODY AIR MOTOR	8					
AB	AIR - 6 VANE	CAST IRON AIR MOTOR	8					
С	FRONT HAND CRANK	BEVEL GEARED CRANK	3					
E	12 V DC, 1/3 HP	REVERSIBLE	13					
ED	12 V DC, 1/2 HP EXP.	EXPLOSION PROOF, REVERSIBLE	26					
EF	24 V DC, 1/3 HP	REVERSIBLE	13					
EB	24 V DC, 1/2 HP EXP.	EXPLOSION PROOF, REVERSIBLE	26					
EA	115 V AC, 1/2 HP EXP.	EXPLOSION PROOF REVERSIBLE AC RECTIFIED	26					
EJ	230 V AC, 1/2 HP EXP.	EXPLOSION PROOF REVERSIBLE AC RECTIFIED	26					
н	HYDRAULIC	END PORTED 9/16-18 UNF	6					
		SEE PAGE 18 FOR ADDITIONAL MOTOR A	CLESSUDIES					

SEE PAGE 18 FOR ADDITIONAL MOTOR ACCESSORIES



#### 4,500 PSI Might PRESSURE MODELS

Upgrade to 4,500 PSI with a steel ball bearing swivel. Machined from high strength steel and nickel plated for corrosion resistance, the ball bearing swivel features maximum flow and enhanced load bearing capabilities. Swivel Seals: AFLAS (Also available with VITON® seals adding suffix -BVXX)

Change prefix to -HP Example: HP1125-5-100

Non-corrosive high quality s Electro-polish

Non-corrosive external fluid path with machined from high quality stainless steel 90° full-flow NPT swivel inlet. Electro-polished stainless steel finish "SS" or Standard unpolished "SP". Swivel seals available in NITRILE Non-Toxic Food Grease.

Add suffix -SS and change B for S to the model number Example: 1125-5-100-SS-SVXX \*Not all parts are Stainless Steel

#### UPGRADE TO STAINLESS STEEL

STAINLESS STEEL SWIVEL (4000 PSI): Based on the upgraded medium pressure swivel, the stainless steel swivel is machined from solid 316 stainless steel and features increased wall thicknesses with upgraded seals and backup rings. Change suffix second letter to G on the model number

Example: 1125-5-100-BGXX

STAINLESS STEEL FLUID PATH: This options uses the same swivel as described in the stainless steel swivel upgrade and couples it to a upgraded 304 stainless steel plumbing axle to improve the corrosion resistance of the entire fluid path.

Change suffix second letter to B on the model number Example: 1125-5-100-BBXX

WARNING: Cancer and reproductive Harm – See page 19 for more information – www.P65Warning.ca.gov



# AGRICULTURAL | PEST CONTROL

MOTORIZED







A.500 PSI

ADD 4-WAY ROLLERS 7111

4-way enclosed pinch-proof stainless steel rollers are 1 in diameter supported by powder coated steel brackets. Weight: Add 10 lbs. to reel weight.

STRENGTHEN DRUM WITH BRAWNY OPTION

bowing. Prevents deformations & eventual crushing of

the drum that can be caused by hose pressure. The

center drum has been thickened from 16GA to 14GA.

For 3,000 PSI models add prefix BX

For 5,000 PSI models add prefix BH

10 Gauge plates welded into each disc to keep them from

Example: BX1125-5-100-BVXX

Example: BH1125-5-100-BVXX

For TOP Roller Change suffix to -BECX Example: 1125-5-100-**BVCX** 

For BOTTOM Roller Change suffix to -BEFX Example: 1125-5-100-**BVFX** 



#### ADD 3-WAY ROLLERS / ////

3-way open spool roller assembly with 1.5 chrome-plated machined steel spools & 1.5 stainless steel tubing bottom roller & powder coated steel brackets. Weight: Add 14 lbs. to reel weight.

> For TOP Roller Change suffix to -BVEX Example: 1125-5-100-BVEX

For BOTTOM Roller Change suffix to -BVHX Example: 1125-5-100-BVHX



#### ADD HIGH TEMP DRAG BRAKE /////

High temperature drag brake utilizes a metal band brake with Teflon PBI-Polyamide Glass Blend friction material to improve brake performance up to 600 F max.

To order ask for accessory:

7429-1-5



# ADD PINLOCK TO MOTORIZED MODELS

The spring-loaded lock pin assembly is designed to lock & secure the reel, even in mobile conditions over rough terrain.

Add suffix -XXP to the end Example: 1125-5-100-A-BVXX-XXP



#### PROTECT YOUR REEL WITH GEAR GUARDS //

For motorized models. Guards beveled gears or chain & sprocket from dirt and foreign matter, while also protecting operator from injury.

Add suffix -G after Motor suffix Example: 1125-5-100-AG-BVXX

# **OPTIONAL MODEL UPGRADE & ADDITIONS**

HOSE GUIDE	5	PART NO.	1125 SERIE	S STACKING BRACKET	PART NO.
Pivoting Hose Guide Heavy gauge powder coated steel arm & pivot mount w/		15733 Bottom Return			
	positions. Stainless steel enclosed 4-way roller system & zinc plated axle for non-corrosive performance. Specify drum width. (For motor options E & ED only). Weight: 17 lbs.	15732 Top Return		Top Rewind Stack your 1125 Series reels for double the storage in the same work	7480
	Sliding Hose Guide 4-way, solid black delrin roller assembly, smooth tapered handle, non-corrosive zinc plated solid rods, heavy gauge "CPC" powder coated steel framing. Specify drum width. Weight: 8 lbs.	15734		area. Powder coated crinkle black, steel construction. Weight 6 lbs.	7460
MODEL UPG	PADES			on as the suffix to the part number 200 reel drum width is <b>12</b> ". Order part number: 7480- <b>12</b>	
& ADDIT		PART NO.	PORTABLE	HOSE REEL CART	PART NO.
	Wand Holder - Lightweight aluminum construction with black CPC™ powder finish. - 24" long with a 1.6" diameter, ideal to store pressure washing guns & other spraying devices. - Left, right, front & rear sides mount configuration.	15735		Portable Cart Steel round handle detaches for compact storage. Steel front legs with rubber feet prevent sliding. High grade ball bearings with hardened cup. <sup>1</sup> / <sup>4</sup> diameter steel ake. Solid 8" rubber tires. For 8" semi-pneumatic tires order model with prefix PRP. Weight: 17 lbs.	<b>PR-1125-6</b> 1125-5-50
Ņ	Hose Strain Relief Kit - Allows the hose to be secured against the drum. - The clamp provides a strain relief when the hose is fully extended from the reel. - Allow the hose to be routed between the riser connection & the hose clamp with a proper bend radius.	HSRK-075		Carry Handles Easily bolts to "A" frame making the reel portable. 1" tube steel construction. Powder coated crinkle black. Weight: 8 lbs.	PR-1125-HC

WARNING: Cancer and reproductive Harm – See page 19 for more information – www.P65Warning.ca.gov /

9

MOTORIZED



**1125 SERIES** HAND CRANK & MOTOR DRIVEN HOSE REELS



#### **1125 SERIES** :: REEL SPECIFICATIONS

#### SWIVEL

- External 90° full-flow NPT swivel with electroless nickel plated steel inlet
- $\bullet$  Swivel Seals: VITON  $^{\otimes}$  Optimum for pesticide and agriculture (available in NITRILE)

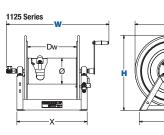
#### DESIGN & STRUCTURE


- All welded steel "A" frame construction for superior reel structure
- Exclusive low profile outlet riser & open drum slot design for flat smooth hose wrap
- Permanently lubricated self-aligning pillow block bearings for trouble-free & smooth rotation
- Adjustable tension brake to prevent "free-wheeling" during operation
- Long-handled locking pin to secure reel from rotation during transport or storage
- 81/4" Drum "Ø"
- · Solid steel direct hand crank with smooth round handle

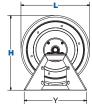


	<b>.</b> 5" 0.D.		3,0	DO PSI		
	CAPACITY	MODEL	Dw	Elec. Motor WxH	Air Motor WxH	
(50)	<b>35'</b> ft. of <sup>3</sup> ⁄4" hose)	<b>1125-6-35-BVXX</b> 26"W x 18 <sup>1</sup> /2"H x 17 <sup>5</sup> /8"L	91⁄2"	23 <sup>7</sup> ⁄8"x19 <sup>1</sup> ⁄8"	22 <sup>1</sup> /4"x19 <sup>1</sup> /8"	
	<b>50'</b> ft. of <sup>3</sup> /4" hose)	Shipping weight: 50 lbs. <b>1125-6-50-BVXX</b> 32"W x 18 <sup>1</sup> /2"H x 175/8"L Shipping weight: 55 lbs.	151⁄2"	297⁄8"x191⁄8"	281⁄4"x191⁄8"	LESS HOSE
(120	<b>75'</b> Oft. of <sup>3</sup> ⁄4" hose)	<b>1125-6-75-BVXX</b> 381/2"W x 181/2"H x 175/8"L Shipping weight: 62 lbs.	22"	36¾"x19½"	34 <sup>3</sup> ⁄4"x19 <sup>1</sup> ⁄8"	
(150	<b>100'</b> ) ft. of <sup>3</sup> /4" hose)	<b>1125-6-100-BVXX</b> 44 <sup>1</sup> /2"W x 18 <sup>1</sup> /2"H x 17 <sup>5</sup> /8"L Shipping weight: 55 lbs.	28"	423/8"x191/8"	40¾"x191⁄8"	

VISIT: WWW.COXREELS.COM/TECH-SUPPORT FOR SPECIFIC DIMENSIONS







3.000 PS



#### UPGRADE'TO STAINLESS STEEL

STAINLESS STEEL CAPTIVE BEARING SWIVEL: Featuring heavy duty ball bearings for smooth rotation and increased side load capabilities, the stainless steel swivel is machined from solid 304 stainless steel for increased corrosion resistance.

Swivel Seals: VITON® (Also available with AFLAS seals adding suffix -BJXX)

Change suffix second letter to G on the model number Example: 1125-6-100-BGXX

STAINLESS STEEL FLUID PATH: This options uses the same swivel as described in the stainless steel captive bearing swivel upgrade and couples it to a upgraded 304 stainless steel plumbing axle to improve the corrosion resistance of the entire fluid path.

Swivel Seals: VITON  $\ensuremath{\textcircled{\sc virtual}}$  (Also available with AFLAS seals adding suffix -BAXX)

Change suffix second letter to B on the model number Example: 1125-6-100-BBXX



#### MOTORIZE THE REWIND OF YOUR REEL

Featuring a direct gear drive, the 1125 Series drive system is more dependable and maintenance free than a chain and sprocket. A solid steel ring gear is directly welded to the side of the disc for added rigidity and strength. Choose from several motor options shown in the table below.

Add the suffix letter after the hose capacity in the model number Example: 1125-6-100-E-BVXX

		Example: 1125-6-100-	C-DVVV
SUFFIX	TYPE	DESCRIPTION	ADD ON LBS
A	AIR - 4 VANE	ALUMINUM BODY AIR MOTOR	8
AB	AIR - 6 VANE	CAST IRON AIR MOTOR	8
С	FRONT HAND CRANK	BEVEL GEARED CRANK	3
E	12 V DC, 1/3 HP	REVERSIBLE	13
ED	12 V DC, 1⁄2 HP EXP.	EXPLOSION PROOF, REVERSIBLE	26
EF	24 V DC, 1/3 HP	REVERSIBLE	13
EB	24 V DC, 1/2 HP EXP.	EXPLOSION PROOF, REVERSIBLE	26
EA	115 V AC, 1/2 HP EXP.	EXPLOSION PROOF REVERSIBLE AC RECTIFIED	26
EJ	230 V AC, 1/2 HP EXP.	EXPLOSION PROOF REVERSIBLE AC RECTIFIED	26
н	HYDRAULIC	END PORTED 9/16-18 UNF	6

SEE PAGE 18 FOR ADDITIONAL MOTOR ACCESSORIES

WARNING: Cancer and reproductive Harm - See page 19 for more information - www.P65Warning.ca.gov



AGRICULTURAL | PEST CONTROL





3,000 PSI

#### ADD 4-WAY ROLLERS ////

4-way enclosed pinch-proof stainless steel rollers are 1 in diameter supported by powder coated steel brackets. Weight: Add 10 lbs. to reel weight.

STRENGTHEN DRUM WITH BRAWNY OPTION

the drum that can be caused by hose pressure. The

center drum has been thickened from 16GA to 14GA.

For 3,000 PSI models add prefix BX

For 5,000 PSI models add prefix BH

10 Gauge plates welded into each disc to keep them from bowing. Prevents deformations & eventual crushing of

Example: BX1125-6-100-BVXX

Example: **BH**1125-6-100-BVXX

For TOP Roller Change suffix to -BECX Example: 1125-6-100-**BVCX** 

For BOTTOM Roller Change suffix to -BEFX Example: 1125-6-100-**BVFX** 



#### ADD 3-WAY ROLLERS / ////

3-way open spool roller assembly with 1.5 chrome-plated machined steel spools & 1.5 stainless steel tubing bottom roller & powder coated steel brackets. Weight: Add 14 lbs. to reel weight.

> For TOP Roller Change suffix to -BVEX Example: 1125-6-100-BVEX

For BOTTOM Roller Change suffix to -BVHX Example: 1125-6-100-BVHX



#### ADD HEAVY DUTY BAND BRAKE /////

Steel band lined with brake friction material. Tension is adjusted with a wing nut or a knob by hand (no tools required). Increase braking power and brake life; easier and more precise brake adjustment (control).

Add suffix -K after Motor suffix Example: 1125-6-100-AK-BVXX



# ADD PINLOCK TO MOTORIZED MODELS

The spring-loaded lock pin assembly is designed to lock & secure the reel, even in mobile conditions over rough terrain.

Add suffix -XXP to the end Example: 1125-6-100-A-BVXX-XXP



#### PROTECT YOUR REEL WITH GEAR GUARDS //

For motorized models. Guards beveled gears or chain & sprocket from dirt and foreign matter, while also protecting operator from injury.

Add suffix -G after Motor suffix Example: 1125-6-100-AG-BVXX

# **OPTIONAL MODEL UPGRADE & ADDITIONS**

HOSE GUIDE	ES	PART NO.	1125 SERIES STACKING BRACKET	Part No.
	Pivoting Hose Guide Heavy gauge powder coated steel arm & pivot mount w/5 locking	15733 Bottom Return		
a 🕴 🕴	positions. Stainless steel enclosed 4-way roller system & zinc plated axle for non-corrosive performance. Specify drum width. (For motor options E & ED only). Weight: 17 lbs.	15732 Top Return	Top Rewind Stack your 1125 Series reels for double the storage in the same work	7480
	Sliding Hose Guide 4-way, solid black delrin roller assembly, smooth tapered handle, non-corrosive zinc plated solid rods, heavy gauge "CPC" powder coated steel framing. Specify drum width. Weight: 8 lbs.	15734	area. Powder coated crinkle black, steel construction. Weight 6 lbs.	7400
	204050		*Add drum width dimension as the suffix to the part number EXAMPLE: An 1125-4-200 reel drum width is 12". Order part number: 7480-12	
MODEL UPG & ADDIT		PART NO.		
	<ul> <li>Wand Holder</li> <li>Lightweight aluminum construction with black CPC™ powder finish.</li> <li>24" long with a 1.6" diameter, ideal to store pressure washing guns &amp; other spraying devices.</li> <li>Left, right, front &amp; rear sides mount configuration.</li> </ul>	15735	Carry Handles	PART NO.
Ņ	Hose Strain Relief Kit - Allows the hose to be secured against the drum. - The clamp provides a strain relief when the hose is fully extended from the reel. - Allow the hose to be routed between the riser connection & the hose clamp with a proper bend radius.	HSRK-0100		





AGRICULTURAL | PEST CONTROL

MOTORIZED

HAND CRANK & MOTOR DRIVEN HOSE REELS

**COXREELS®** 1125 Series hand crank and motorized hose reels have the features demanded by industry professionals. The industry preferred design features a sturdy one piece all welded "A" frame base, low profile outlet riser and open drum slot design provides a non-crimping, flat

MODEL

1175-6-50

241/8"W x 261/8"H x 24"L

Shipping weight: 67 lbs. 1175-6-100

281/8"W x 261/8"H x 24"L

Shipping weight: 70 lbs.

1175-6-125

301/8"W x 261/8"H x 24"L

Shipping weight: 72 lbs.

1175-6-135

321/8"W x 261/8"H x 24"L

Shipping weight: 70 lbs.

1175-6-150

365/8"W x 261/8"H x 24"L

Shipping weight: 75 lbs.

1175-6-200

365/8"W x 22"H x 20"L

Shipping weight: 83 lbs.

VISIT: WWW.COXREELS.COM/TECH-SUPPORT FOR SPECIFIC DIMENSIONS





**1175 SERIES** 

#### **1175 SERIES ::** REEL SPECIFICATIONS

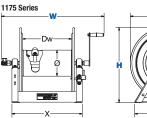
#### SWIVEL

1º 1.D.

- Nickel plated steel 90° full-flow NPT swivel inlet
- Swivel Seals: AFLAS® (available in VITON® add suffix -BVXX)

#### DESIGN & STRUCTURE

- All welded steel "A" frame construction for superior reel structure
- Exclusive low profile outlet riser & open drum slot design for flat smooth hose wrap
- Permanently lubricated self-aligning pillow block bearings for trouble-free & smooth rotation
- Adjustable tension brake to prevent "free-wheeling"
   during operation
- Long-handled locking pin to secure reel from rotation during transport or storage
- 10<sup>1</sup>/2" Drum "Ø"
- Solid steel direct hand crank with smooth round handle



smooth hose wrap.

1" J.D.

1<sup>7/</sup>16" O.D. Hos

CAPACITY

**50'** 

(100 ft, of 3/4" hose)

100'

(150 ft. of 3/4" hose)

125'

(200ft. of 3/4" hose)

135'

(175ft. of 3/4" hose)

150'

(250 ft. of 3/4" hose)

200'

(300 ft. of 3/4" hose)



#### UPGRADE TO ALL STAINLESS STEEL

Non-corrosive external fluid path with machined from high quality stainless steel 90° full-flow NPT swivel inlet. Electro-polished stainless steel finish "SS" or Standard unpolished "SP". Swivel seals available in NITRILE Non-Toxic Food Grade Grease and VITON®.

Add suffix -SS and change B for S to the model number Example: 1175-6-200-SS-SVXX \*Not all parts are Stainless Steel

#### UPGRADE'TO STAINLESS STEEL

STAINLESS STEEL CAPTIVE BEARING SWIVEL: Featuring heavy duty ball bearings for smooth rotation and increased side load capabilities, the stainless steel swivel is machined from solid 304 stainless steel for increased corrosion resistance. Swivel Seals: AFLAS (Available in VITON®, add suffix - BGXX)

Change suffix second letter to J on the model number Example: 1175-6-200-BJXX

STAINLESS STEEL FLUID PATH: This options uses the same swivel as described in the stainless steel captive bearing swivel upgrade and couples it to a upgraded 304 stainless steel plumbing axle to improve the corrosion resistance of the entire fluid path. Swivel Seals: AFLAS (Available in VITON®, add suffix - BBXX)

Change suffix second letter to A on the model number Example: 1175-6-200-BAXX



#### 1175 Series - Motorized

3,000 PSI

22"x261/8"

26"x261/8"

28"x261/8"

30"x26<sup>1</sup>/8"

341/2"x261/8"

341/2"x227/8"

Dw

71/2

111/2

131/2'

151/2"

20'

20

Air Motor

201/2"x261/8"

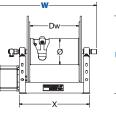
241/2"x261/8"

261/2"x261/8"

281/2"x261/8"

33"x261/8"

33"x227/8'





#### MOTORIZE THE REWIND OF YOUR REEL

Featuring a lubricated chain and a zinc plated steel sprocket, the 1175 Series drive system provides a smooth, continuous rewind on motorized reels. Choose from several motor options shown in the table below.

Add the suffix letter after the hose capacity in the model number Example: <u>1175-4-200-E</u>

SUFFIX	ТҮРЕ	DESCRIPTION	ADD ON LBS					
A	AIR - 4 VANE	ALUMINUM BODY AIR MOTOR	8					
AB	AIR - 6 VANE	CAST IRON AIR MOTOR	8					
С	FRONT HAND CRANK	BEVEL GEARED CRANK	3					
E	12 V DC, <sup>1</sup> /3 HP	REVERSIBLE	13					
ED	12 V DC, 1/2 HP EXP.	EXPLOSION PROOF, REVERSIBLE	26					
EF	24 V DC, 1⁄3 HP	REVERSIBLE	13					
EB	24 V DC, 1⁄2 HP EXP.	EXPLOSION PROOF, REVERSIBLE	26					
EA	115 V AC, 1/2 HP EXP.	EXPLOSION PROOF REVERSIBLE AC RECTIFIED	26					
EJ	230 V AC, 1/2 HP EXP.	EXPLOSION PROOF REVERSIBLE AC RECTIFIED	26					
н	HYDRAULIC	END PORTED 9/16-18 UNF	6					
	SEE PAGE 18 FOR ADDITIONAL MOTOR ACCESSORIES							

WARNING: Cancer and reproductive Harm – See page 19 for more information – www.P65Warning.ca.gov

MOTORIZED





WARNING: Ca





3,000 PSI

ADD 4-WAY ROLLERS

4-way enclosed pinch-proof stainless steel rollers are 1 in diameter supported by powder coated steel brackets. Weight: Add 10 lbs. to reel weight.

> For TOP Roller Add suffix to -BXCX Example: 1175-6-200-BXCX

For BOTTOM Roller Add suffix to -BXFX Example: 1175-6-200-BXFX



#### ADD 3-WAY ROLLERS / ////

3-way open spool roller assembly with 1.5 chrome-plated machined steel spools & 1.5 stainless steel tubing bottom roller & powder coated steel brackets. Weight: Add 14 lbs. to reel weight.

> For TOP Roller Add suffix to -BXEX Example: 1175-6-200-BXEX

For BOTTOM Roller Add suffix to -BXHX Example: 1175-6-200-BXHX



#### ADD PIVOTING HOSE GUIDE

Heavy gauge powder coated steel arm and pivot mount w/5 locking positions. Large 1" diameter pivot shaft. Sealed precision bearings support pivot shaft and chrome-plated billet aluminium guide rollers. (For motor options E & EF only)

To order specify drum with and ask for accessory

15728 - Bottom Return 15729 - Top Return



#### ADD HEAVY DUTY BAND BRAKE /////

Steel band lined with brake friction material. Tension is adjusted with a wing nut or a knob by hand (no tools required). Increase braking power and brake life; easier and more precise brake adjustment (control).

Add suffix -K after Motor suffix Example: 1175-6-200-AK-BVXX



#### ADD PINLOCK TO MOTORIZED MODELS /////

The spring-loaded lock pin assembly is designed to lock & secure the reel, even in mobile conditions over rough terrain Add suffix -XXP to the end

Example: 1175-6-200-A-BXXX-XXP



#### PROTECT YOUR REEL WITH GEAR GUARDS //

For motorized models, Guards chain & sprocket from dirt and foreign matter, while also protecting operator from injury

Add suffix -G after Motor suffix Example: 1175-6-200-AG



PORTABLE HOSE REEL CART

Portable Cart

#### ADD HOSE'STRAIN RELIEFE

- Allows the hose to be secured against the drum.

- The clamp provides a strain relief when the hose is fully extended from the reel.

/////

PART NO. PR-1175-11 1175-6-100 PRP-1175-11

1175-6-100

PR-1175-15

1175-6-150

PRP-1175-15 1175-6-150

- Allow the hose to be routed between the riser connection & the hose clamp with a proper bend radius. To order ask for accessory

**HSRK-100** 

#### ADD BEVEL CRANK HANDLE HOLSTER

Universal design mounts to either side of the reel with independent mounting holes. Features chained retaining pin to keep handle in place. Only available on bevel cranked models.

Add suffix -XXH to the end Example: 1175-6-200-C-BXXX-XXH

#### WARNING: Cancer and reproductive Harm - See page 19 for more information - www.P65Warning.ca.gov



**OPTIONAL MODEL UPGRADE & ADDITIONS** 

Steel round handle detaches for compact storage. Steel front legs with rubber feet prevent sliding. High grade ball bearings with hardened cup.  $^{1/2^{\prime\prime}}$  diameter steel axle. Solid 8" rubber tires. For 8"

semi-pneumatic tires order model with prefix PRP. Weight: 17 lbs.

AGRICULTURAL | PEST CONTROL

13

# *1185 SERIES*

# COXREELS

#### **1185 SERIES** :: REEL SPECIFICATIONS

#### SWIVEL

11/21.0.

- In-line electroless nickel plated steel full-flow NPT swivel inlet
- Swivel Seals: VITON® Optimum for pesticide and agriculture (available in NITRILE)

#### DESIGN & STRUCTURE

- All welded steel "A" frame construction for superior reel structure
- · Exclusive low profile outlet riser & open drum slot design for flat smooth hose wrap
- · Robust lubricated horizontal surface mount bearings for easy rotation
- · Long-handled locking pin to secure reel from rotation during transport or storage
- · Solid steel direct hand crank with smooth round handle
- 101/2" Drum "Ø"

	1-1/2 <sup>11</sup> I.D 2 <sup>1/16"</sup> 0.D. Hose		1,50	O PSI	
	CAPACITY	MODEL	Dw	Elec. Motor WxH	Air Motor WxH
	<b>50'</b> (75 ft. of 1 <sup>1</sup> /4" hose)	<b>1185-1124-BVXX</b> 25"W x 26"H x 24"L Shipping weight: 76 lbs.	111/2"	26 <sup>1</sup> /8"x26"	231/3"x26"
	<b>75'</b> (100 ft. of 1 <sup>1</sup> /4" hose)	<b>1185-1524-BVXX</b> 29"W x 26"H x 24"L Shipping weight: 81 lbs.	15 <sup>1</sup> ⁄2"	30 <sup>1</sup> /8"x26"	27 <sup>3</sup> ⁄8"x26"
	<b>70'</b> (80ft. of 1 <sup>1</sup> /4" hose)	<b>1185-2020-BBVXX</b> 331⁄2"W x 215⁄8"H x 20"L Shipping weight: 70 lbs.	20"	345⁄8"x215⁄8"	317⁄8"x215⁄8"
e	<b>100'</b> (125ft. of 1 <sup>1</sup> /4" hose)	<b>1185-2024-BVXX</b> 331⁄2"W x 26"H x 24"L Shipping weight: 94 lbs.	20"	345⁄8"x26"	317⁄8"x26"
	<b>125'</b> (180ft. of 1 <sup>1</sup> /4" hose)	<b>1185-2028-BVXX</b> 331/2"W x 30"H x 28"L Shipping weight: 109 lbs.	20"	345⁄8"x30"	317⁄8"x30"
	<b>150'</b> (220ft. of 1 <sup>1</sup> /4" hose)	<b>1185-2528-BVXX</b> 38 <sup>1</sup> /2"W x 30"H x 28"L Shipping weight: 122 lbs.	25"	395⁄8"x30"	367⁄8"x30"
	<b>175'</b> (225ft. of 1 <sup>1</sup> /4" hose)	<b>1185-2528-BVXX</b> 46 <sup>1</sup> /2"W x 26"H x 24"L Shipping weight: 154 lbs.	33"	47 <sup>5</sup> ⁄8"x26"	44 <sup>7</sup> /8"x26"

LARGE CAPACITY/VOLUME HOSE REELS

COXREELS® 1185 Series hand crank and motor driven hose reels are designed to handle long lengths of large diameter hose for increased volume delivery. Coxreels' exclusive low profile outlet riser and open drum design provide a noncrimping, flat smooth hose wrap. The sturdy all welded "A" frame base provides exceptional strength to handle the extra weight

without sacrificing performance, even in demanding mobile applications.

250' (325ft, of 1<sup>1</sup>/4" hose)

Shipping weight: 169 lbs VISIT: WWW.COXREELS.COM/TECH-SUPPORT FOR SPECIFIC DIMENSIONS

1185-2528-BVXX

461/2"W x 30"H x 28"L





#### 3,000 PSI HIGH PRE<u>SSURE MODELS</u>

Upgrade to 3,000 PSI with a steel ball bearing swivel Machined from high strength steel and nickel plated for corrosion resistance, the ball bearing swivel features maximum flow and enhanced load bearing capabilities. Swivel Seals: AFLAS (Also available with VITON® seals adding suffix -BWXX) Change prefix to -BUXX

Example: 1185-1124-BUXX

#### UPGRADE'TO STAINLESS STEEL

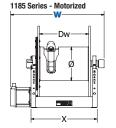
STAINLESS STEEL CAPTIVE BEARING SWIVEL / STAINLESS STEEL IN-LINE SWIVEL: the stainless steel swivel is machined from solid 304 stainless steel for increased corrosion resistance.

Change suffix second letter to G on the model number Example: 1185-1124-BGXX

STAINLESS STEEL FLUID PATH: This options uses the same swivel as described in the stainless steel swivel upgrade options and couples it to a upgraded 304 stainless steel plumbing axle to improve the corrosion resistance of the entire fluid path.

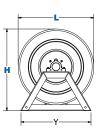
Example: 1185-1124-BBXX

WARNING: Cancer and reproductive Harm - See page 19 for more information - www.P65Warning.ca.gov



33'

475/8"x30"



447/8"x30"

3000 PS

#### MOTORIZE THE REWIND OF YOUR REEL

Featuring a lubricated chain and a zinc plated steel sprocket, the 1185 Series drive system provides a smooth, continuous rewind on motorized reels Choose from several motor options shown in the table below.

Add the suffix letter after the hose capacity in the model number Example: 1185-1124-E-BVXX

SUFFIX	TYPE	DESCRIPTION	ADD ON LBS
Α	AIR - 4 VANE	ALUMINUM BODY AIR MOTOR	8
AB	AIR - 6 VANE	CAST IRON AIR MOTOR	8
C	FRONT HAND CRANK	BEVEL GEARED CRANK	3
E	12 V DC, 1/3 HP	REVERSIBLE	13
ED	12 V DC, 1/2 HP EXP.	EXPLOSION PROOF, REVERSIBLE	26
EF	24 V DC, 1/3 HP	REVERSIBLE	13
EB	24 V DC, 1⁄2 HP EXP.	EXPLOSION PROOF, REVERSIBLE	26
EA	115 V AC, 1/2 HP EXP.	EXPLOSION PROOF REVERSIBLE AC RECTIFIED	26
EJ	230 V AC, 1/2 HP EXP.	EXPLOSION PROOF REVERSIBLE AC RECTIFIED	26
Н	HYDRAULIC	END PORTED 9/16-18 UNF	6

SEE PAGE 11 FOR ADDITIONAL MOTOR ACCESSORIES.



AGRICULTURAL | PEST CONTROL

www.coxreels.com • 1.800.COX.REEL



HAND CRANK

# Change suffix second letter to B on the model number





3,000 PSI

ADD 4-WAY ROLLERS

4-way enclosed pinch-proof stainless steel rollers are 1 in diameter supported by powder coated steel brackets. Weight: Add 10 lbs. to reel weight.

> For TOP Roller Add suffix to -BVDX Example: 1185-1124-BVDX For BOTTOM Roller Add suffix to -BXFX Example: 1185-1124-BVGX



#### ADD 3-WAY ROLLERS 7111

3-way open spool roller assembly with 1.5 chrome-plated machined steel spools & 1.5 stainless steel tubing bottom roller & powder coated steel brackets. Weight: Add 14 lbs. to reel weight.

> For TOP Roller Add suffix to -BVEX Example: 1185-1124-BVEX

For BOTTOM Roller Add suffix to -BVHX Example: 1185-1124-BVHX

11/2 1.0



#### ADD PIVOTING HOSE GUIDE

Heavy gauge powder coated steel arm and pivot mount w/5 locking positions. Large 1" diameter pivot shaft. Sealed precision bearings support pivot shaft and chrome-plated billet aluminium guide rollers. (For motor options E & EF only)

To order specify drum with and ask for accessory

**15728** - Bottom Return **15730** - Top Return



#### ADD HEAVY DUTY BAND BRAKE /////

Steel band lined with brake friction material. Tension is adjusted with a wing nut or a knob by hand (no tools required). Increase braking power and brake life; easier and more precise brake adjustment (control).

Add suffix -K after Motor suffix Example: 1185-1124-AK-BVXX



#### ADD PINLOCK TO MOTORIZED MODELS

The spring-loaded lock pin assembly is designed to lock & secure the reel, even in mobile conditions over rough terrain. Add suffix -XXP to the end

Example: 1185-1124-A-BVXX-XXP



#### PROTECT YOUR REEL WITH GEAR GUARDS //

For motorized models. Guards chain & sprocket from dirt and foreign matter, while also protecting operator from injury.

Add suffix -G after Motor suffix Example: 1185-1124-AG-BVXX



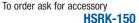
#### ADD HOSE STRAIN RELIEFE

- Allows the hose to be secured against the drum.

 The clamp provides a strain relief when the hose is fully extended from the reel.
 Allow the hose to be routed between the riser connection

/////

- Allow the hose to be routed between the riser connection & the hose clamp with a proper bend radius.





#### ADD BEVEL CRANK HANDLE HOLSTER

Universal design mounts to either side of the reel with independent mounting holes. Features chained retaining pin to keep handle in place.

Add suffix -XXH to the end Example: 1185-1124-C-BXXX-XXH

WARNING: Cancer and reproductive Harm - See page 19 for more information - www.P65Warning.ca.gov



AGRICULTURAL | PEST CONTROL

15

# *1195 SERIES*

# LARGE CAPACITY/VOLUME HOSE REELS

COXREELS® 1195 Series motor driven hose reels are designed to handle long lengths of large diameter hose for increased volume delivery. Coxreels' exclusive low profile outlet riser and open drum design provide a noncrimping, flat smooth hose wrap. The sturdy all welded "A" frame base provides exceptional strength to handle the extra weight without

sacrificing performance, even in demanding mobile applications.

MODE

1195-932-X-BVXX

177/8"W x 331/4"H x 32"L

Shipping weight: 128 lbs 1195-1728-X-BVXX

257/8"W x 301/4"H x 28"L

Shipping weight: 134 lbs.

1195-1332-X-BVXX

217/8"W 331/4"H x 32"L

Shipping weight: 148 lbs

1195-2428-X-BVXX

323/8"W x 301/4"H x 28"L

Shipping weight: 169 lbs.

1195-2032-X-BVXX

381/2"W x 331/4"H x 32"L

Shipping weight: 186 lbs.

1195-3228-X-BVXX

403/8"W x 301/4"H x 28"L

Shipping weight: 122 lbs

2" I.D.

29⁄16" O.D. Hos CAPACITY

50'

(60 ft. of 11/2" hose)

60<sup>9</sup>

(85 ft. of 11/2" hose)

75'

(100ft. of 11/2" hose)

90'

(135ft. of 11/2" hose)

115'

(150ft. of 11/2" hose)

125'

(175ft, of 11/2" hose)



#### **1195 SERIES** :: REEL SPECIFICATIONS

#### SWIVEL

21.0.

- In-line electroless nickel plated steel full-flow NPT swivel inlet
- Swivel Seals: VITON® Optimum for pesticide and agriculture (available in NITRILE)

#### DESIGN & STRUCTURE

- All welded steel "A" frame construction for superior reel structure
- · Exclusive low profile outlet riser & open drum slot design for flat smooth hose wrap
- · Robust lubricated horizontal surface mount bearings for easy rotation
- · Adaptor for Victaulic connections available, consult factory
- Idler Gears on electric rewind models to reduce drum speed and increase torque. Default ratio: 1:3. Available in three sizes, consult factory.
- · (On models with suffix -C) Bevel geared crank rewind
- 151/2" Drum "Ø"



#### 1,500 PSI HIGH PRESSURE MODELS

Upgrade to 1,500 PSI with a steel ball bearing swivel. Machined from high strength steel and nickel plated for corrosion resistance, the ball bearing swivel features maximum flow and enhanced load bearing capabilities. Swivel Seals: AFLAS (Also available with VITON® seals adding suffix -BWXX)

Change prefix to -BUXX Example: 1195-932-C-BUXX

#### UPGRADE TO STAINLESS STEEL /////

STAINLESS STEEL CAPTIVE BEARING SWIVEL / STAINLESS STEEL IN-LINE SWIVEL: the stainless steel swivel is machined from solid 304 stainless steel for increased corrosion resistance.

Change suffix second letter to G on the model number Example: 1195-932-C-BGXX

STAINLESS STEEL FLUID PATH: This options uses the same swivel as described in the stainless steel swivel upgrade options and couples it to a upgraded 304 stainless steel plumbing axle to improve the corrosion resistance of the entire fluid path Change suffix second letter to B on the model number

Example: 1195-932-C-BBXX

# IDUER GEARS AVAILABLE

Reduce drum speed & increase torque. Available in three sizes : 1:2 ratio, 1:3 ratio, and 1:4 ratio, they are factory installed on the motor kits. Change motor suffix V3 for the ratio desired on the model number Example: 1195-932-EAV4-BVXX

WARNING: Cancer and reproductive Harm - See page 19 for more information - www.P65Warning.ca.gov



#### SUFFIX OPTIONS FOR YOUR REEL

1,000 PSI

221/8"x331/4"

301/8"x301/4"

261/8"x331/4"

365/8"x301/4'

325/8"x331/4'

445/8"x28"

91/2

171/2"

131/2"

24"

20'

32"

Elec. Motor WxH Air Motor WxH

193/8"x331/4"

273/8"x331/4"

233/8"x331/4"

337/8"x301/4"

297/8"x331/4"

417/8"x28"

These models are not available in direct crank models. Featuring a lubricated chain and a zinc plated steel sprocket, the 1195 Series drive system provides a smooth, continuous rewind on motorized reels.

ISBOD PS

Select from the options below to substitute the

CONFELS		"X" with. Example: 1195-932-EAV3-E				
SUFFIX	ТҮРЕ	DESCRIPTION				
AB	AIR - 6 VANE	CAST IRON AIR MOTOR	8			
С	FRONT HAND CRANK	BEVEL GEARED CRANK	3			
EDV3	12 V DC, 1/2 HP EXP. 1:3	EXPLOSION PROOF, REVERSIBLE, IDLER	13			
EBV3	24 V DC, 1/2 HP EXP. 1:3	EXPLOSION PROOF, REVERSIBLE, IDLER	26			
EAV3	115 V AC, ½ HP EXP. 1:3	EXPLOSION PROOF REVERSIBLE AC RECTIFIED, IDLER	13			
EJV3	230 V AC, 1⁄2 HP EXP. 1:3	EXPLOSION PROOF REVERSIBLE AC RECTIFIED, IDLER	26			
н	HYDRAULIC	END PORTED 9/16-18 UNF	6			

SEE PAGE 18 FOR ADDITIONAL MOTOR ACCESSORIES

/////

#### ADD 4-WAY ROLLERS

4-way enclosed pinch-proof stainless steel rollers are 1 in diameter supported by powder coated steel brackets. Weight: Add 10 lbs. to reel weight.

> For TOP Roller Change suffix to -BVCX Example: 1195-932-C-BVCX

For BOTTOM Roller Change suffix to -BVFX Example: 1195-932-C-BVFX

#### ADD PINLOCK TO MOTORIZED MODELS

The spring-loaded lock pin assembly is designed to lock & secure the reel, even in mobile conditions over rough terrain.

Add suffix -XXP to the end Example: 1195-932-H-BVXX-XXP





MOTORIZED





## LARGE CAPACITY HOSE REELS

**COXREELS®** 1275 Series "Dual Hose" hand crank or motorized hose reels are designed for large capacity applications. This series features dual plumbing with two swivel inlets and two low profile outlets that compliment the open drum slot and provide a non-crimping, flat smooth hose wrap. The industry preferred one piece all welded "A" frame design adds rigidity and strength while the positive gear drive rewind assures consistent trouble-free performance.

<b>1/2" I.D.</b> 7/8" O.D. Hose		3,00	DO PSI		
CAPACITY	MODEL	Dw	Elec. Motor WxH	Air Motor WxH	
<b>2/50'</b> (2/70 ft. of <sup>3</sup> /8" hose)	<b>1275-4-50-X-BVXX</b> 187⁄a"W x 185⁄a"H x 175⁄a"L Shipping weight: 40lbs.	8"	225%"x191%"	197⁄8"x19¹⁄8"	SE
<b>2/100'</b> (2/140ft. of 3⁄8" hose)	<b>1275-4-100-X-BVXX</b> 22 <sup>7</sup> /s"W x 18 <sup>5</sup> /s"H x 17 <sup>5</sup> /s"L Shipping weight: 42 lbs.	12"	265%8"x191%8"	237⁄8"x191⁄8"	LESS HO
<b>2/150'</b> (2/200ft. of <sup>3</sup> /8" hose)	<b>1275-4-150-X-BVXX</b> 28 <sup>7</sup> ⁄8"W 185⁄8"H x 175⁄8"L Shipping weight: 47lbs.	18"	325⁄/8"x191⁄/8"	297⁄8"x191⁄8"	
<b>2/200'</b> (2/300ft. of <sup>3</sup> /8" hose)	<b>1275-4-200-X-BVXX</b> 347/8"W x 185/8"H x 175/8"L Shipping weight: 56 lbs.	24"	385%"x19 <sup>1</sup> /8"	35 <sup>7</sup> ⁄8"x19 <sup>1</sup> ⁄8"	

<b>1 . . . . . . . . . .</b>		3,000 PSI						
CAPACITY	MODEL	Dw	Elec. Motor WxH	Air Motor WxH				
<b>2/50'</b> (2/60 ft. of <sup>3</sup> /4" hose)	<b>1275-6-50-X-BVXX</b> 29"W x 227/8"H x 20"L Shipping weight: 63lbs.	131⁄2"	305⁄8"x227⁄8"	27 <sup>3</sup> ⁄4"x22 <sup>7</sup> ⁄8"				
<b>2/75'</b> (2/110ft. of <sup>3</sup> /4" hose)	<b>1275-6-75-X-BVXX</b> 29"W x 26 <sup>1</sup> / <sub>8</sub> "H x 24"L Shipping weight: 68 lbs.	131⁄2"	305⁄8"x261⁄8"	27 <sup>3</sup> /4"x26 <sup>1</sup> /8"				
<b>2/100'</b> (2/155ft. of <sup>3</sup> /4" hose)	<b>1275-6-100-X-BVXX</b> 355/8"W 261/8"H x 24"L Shipping weight: 74 lbs.	20"	37"x261⁄8"	341/4"x261/8"				
<b>2/150'</b> (2/200ft. of <sup>3</sup> /4" hose)	<b>1275-6-150-X-BVXX</b> 35 <sup>5</sup> /8"W x 30 <sup>1</sup> /16"H x 28"L Shipping weight: 88 lbs.	20"	37"x30 <sup>1</sup> ⁄16"	34 <sup>1</sup> /4"x30 <sup>1</sup> /16"				

VISIT: WWW.COXREELS.COM/TECH-SUPPORT FOR SPECIFIC DIMENSIONS



These models are not available in direct crank models. Featuring a direct gear drive, the 1275 Series drive system is more dependable and maintenance free than a chain and sprocket. A solid steel ring gear is directly welded to the side of the disc for added rigidity and strength.

Select from the options below to substitute the "X" with.

#### Example: 1275-650-E-BVXX

SUFFIX	TYPE	DESCRIPTION	ADD ON LBS
Α	AIR - 4 VANE	ALUMINUM BODY AIR MOTOR	8
AB	AIR - 6 VANE	CAST IRON AIR MOTOR	8
C	FRONT HAND CRANK	BEVEL GEARED CRANK	3
E	12 V DC, 1⁄3 HP	REVERSIBLE	13
ED	12 V DC, 1/2 HP EXP.	EXPLOSION PROOF, REVERSIBLE	26
EF	24 V DC, 1/3 HP	REVERSIBLE	13
EB	24 V DC, 1/2 HP EXP.	EXPLOSION PROOF, REVERSIBLE	26
EA	115 V AC, 1/2 HP EXP.	EXPLOSION PROOF REVERSIBLE AC RECTIFIED	26
EJ	230 V AC, 1/2 HP EXP.	EXPLOSION PROOF REVERSIBLE AC RECTIFIED	26
н	HYDRAULIC	END PORTED 9/16-18 UNF	6



#### ADD PINLOCK TO MOTORIZED MODELS

The spring-loaded lock pin assembly is designed to lock & secure the reel, even in mobile conditions over rough terrain.

Add suffix -XXP to the end Example: 1275-6-50-A-BVXX-XXP



#### **1275 SERIES ::** REEL SPECIFICATIONS

7/2. 7.1.0.

SWIVEL

*1275 SERIES* 

- 1/2" Models: Two machined from solid brass 90° full-flow NPT swivel inlets (one on each side of the reel)
- Swivel Seals: VITON® Optimum for pesticide and agriculture (available in NITRILE)
- 1" Models: Electroless nickel plated steel swivel

#### DESIGN & STRUCTURE

- All welded steel "A" frame construction for superior reel structure
- Two low profile outlet risers & open drum slot design for dual hose applications
- Permanently lubricated self-aligning pillow block bearings for trouble-free & smooth rotation
- On models with suffix -C: Bevel gear hand crank with removable handle for compact storage
- + 6½" Drum "Ø" for 1/2" models. 10½" Drum "Ø" for 1" models

#### ADD 4-WAY ROLLERS

4-way enclosed pinch-proof stainless steel rollers are 1 in diameter supported by powder coated steel brackets. Weight: Add 10 lbs. to reel weight.

> For TOP Roller Change suffix to -BVCX Example: 1275-6-50-C-BVCX

For BOTTOM Roller Change suffix to -BVFX Example: 1275-6-50-C-BVFX

/////

#### ADD 3-WAY ROLLERS

3-way open spool roller assembly with 1.5 chrome-plated machined steel spools & 1.5 stainless steel tubing bottom roller & powder coated steel brackets. Weight: Add 14 lbs. to reel weight.

> For TOP Roller Change suffix to -BVEX Example: 1275-6-50-C-BVEX

For BOTTOM Roller Change suffix to -BVHX Example: 1275-6-50-C-BVHX

#### ADD BEVEL CRANK HANDLE HOLSTER /////

Universal design mounts to either side of the reel with independent mounting holes. Features chained retaining pin to keep handle in place.

To order ask for accessory:

16704

WARNING: Cancer and reproductive Harm – See page 19 for more information – www.P65Warning.ca.gov



www.coxreels.com • 1.800.COX.REEL

AGRICULTURAL | PEST CONTROL



MOTORIZED

# ACCESSORIES MOTORIZED REELS

SPEED CO	ONTROLLERS FOR				мот	OR (	OPTI	ONS		
	DRIZED MODELS	Part No.	E	EB	ED	EA	EF	EJ	A	AB
<b>N</b>	Explosion Proof Stationary Push Button Switch For 12V D.C. applications, must be used with solenoid. Cast <sup>3</sup> /4" N.P.T. hub inlet.	20882	•							
O fram Co	Vapor Proof Junction Box Includes box cover & gasket, has three <sup>3</sup> /* N.P.T. hubs.	20883	•	•	•	•	•			
	General Purpose Reversing Switch For direct starting & reversing of A.C. rewind motor.	15210				•				
	Sealed Push Button Switch Weather proof, dust proof momentary contact. To be used with solenoid. 30 AMP.	20876	•	•	•		•			
Ē	Solenoid Relay 12V D.C. for activating motor.	20877	•		•					
	Circuit Breaker 50 amp automatic reset, circuit breaker. A circuit breaker is recommended for all 12V D.C. explosion proof motors.	20878	•		•					
	Switch Box (Includes #20876, #20877, & #20878 & all parts needed to assemble the entire switch box) - Casing is powder coated crinkle black.	8281	•		•					
	Electrical Box & Switch - Installs on any DC electric motor kit. - Push button switch mounts to frame.	<b>16780-12</b> 12 VDC	•		•					
• • •	or to 3-Way Pin Lock. - Works with all guards and accessories.	<b>16780-24</b> 24 VDC		•			•			
	115/230 AC/Volt Variable Speed Controller - 10-amp fuse. - 0n/off push button switch. - Forward/reverse feature.	20875				•				
	115/230 AC/Volt Variable Speed Controller - 10-amp fuse. - On/off push button switch.	20874				•		•		
	115/230 AC/Volt Variable Speed Controller • 10-amp fuse. • Switch not included	20873				•		•		

SPEED CONTROLLERS FOR MOTORIZED MODELS			MOTOR OPTIONS							
		PART NO.	E	EB	ED	EA	EF	EJ	A	AB
	12 Volt DC Electric Motor Variable Speed Controller On/off push button switch. • Relay, 50-amp circuit breaker. • Forward/reverse feature.	20872	•		•					
	12 Volt DC Electric Motor Variable Speed Controller On/off push button switch. • Relay, 50-amp circuit breaker.	20871	•		•					
	12 Volt DC Electric Motor Variable Speed Controller • Switch not included	20870	•		•					
	Control Valve Control valve for No. 4 Gast Air Motor available upon request	15212							•	
in the	Control Valve Control valve for No. 6 Gast Air Motor available upon request	15212-1								•

COXREELS

# DISTRIBUTORS — MERCHANDISING DISPLAY

Coxrels Point of Purchase Merchandising Display is a proven "Sales Generator." It has been tested & proven to increase sales.

It's essential in demonstrating the controlled retraction of the EZ-Coil Safety line.

INCLUDES: Heavy-duty powder coated steel display rack, full color product specific hang tags, tri-fold brochures with mountable tri-fold holder & full-color display banner!

- Safe & Simple Demonstration Tool
- Creates Visual Impulse Purchases
- Mix & Match Up To Four Coxreels Models
- Durable Crinkle Black Powder-Coat Finish
- Adjustable Leveling Feet To Prevent Rocking
- Fast & Easy To Assemble
- No Additional Parts Necessary
  Offered Exclusively By Coxreels
- Dimensions: 27" W x 58" H x 24" D Weight: Aprx. 50 lbs

To get a P.O.P. display working for you, call Coxreels Customer Service Department at 1-800-269-7335 and order yours today!



**MOTORIZED** 

WARNING: Cancer and reproductive Harm – See page 19 for more information – www.P65Warning.ca.gov



# **CUSTOM ZE YOUR REEL** FROM CONCEPT TO COMPLETION

# **CUSTOMIZE YOUR REEL WITH COXREELS CUSTOM PRODUCTS:**

Our engineering capabilities and manufacturing processes allow us to design and build top quality products for any conceivable application where reels are needed.

- Customize fluid paths/axles or create custom brackets, mounts, and accessories.
- Integrate with your specific hardware, systems, or devices.
- Modify drums, add divider disks, manipulate openings, or integrate hose handling devices.
- Combine features of various reel model lines, creating your own hybrid reel.
- Create custom retraction systems.
- Increase temperature and pressure capabilities, or multiply fluid paths.
- The possibilities are only limited by your imagination!



\*Minimum quantity & or dollar amount may apply

## SAFETY REWIND SYSTEM

EZ-Coil® is a patented controlled retraction technology offered exclusively on Coxreels' Safety Series reels. EZ-Coil® retracts up to 80% slower than conventional reels, resulting in workplace safety, protection from injury & costly property damage. NOBODY SHOULD BE WITHOUT EZ-COIL®!

	Slower R	etraction
	Conventional SPRING DRIVEN REELS	COXREELS EZ-CØIL
SPEED	25 ft./sec.	🗗 ft./sec.
WHIPPING	<b>5-15</b> ft.	<mark>1</mark> ft.
IMPACT	500 ft./lbs.	<b>0-1</b> ft./lbs.
Read on an independent of	-lustice sectors ad by OOVD	551.0

Based on an independent evaluation performed by COXREELS. Depending on certain conditions, results may vary.



# PLEASE REVIEW ALL SAFETY INFORMATION BEFORE CHOOSING AND USING ALL EQUIPMENT

DUS INJURY, DEATH AND DESTRUCTION OF PROPERTY can result from improper selection or improper use of products described in this catalog. Since o control over the number and variety of applications for which its products may be purchased or the conditions under which they may be used on any claim, whether in contract, tort (including neg igence), or otherwise, for any loss or damage shall in no case exceed the price paid for product or any However, the general in applications. As always, to claim low the ci rein shal ner to s ct and a sume all re nce and sup ss for specific a ability and fitn COXREELS technical as ort is availa able for vour convenience

NOTE: All designs, specifications, and dimensional data contained in this book are subject to change without notice. No additional warranties, express or implied, including warranties of merchantability for fitness for a particular purpose, are created by the descriptions and depictions of the products on in this book.

# PROP 65

In compliance of California's Proposition 65, Coxreels will be applying warning labels to all applicable products with regard to chemicals known to the state of California to cause cancer or reproductive harm.

All reels will carry the following warning.

Parts and components will carry warning labels relative to the respective materials used.

For more information see http://www.coxreels.com/prop65.html



WARNING This product can expose you to chemicals including nickel, which are known to the State of California to cause cancer, and chemicals including chromium, which are known to the State of California to cause birth defects or other reproductive harm.



www.coxreels.com • 1.800.COX.REEL



#### **INDUSTRY CATALOGS** -



#### **PRODUCT CATALOGS** -





#### CORPORATE HEADQUARTERS: Tempe, Arizona USA P: 480.820.6396 F: 480.820.5132 Toll Free: 800.COX.REEL www.coxreels.com info@coxreels.com

#### **INTERNATIONAL:**

EUROPE / MIDDLE EAST / AFRICA P: +44 (0) 1536 464 990 F: +44 (0) 1536 464 999 www.crireels.com sales@crireels.com



#### AGRICULTURAL & PEST CONTROL REEL CATALOG