

MINING REELS



Hose, cord, and cable reels are essential to tackle the tough work in jobs found in the mining industry. Reels are the preferred choice for managing hoses or neatly and conveniently storing them.

The Recognized Industry Leader

Coxreels is wholesale only since 1923. Our product is made to high standards, supplying industrial grade product to distributors and OEMs worldwide. We are recognized as the leader in the reeling industry. We have been providing the most complete and diverse line of hose, cord, and cable reels for 10 decades!

The Most Complete Line of Mining Reels in the Market

Mining workers cannot expect less out of the reels they so heavily rely on. Whether you are mining underground, underwater, or above ground— we got you covered!

Our reels are innovatively designed & built stout right here in the USA to withstand the demanding harsh environments found in the mining area. Let's face it, equipment & reels are exposed to outdoor conditions, chemicals, & take some reasonable abuse in mining applications. To ensure no downtime in your operations, reliability & durability are demanded out of every piece of equipment. COXREELS® renowned quality meets those challenges with flying colors!

Proven reeling solutions to mining needs!

We have reels for any conceivable application. The common applications we have identified on mining site, trucks, mixers and more include, but are not limited to:

- Pneumatic, hydraulic, and power tools
- High volume fluid delivery
- Diesel refuelling
- Waste oil evacuation
- Servicing heavy off-road equipment
- Air/Water lines
- Paving / sealcoating
- Fueling & DEF
- Welding (Arc / Gas)

Our versatile and wide reel selection handles various capacities and comes in different sizes to suit any construction requirement. Our standard reeling devices suggested in this catalog are already specified to meet the needs of the construction markets. Coxreels also has the engineering power to design and build custom reels, so please consult the factory if you cannot locate a reel that will work with your equipment, we will be happy to assist you with a solution.

VALUE THE DIFFERENCE...

Make COXREELS your reel choice!

PROFESSIONAL GRADE FEATURES

A HIGHER LEVEL OF STANDARDS

(Klein



CPC™ POWDER COAT

Our blue powder coat finish is long lasting, chip resistant & rust inhibiting



BRASS SWIVEL

External fluid path, machined from solid brass, full flow, swivel for simple seal maintenance



STEEL AXLE

1" solid steel axle & lubricated bearings for extra strength & durability. Not a hollow tube & no fluid travels through it



STEEL CONSTRUCTION

High-Quality steel construction provides superior strenght and durability for heavy-duty applications in commercial and industrial settings



COMPONENT COVER

External CPC powder coated steel components cover for simple slip ring routine maintenance



EZ-COIL® SERIES

A patented safety system that retracts up to 80% slower than conventional reels



CNC SPUN DISCS

All steel rolled edges & ribbed discs for added safety, strength & durability



CARTRIDGE MOTOR

Enclosed factory tuned & matched cartridge style motor for safe & easy replacement



LOW PROFILE RISER

Low profile riser with open drum slot allows for smooth even hose wraps that will not pinch or bind your hose. **NO HUMP!**



ALL WELDED STEEL
"A" FRAME

All welded steel "A" frame for strength & durability. **NOT BOLTED!**




2 YEAR WARRANTY

Coxreels proudly stands behind our reels as they are built to last!



USA MADE, QUALITY & SUPPORT

We take great pride in designing, building & supplying the world's finest reels made right here in the U.S.A.



VISIT US ONLINE

Coxreels is committed to providing our customers with the ultimate online experience as they navigate through the most complete and diverse line of hose, cord, and cable reels.

We hope that you enjoy the fresh look and feel of our updated website and find that this portal serves as a valuable resource for you!

FOLLOW US











SH, MP & HP SERIES HEAVY DUTY HOSE REELS



have a long history of dependable performance. The larger chassis and frame accommodate longer lengths and larger diameters of hose. Coxreels' original Super Hub™ dual axle support system increases the stability during operation, reduces vibration and strengthens the structural integrity of the reel.

COXREELS® SH Series "Super Hub™" spring driven hose reels, like the P Series,

SH, MP & HP SERIES

Do not exceed listed hose O.D. to obtain maximum length

	HU2E							SE	SIZE
MODEL	I.D.	0.D.	FT.	PSI	APRX. LBS.	MODELS	MODEL	APRX. LBS.	INDEX
LOW PRESSURE						rvice with a maximum te water or oil.	emperature 150°F.		
SH-N-350	3/8"	5/8"	50	300	50	EZ-SH-350	SHL-N-350	44	1
SH-N-3100	3/8"	5/8"	100	300	71	EZ-SH-3100	SHL-N-3100	60	2
SH-N-450	1/2"	3/4"	50	300	54	EZ-SH-450	SHL-N-450	46	1
SH-N-4100	1/2"	3/4"	100	300	81	EZ-SH-4100	SHL-N-4100	66	3
MEDIUM PRESSI	JRE					wire braid hose suitable Maximum Temperature 2		application	S.
MP-N-350	3/8"	11/16"	50	3,000	65	EZ-MP-350	MPL-N-350	53	1
MP-N-450	1/2"	¹³ /16"	50	2,500	67	EZ-MP-450	MPL-N-450	53	4
HIGH PRESSURE						.E. 100R16 #1 or #2 wir emperature 250°F.	e braid hose suitable	for grease	and
HP-N-150	1/4"	9/16"	50	5,000	64	EZ-HP-150	HPL-N-150	53	4
HP-N-350	3/8"	11/16"	50	4,000	65	EZ-HP-350	HPL-N-350	53	5

To order EZ-Coil® equipped models less hose, please add prefix "EZ-"

SH, MP & HP SERIES :: REEL SPECIFICATIONS

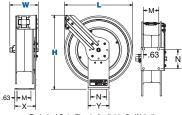
- External fluid path with machined from solid brass 90° full-flow NPT swivel inlet (Zinc plated steel swivel on HP models)
- · Swivel Seals: NITRILE

DESIGN & STRUCTURE

- Sturdy single pedestal reel features Coxreels' exclusive Super Hub™ dual axle support system
- · Guide arm adjusts to wall, floor, vehicle & overhead positions
- · Solid one piece, heavy gauge 1/4" steel base & support post for maximum stability
- 1" solid steel axle & lubricated precision bearings for smooth rotation
- Controlled retraction speed up to 80% slower on EZ-COIL models
- · Enclosed factory tuned & matched cartridge-style spring motor
- · Non-corrosive stainless steel spring, pawl & zinc plated ratchet
- · Multi-position lock ratchet mechanism secures hose at desired length

REEL DIMENSIONS

SIZE NDEX	W	Н	L	Х	Y	М	N
1	81/4"	211/4"	19½"	6"	6"	4"	5"
2	81/4"	25½"	24"	6"	6"	4"	5"
3	83/4"	251/2"	24"	6"	6"	4"	5"
4	83/4"	211/4"	19½"	6"	6"	4"	5"
5	91/4"	211/4"	19½"	6"	6"	4"	5"
	Overa	II Dimens	ions	Ba	se	Mountin _e	g Pattern



Technical Data Sheets Available On Website



WARNING: Cancer and reproductive Harm - See page 15 for more information - www.P65Warning.ca.gov

TOP REQUESTED UPGRADES & ACCESSORIES

SEE PAGE 13 FOR ADDITIONAL ACCESSORIES



ORDER EZ-COIL® MODELS

EZ-Coil® is a patented controlled retraction technology offered exclusively on Coxreels' Safety Series reels. It retracts up to 80% slower than conventional reels, resulting in workplace safety. protection from injury & costly property damage.



UPGRADE TO SOLID ROLLERS

Heavy duty machined from solid plastic rollers.



UPGRADE'TO NITRILE'OR RUBBER HOSE /////

NITRILE HOSE: Premium high quality, oil resistant, multi-purpose hose. The high tensile spiral synthetic yarn reinforcement provides excellent kink resistance. Temperature range: -20° F to +212° F.

SYNTHETIC RUBBER HOSE: Versatile general purpose hose. The synthetic rubber tube and cover resists heat sunlight, ozone, and weathering. Temperature range -40° F to +212° F



ADDAIR TOOL KIT

BEND RESTRICTOR: Designed to limit the degree of bending without compromising the integrity of the hose assembly while also preventing the hose-end from kinking, excessive wearing, and tearing. Available for low pressure models.

QUICK DISCONNECT: Quick disconnect couplings tread onto end of hose fitting to provide fast, leak-proof connections for low pressure hose lines.



UPGRADE'TO STAINLESS STEEL SWIVEL

Based on the upgraded medium pressure swivel, the stainless steel swivel is machined from solid 316 stainless steel and features increased wall thicknesses with upgraded seals and backup rings.

ADD BEND RESTRICTOR

Designed to limit the degree of bending without compromising the integrity of the hose assembly while also preventing the hose-end from kinking, excessive wearing, and tearing. Available for low pressure models





SUPREME DUTY HOSE REELS

T SERIES

COXREELS® T Series "Truck Mount" spring driven hose reels are the toughest hose reels in the spring driven line. The extra large chassis with dual pedestal-style arms and Coxreels' Super Hub™ provides triple axle support while reducing vibration and strengthening the structural integrity of the reel. Making it perfect for on and off-road applications that demand reliability in the most abusive and demanding environments.

T SERIES

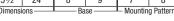
Do not exceed listed hose O.D. to obtain maximum length.

			HOSE				LESS HOS	E	SIZE
MODEL	I.D.	0.D.	FT.	PSI	APRX. LBS.	MODELS	MODEL	APRX. LBS.	INDEX
LOW PRESSURE						ervice with a maximum water or oil.	temperature 150°F.		
TSH-N-350	3/8"	5/8"	50	300	61	EZ-TSH-350	TSHL-N-350	55	1
TSH-N-3100	3/8"	5/8"	100	300	85	EZ-TSH-3100	TSHL-N-3100	74	2
TSH-N-450	1/2"	3/4"	50	300	63	EZ-TSH-450	TSHL-N-450	55	1
TSH-N-4100	1/2"	3/4"	100	300	95	EZ-TSH-4100	TSHL-N-4100	80	2
TSH-N-550	3/4"	11/16"	50	300	83	EZ-TSH-550	TSHL-N-550	70	3
TSH-N-650	1"	11/2"	50	300	98	-	TSHL-N-650	77	4
MEDIUM PRESSU	JRE					e wire braid hose suitat Maximum Temperature		applications	S.
TMP-N-350	3/8"	11/16"	50	3,000	74	EZ-TMP-350	TMPL-N-350	61	1
TMP-N-375	3/8"	11/16"	75	3,000	99	EZ-TMP-375	TMPL-N-375	80	2
TMP-N-3100	3/8"	11/16"	100	3,000	106	-	TMPL-N-3100	82	2
TMP-N-450	1/2"	13/16"	50	2,500	77	EZ-TMP-450	TMPL-N-450	64	1
TMP-N-475	1/2"	13/16"	75	2,500	100	EZ-TMP-475	TMPL-N-475	80	2
TMP-N-4100	1/2"	13/16"	100	2,500	106	-	TMPL-N-4100	80	2
TMP-N-550	3/4"	11/16"	50	1,500	94	EZ-TMP-550	TMPL-N-550	74	3
TMP-N-575	3/4"	11/16"	75	1,500	100	-	TMPL-N-575	77	5
TMP-N-650	1"	13/8"	50	1,250	116	-	TMPL-N-650	81	5
HIGH PRESSURE						A.E. 100R16 #1 or #2 w Temperature 250°F.	ire braid hose suitable	for grease	and
THP-N-150	1/4"	9/16"	50	5,000	74	EZ-THP-150	THPL-N-150	62	1
THP-N-175	1/4"	9/16"	75	5,000	88	EZ-THP-175	THPL-N-175	71	2
THP-N-375	3/8"	11/16"	75	4,000	98	EZ-THP-375	THPL-N-375	80	2

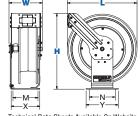
To order EZ-Coil® equipped models less hose, please add prefix "EZ-"

REEL DIMENSIONS

SIZE INDEX	w	Н	L	Х	Y	М	N
1	93/8"	211/4"	19½"	8"	9"	7"	8"
2	93/8"	251/2"	24"	8"	9"	7"	8"
3	97/8"	251/2"	24"	8"	9"	7"	8"
4	12"	251/2"	24"	8"	9"	7"	8"
5	121/2"	251/2"	24"	8"	9"	7"	8"
	Over:	all Dimensi	ons —	l Ba	se —	☐ Mountin	n Pattern J



ORDER EZ-COIL® MODELS



Technical Data Sheets Available On Website



Triple axle support with a full frame & Super Hub™



T SERIES :: REEL SPECIFICATIONS

SWIVEL

- External fluid path with machined from solid brass 90° full-flow NPT swivel inlet (Zinc plated steel swivel on HP models)
- · Electroless nickel plated steel swivel on 1" models
- Swivel Seals: NITRILE

DESIGN & STRUCTURE

- Sturdy dual pedestal reel features Coxreels' exclusive Super Hub™ triple axle support system
- · Built for rugged mobile applications
- · Guide arm adjusts to wall, floor, vehicle & overhead positions
- Stainless Steel rollers on 3/4" & 1" models
- Solid one piece, heavy gauge 1/4" steel base & support posts for maximum strength
- 1" solid steel axle & lubricated precision bearings for smooth rotation
- · Controlled retraction speed up to 80% slower on EZ-COIL models
- Enclosed factory tuned & matched cartridge-style spring motor
- · Non-corrosive stainless steel spring, pawl & zinc plated ratchet
- · Multi-position lock ratchet mechanism secures hose at desired length

WARNING: Cancer and reproductive Harm - See page 15 for more information - www.P65Warning.ca.gov



SEE PAGE 13 FOR ADDITIONAL ACCESSORIES

TOP REQUESTED UPGRADES & ACCESSORIES



EZ-Coil® is a patented controlled retraction technology offered exclusively on Coxreels' Safety Series reels. It retracts up to 80% slower than conventional reels, resulting in workplace safety. protection from injury & costly property damage.

UPGRADE TO NITRILE OR RUBBER HOSE



NITRILE HOSE: Premium high quality, oil resistant, multi-purpose hose. The high tensile spiral synthetic yarn reinforcement provides excellent kink resistance. Temperature range: -20° F to +212° F.

SYNTHETIC RUBBER HOSE: Versatile general purpose hose. The synthetic rubber tube and cover resists heat, sunlight, ozone, and weathering. Temperature range -40° F to +212° F

UPGRADE TO STAINLESS STEEL SWIVEL

Based on the upgraded medium pressure swivel, the stainless steel swivel is machined from solid 316 stainless steel and features increased wall thicknesses with upgraded seals and backup rings.



UPGRADE TO SOUD ROLLERS

Heavy duty machined from solid plastic rollers. Only for T Series models 3/8" and 1/2".



ADDAIR TOOL KIT



QUICK DISCONNECT: Quick disconnect couplings tread onto end of hose fitting to provide fast, leak-proof connections for low pressure hose lines.



ADD BEND RESTRICTOR

Designed to limit the degree of bending without com-promising the integrity of the hose assembly while also preventing the hose-end from kinking, excessive wearing, and tearing. Available for low pressure models



EXTREME DUTY SERIES



VTNA CEDIEC

reel for the toughest environments and applications.

XIIVI SEKIE	>							
	H	DSE				LESS HOSE		SIZE
MODEL	I.D.	0.D.	FT.	PSI	APRX. LBS.	MODEL	APRX. LBS.	INDEX
LOW PRESSURE					ater service for air, wate	with a maximum temperature 19er or oil.	50°F.	
XTM-LP-375	3/8"	5/8"	75	300	89	-	-	1
XTM-LP-3100	3/8"	5/8"	100	300	92	-	-	1
XTM-LP-475	1/2"	3/4"	75	300	92	-	-	1
XTM-LP-4100	1/2"	3/4"	100	300	96	-	-	1
XTM-LP-550	3/4"	1 ¹ /16"	35	300	94	-	-	1
XTM-LP-575	3/4"	11/16"	50	300	101	-	-	2
XTM-LP-650	1"	11/2"	50	300	114	XTM-LPL-650	83	2
MEDIUM PRESSURE		Reels are Hose exc	e furnishe eeds SAE	d with stand R1 specific	lard one wir ations. Maxi	e braid hose suitable for air, wate imum Temperature 250°F.	r or oil appli	cations.
XTM-MP-350	3/8"	11/16"	50	3.000	91		-	1

COXREELS® XTM "Extreme Duty" Series is designed for high demand industries requiring a level of construction above truck duty. Built with mining, off-road, heavy equipment, and heavy equipment lubrication in mind, the XTM series features the most robust offerings of the reel industry. This series is the combination of all the heavy duty features available inside a solid all-welded box frame, with an integral roller bracket, focused to deliver the toughest

		–						_
MEDIUM PRESSURE						e braid hose suitable for air, wate imum Temperature 250°F.	r or oil appli	cations.
XTM-MP-350	3/8"	11/16"	50	3,000	91	-	-	1
XTM-MP-375	3/8"	11/16"	75	3,000	95	-	-	1
XTM-MP-3100	3/8"	11/16"	100	3,000	99	XTM-MPL-3100	81	1
XTM-MP-450	1/2"	13/16"	50	2,500	93	-	-	1
XTM-MP-475	1/2"	13/16"	75	2,500	98	-	-	1
XTM-MP-4100	1/2"	13/16"	100	2,500	104	XTM-MPL-4100	81	1
XTM-MP-550	3/4"	1 ¹ /16"	50	1,500	97	XTM-MPL-550	81	1
XTM-MP-575	3/4"	1 ¹ /16"	75	1,500	108	XTM-MPL-575	83	2
XTM-MP-650	1"	13/8"	50	1,250	110	XTM-MPL-650	83	2
HIGH PRESSURE						00R16 #1 or #2 wire braid hose : emperature 250°F.	suitable for g	grease
XTM-HP-350	3/8"	11/16"	50	4,000	96	-	-	1
V====	2/11	11/ 0		4 000	400	V====	0.4	

HIGH PRESSURE						00R16 #1 or #2 wire braid hose : emperature 250°F.	suitable for g	rease
XTM-HP-350	3/8"	11/16"	50	4,000	96	-	-	1
XTM-HP-375	3/8"	11/16"	75	4,000	103	XTM-HPL-375	81	1

EXTREME DUTY SERIES :: REEL SPECIFICATIONS

- External fluid path with machined from solid brass 90° full-flow NPT swivel inlet & swivel retaining plates (Zinc plated steel swivel on HP models)
- · Electroless nickel plated steel swivel on 1" models
- · Swivel Seals: NITRILE

DESIGN & STRUCTURE

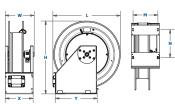
- · Fully welded box frame construction, with redundant flanges. Wider frames feature Coxreels' exclusive Super Hub™ triple axle support system
- · Accessible stainless steel pawl and pawl spring on ratchet locking mechanism
- · Stainless Steel rollers on all models
- 1" solid steel axle & dual lubricated precision bearings for smooth & stable rotation
- · Enclosed factory tuned & matched cartridge-style spring motor
- · Non-corrosive stainless steel spring, pawl & zinc plated ratchet
- · Multi-position lock ratchet mechanism secures hose at desired length



WARNING: Cancer and reproductive Harm - See page 15 for more information - www.P65Warning.ca.gov

REEL DIMENSIONS

SIZE INDEX	w	н	L	Х	Υ	М	N
1	10 ¹ /8"	261/8"	24 ¹ /16"	10"	15"	8 ²⁹ /32"	10"
2	123/4"	261/8"	24 ¹ /16"	123/4"	15"	11 ¹¹ /16"	10"
		FL	OOR MO	DUNT			
1	10 ¹¹ /16"	2615/16"	245/8"	10"	15"	829/32"	10"
2	137/16"	26 ¹⁵ /16"	245/8"	123/4"	15"	11 ¹¹ /16"	10"
		V	ALL MO	UNT			
1	10 ¹¹ /16"	2625/32"	2413/16"	10"	15"	829/32"	10"
2	137/16"	2625/32"	2413/16"	123/4"	15"	11 ¹¹ /16"	10"
	Over	all Dimensi	Ba	se	Drum		



Technical Data Sheets Available On Website

TOP REQUESTED UPGRADES & ACCESSORIES

SEE PAGE 13 FOR ADDITIONAL ACCESSORIES



UPGRADE TO NITRILE OR RUBBER HOSE

NITRILE HOSE: Premium high quality, oil resistant, multi-purpose hose. The high tensile spiral synthetic yarn reinforcement provides excellent kink resistance. Temperature range: -20° F to +212° F.

SYNTHETIC RUBBER HOSE: Versatile general purpose hose. The synthetic rubber tube and cover resists heat, sunlight, ozone, and weathering. Temperature range -40° F to +212° F.



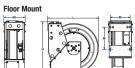
UPGRADE'TO STAINLESS STEEL SWIVEL

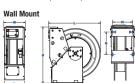
Based on the upgraded medium pressure swivel, the stainless steel swivel is machined from solid 316 stainless steel and features increased wall thicknesses with upgraded seals and backup rings.

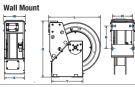


ADDITIONAL MOUNTING POSITIONS

XTM Reel comes in standard position - Bottom Mount. Available in floor mount and wall mount.











HIGH CAPACITY HOSE REELS

SP SERIES

COXREELS® SP Series "Single Product Delivery" spring driven hose reels are built to handle large hose diameters. Used in applications demanding large volume delivery in low and medium pressures such as fuel and water. The sturdy box-style frame has heavy duty steel cross supports to all four corners for extra strength and rigidity.

SP SFRIFS

SP SERIES Do not exceed listed hose 0.D. to obtain maximum len								um length.	
		ŀ	OSE				LESS HO	SE	
MODEL	I.D.	0.D.	FT.	PSI	INLET/ OUTLET N.P.T.	APRX. LBS.	MODEL	APRX. LBS.	SIZE INDEX
LOW PRESSUR		Dual braid higher tem	hose for app peratures an	lications 25 d pressures	to 300 psi see price s	and tempera heet or consu	tures to 150° F. Reel I ult factory.	ess hose 25	D° F. For
SLP-4100	1/2"	3/4"	100	300	1/2"	111	SLPL-4100	96	1
SLP-550	3/4"	11/16"	50	300	3/4"	99	SLPL-550	86	2
SLP-575	3/4"	11/16"	75	300	3/4"	136	SLPL-575	117	3
SLP-5100	3/4"	1 ¹ /16"	100	300	3/4"	151	SLPL-5100	126	3
SLP-625	1"	1 ¹ /2"	25	300	1"	106	SLPL-625	90	4
SLP-650	1"	11/2"	50	300	1"	139	SLPL-650	109	5
SLP-675	1"	11/2"	75	300	1"	193	SLPL-675	148	6
	11/4"	1 ¹³ /16"	25	250	11/2"**	-	SLPL-725	110	7
Please consult	11/4"	113/16"	50	250	11/2"**	-	SLPL-750	123	8
factory for	11/2"	21/16"	25	250	11/2"	-	SLPL-825	107	7
reels with hose	11/2"	21/16"	35	250	1 ¹ /2"	-	SLPL-835	128	8
	11/2"	21/16"	50	250	1 ¹ /2"	-	SLPL-850	138	9
MEDIUM PRESS	SURE					00 to 2500 p	osi and temperatures tory.	o 250° F. Fo	r higher
SMP-4100	1/2"	13/16"	100	2,500	1/2"	139	SMPL-4100	113	1
SMP-550	3/4"	11/16"	50	1,500	3/4"	109	SMPL-550	89	2
SMP-575	3/4"	11/16"	75	1,500	3/4"	151	SMPL-575	121	3

REEL DIMENSIONS

1"

SMP-5100

Please consult

factory for

reels with hose

SIZE INDEX	W	Н	L	Х	Y	Ø	Dw
1	18½"	201/2"	227/8"	153/8"	211/2"	101/2"	71/2"
2	195⁄8"	201/2"	227/8"	153/8"	211/2"	101/2"	71/2"
3	195⁄8"	241/2"	263/8"	153/8"	25"	101/2"	71/2"
4	21"	201/2"	227/8"	15 ³ /8"	211/2"	10 ¹ /2"	71/2"
5	21"	241/2"	263/8"	15 ³ /8"	25"	10 ¹ /2"	71/2"
6	21"	281/2"	303/8"	153/8"	29"	101/2"	71/2"
7	171/2"	241/2"	263/8"	153/8"	25"	101/2"	71/2"
8	18"	281/2"	303/8"	153/8"	29"	101/2"	71/2"
9	20"	281/2"	303/8"	173/8"	29"	10 ¹ /2"	91/2"
	-Overa	II Dimens	ions —	Ba	se —	— Dru	ım —

11/16"

13/8"

13/8"

13/8"

100

25

50

75

1,500

2,000

2,000

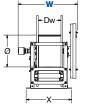
2,000

3/4"

1"

1"

165



SMPL-5100

SMPL-625

SMPL-650

SMPL-675

126

92

110

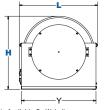
135

3

4

5

6



Technical Data Sheets Available On Website

SP SERIES :: REEL SPECIFICATIONS

SWIVEL

- · Machined from solid brass 90° full-flow NPT swivel inlets
- Electroless nickel plated steel 90° swivel on 1" models
- External fluid path with in-line electroless nickel plated steel full-flow NPT swivel on 1½" and 1½" models
- · Swivel Seals: NITRILE (AFLAS on 1" models)

DESIGN & STRUCTURE

- · Reel features a sturdy box-style frame design
- · Reel adjusts to wall, floor, vehicle & overhead positions
- · Heavy gauge 1/4" steel base for maximum strength
- Reinforced steel frame provides maximum strength & stability
- Long lasting self-lubricated flange bearings for smooth rotation
- · Heavy duty 1" stainless steel pinch-proof rollers
- Enclosed factory tuned & matched cartridge-style spring motor
- Non corrosive stainless steel pawl spring
- · Cast iron lock ring with non-sparking bronze pawl
- Multi-position lock ratchet mechanism secures hose at desired length

WARNING: Cancer and reproductive Harm – See page 15 for more information – www.P65Warning.ca.gov



TOP REQUESTED UPGRADES & ACCESSORIES

SEE PAGE 13 FOR ADDITIONAL ACCESSORIES



UPGRADE'TO NITRILE OR RUBBER HOSE ////

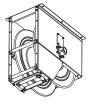
NITRILE HOSE: Premium high quality, oil resistant, multi-purpose hose. The high tensile spiral synthetic yarn reinforcement provides excellent kink resistance. Temperature range: -20° F to +212° F.

SYNTHETIC RUBBER HOSE: Versatile general purpose hose. The synthetic rubber tube and cover resists heat, sunlight, ozone, and weathering. Temperature range -40° F to +212° F



UPGRADE TO STAINLESS STEEL SWIVEL

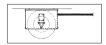
STAINLESS STEEL CAPTIVE BEARING SWIVEL / STAINLESS STEEL IN-LINE SWIVEL: the stainless steel swivel is machined from solid 304 stainless steel for increased corrosion resistance. These optional stainless steel swivel are available for 1½" and 1½" models.





ADDITIONAL MOUNTING PATTERNS

"BXIX": Ceiling Mount. Use for stretch, recover, or lift.



STRETCH With Or Without Roller Guide Special Spring Motor Required, Consult Factory



"BXCX": Wall Mount Use for lift.



MADE IN THE USA SINCE 1923

STATIC DISCHARGE CABLE REELS

COXREELS® SD Series "Static Discharge" cable reels are built heavy duty and designed for long lasting performance. They are specifically designed to be used in combustible environments where the static buildup could ignite a spark and subsequent explosion. Static discharge or grounding reels are commonly paired with fuel hose reels.

SD SERIES

SIZE INDEX

1

			CABLE			LESS CA	BLE	SIZE
	MODEL	FT.	O.D. W/JACKET	APRX. LBS.	MODELS	MODEL	APRX. LBS.	INDEX
	GALVANIZED	CABLE						
	SD-50	50	5/32"	20	EZ-SD-50	SDL-50	18	1
	SD-100	100	5/32"	32	EZ-SD-100	SDL-100	28	2
_	STAINLESS S	TEEL CABI	E					
	SD-50-1	50	5/32"	20	EZ-SD-50-1	SDL-50	18	1
	SD-100-1	100	5/32"	32	EZ-SD-100-1	SDL-100	28	2

11"

141/2"

To order EZ-Coil® equipped models less cable, please add prefix "EZ-"

Υ

6"

6"

N

4"

Mounting Pattern

Χ

21/2"

21/2"

Base

SD & SDH SERIES :: REEL SPECIFICATIONS

STATIC DISCHARGE

- Available with 7 strand x 7 wire galvanized steel or stainless steel 3/32" cable
- High visibility orange vinyl cable cover (0.D.= 5/32" with cable cover)
- Includes cable, ball stop & 50 Amp grounding clamp (100 Amp copper grounding clamp available, consult factory)

DESIGN & STRUCTURE

- Compact static discharge cable reel available in spring rewind or direct hand crank retraction
- Commonly paired with fuel reels & used in combustible environment for grounding purposes
- Guide arm adjusts to wall, floor, vehicle & overhead positions
- \bullet Solid one piece, heavy gauge $^{1\!/\!4}$ steel base for maximum stability
- 1" solid steel axle & lubricated precision bearings for smooth rotation
- · Bottom of base is not powder coated to ground reel
- Controlled retraction speed up to 80% slower on
 The models
- · Enclosed factory tuned & matched cartridge-style spring motor
- Non corrosive stainless steel spring, pawl & zinc plated ratchet
- Multi-position non-sparking lock ratchet mechanism secures cable at desired length

w	<u> </u>
	H

37/8"



REEL DIMENSIONS Technical Data Sheets Available On Website

н

111/2'

15'

Overall Dimensions

WARNING: Cancer and reproductive Harm – See page 15 for more information – www.P65Warning.ca.gov

TOP REQUESTED UPGRADES & ACCESSORIES

SEE PAGE 13 FOR ADDITIONAL ACCESSORIES



ORDER EZ-COIL® MODELS

EZ-Coil® is a patented controlled retraction technology offered exclusively on Coxreels' Safety Series reels. It retracts up to 80% slower than conventional reels, resulting in workplace safety, protection from injury & costly property damage.



ORDER DOUBLE GLAMP

Heavy duty clamps made from zinc plated steel. Both clamps are rated for 50 amp. Each has a jaw opening of 1.06" and a steel spring.



ORDER 100 AMP CLAMP

Heavy duty copper clamp designed for heavy grounding requirements. It has a jaw opening of 1.06" and a steel spring.





SPRING DRIVEN DEF HOSE REELS

DEF SERIES

COXREELS® DEF Series are equipped with a stainless steel external full-flow swivel and chemical resistant Viton® seals to provide a safe, reliable Diesel Exhaust Fluid (DEF) dispensing solution. The swivel is easy to access for simple seal maintenance and fast DEF dispenser hose installation. Coxreels® professional DEF reeling systems are available in heavy-duty single pedestal (SH Series) or supreme-duty dual pedestal (T Series) configurations. Both versatile designs are outfitted with Coxreels' original Super Hub™ dual axle support systems to increase stability and reduce vibration during operation, making these reels the perfect DEF handling solutions for either stationary or rugged mobile applications.

DEF SERIES Models are equipped with DEF hose. Note: Do not exceed listed hose O.D. to obtain maxi

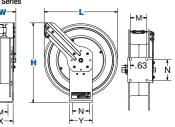
			iosi				LESS HOSE		
MODEL	I.D.	0.D.	FT.	PSI	APRX. LBS.	EZ-COIL MODELS	MODEL	APRX. LBS.	SIZE INDEX
DEF-SH SERIES									
-	1/2"	7/8"	50	300	-	-	*SHL-N-450-BBX	46	1
SH-N-525-DF-BBX	3/4"	11/16"	25	300	52	EZ-SH-525-DF-BBX	SHL-N-525-DF-BBX	45	2
SH-N-550-DF-BBX	3/4"	1 ¹ /16"	50	300	69	EZ-SH-550-DF-BBX	SHL-N-550-DF-BBX	56	3
DEF-T SERIES									
-	1/2"	3/4"	50	300	-	-	*TSHL-N-450-BBX	55	4
-	3/4"	11/16"	35	300	-	-	*TSHL-N-535-DF-BBX	67	5
TSH-N-550-DF-BBX	3/4"	11/16"	50	300	83	EZ-TSH-550-DF-BBX	TSHL-N-550-DF-BBX	70	5
-	1"	1 ¹ /2"	35	300	-	-	TSHL-N-635-BBX	71	6
-	1"	11/2"	50	300	-	-	TSHL-N-650-BBX	77	7
DEF-XTM SERIES									
XTM-LP-550-DF-BBX	1"	11/2"	50	300	94	-	-	-	8

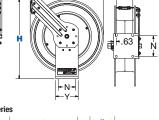
* EZ-Coil® option only available on these less hose models. Please add prefix "EZ-"

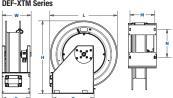
REEL DIMENSIONS Technical Data Sheets Available On Website

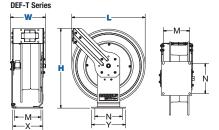
SIZE INDEX	w	н	L	Х	Y	М	N		
1	81/4"	211/4"	19½"	6"	6"	4"	5"		
2	93/8"	211/4"	19½"	6"	6"	4"	5"		
3	97/8"	251/2"	24"	6"	6"	4"	5"		
4	93/8"	211/4"	19½"	8"	9"	7"	8"		
5	97/8"	251/2"	24"	8"	9"	7"	8"		
6	10"	251/2"	24"	8"	9"	7"	8"		
7	12"	251/2"	24"	8"	9"	7"	8"		
8	101/8"	261/8"	241/16"	10"	15"	829/32"	10"		
	(Overall Dimension	s	Ba	ise —	Mounting Pattern —			















DEF SERIES :: REEL SPECIFICATIONS

SWIVEL

- Non-corrosive stainless steel 90° full flow NPT swivel for Diesel Exhaust Fluid (DEF) dispensing applications.
- Swivel seals: Viton[®]

· DEF dispensing hose designed to convey the high-purity, aqueous urea solution DEF. Temperature Range: -40°F to +257°F

- On SH Models only Sturdy single pedestal reel features Coxreels' exclusive Super Hub™ dual axle support system
- On T Models only Sturdy dual pedestal reel features Coxreels' exclusive Super Hub™ triple axle support system. Stainless Steel rollers on 3/4" & 1" models
- On XTM Models only Fully welded box frame construction, welded seams & redundant flanges. Wider frames feature Coxreels' exclusive Super Hub™ triple axle support system. Stainless Steel rollers
- · On SH & T Models only Guide arm adjusts to wall, floor, vehicle & overhead positions. Solid one piece, heavy gauge 1/4" steel base & support posts for maximum strength. 1" solid steel axle & lubricated precision bearings for smooth rotation
- · Enclosed factory tuned & matched cartridge-style spring motor
- · Non corrosive stainless steel spring, pawl & zinc plated ratchet
- · Multi-position non-sparking lock ratchet mechanism secures cable at desired length

WARNING: Cancer and reproductive Harm - See page 15 for more information - www.P65Warning.ca.gov



TOP REQUESTED UPGRADES & ACCESSORIES



ORDER EZ-COIL® MODELS

EZ-Coil® is a patented controlled retraction technology offered exclusively on Coxreels' Safety Series reels. It retracts up to 80% slower than conventional reels, resulting in workplace safety, protection from injury & costly property damage.



UPGRADE TO SOLID ROLLERS

Heavy duty machined from solid plastic rollers. Only for T Series 1/2" models and SH Series.





SEE PAGE 13 FOR ADDITIONAL ACCESSORIES

SAME - THE SERIES

SPRING DRIVEN FUEL HOSE REELS



FUEL SERIES :: REEL SPECIFICATIONS

SWIVEL

- Machined from solid brass 90° full-flow NPT swivel inlet for fuel dispensing applications. Electroless nickel plated steel swivel on 1" models
- · Swivel seals: Nitrile

HOSE

- Fuel dispensing hose designed to convey non-aromatic fuels including diesel, kerosene, fuel oil & heating oil.
 Temperature Range: -20°F to +190°F
- (On -GS Models only) Fuel dispensing hose designed to convey aromatic fuels.

DESIGN & STRUCTURE

- On SH Models only Sturdy single pedestal reel features Coxreels' exclusive Super Hub™ dual axle support system
- On T Models only Sturdy dual pedestal reel features Coxreels' exclusive Super Hub™ triple axle support system. Stainless Steel rollers on 3/4" & 1" models
- On XTM Models only Fully welded box frame construction, welded seams & redundant flanges. Wider frames feature Coxreels' exclusive Super Hub™ triple axle support system. Stainless Steel rollers
- On SP Models only Reel features a sturdy box-style frame. Reinforced steel frame provides maximum strength & stability. Heavy duty 1" stainless steel pinch-proof rollers
- On SH & T Models only Guide arm adjusts to wall, floor, vehicle & overhead positions. Solid one piece, heavy gauge ¼" steel base & support posts for maximum strength. 1" solid steel axle & lubricated precision bearings for smooth rotation
- · Enclosed factory tuned & matched cartridge-style spring motor
- Non corrosive stainless steel spring, pawl & zinc plated ratchet
- Multi-position non-sparking lock ratchet mechanism secures cable at desired length



WARNING: Cancer and reproductive Harm – See page 15 for more information – www.P65Warning.ca.gov

COXREELS® Fuel Dispensing Reels are designed to handle various non-aromatic fuel applications including diesel, kerosene, fuel oil and heating oil. Coxreels® professional fuel dispensing reels are available in heavy-duty single pedestal (SH Series), supreme-duty dual pedestal (T Series) or box-style frame (SP Series) configurations. These fuel reels are an essential component found in utility, ground support, and bulk liquid handling transport services mounted on fuel storage & dispensing systems, fuel/lube trucks, aircraft refuelers, and tank trucks. The convenient uncoiling systems with the added hose control allow the operator to efficiently handle fuel transfers.

FUEL HOSE SERIES

Models are equipped with fuel hose. Note: Do not exceed listed hose O.D. to obtain maximum length.

		ľ	OSE				LESS HOS	E	SIZE
MODEL	I.D.	0.D.	FT.	PSI	APRX. LBS.	EZ-COIL MODELS	MODEL	APRX. LBS.	INDEX
FUEL HOSE SH S	IRII S								
SHF-N-525	3/4"	13/16"	25	300	52	EZ-SHF-525	*SHFL-N-525	45	1
FUEL HOSE T SEI	RIES								
TSHF-N-535	3/4"	13/16"	35	300	77	EZ-TSHF-535	TSHFL-N-535	67	2
TSHF-N-550	3/4"	13/16"	50	300	83	EZ-TSHF-550	*TSHFL-N-550	70	2
TSHF-N-575	3/4"	13/16"	75	300	93	-	TSHL-N-575-BXN	73	3
TSHF-N-635	1"	11/2"	35	300	92	-	TSHL-N-635-BXN	71	4
TSHF-N-650	1"	11/2"	50	300	98	-	TSHL-N-650-BXN	77	3
FUEL HOSE XTM	SERI	ES							
XTMF-LP-550	3/4"	1 ¹ /16"	50	300	94	-	-	-	5
XTMF-LP-550-GS	3/4"	1 ¹ /16"	50	300	94	-	-	-	5
XTMF-LP-575	3/4"	1 ¹ /16"	75	300	101	-	-	-	5
XTMF-LP-650	1"	11/2"	50	300	114	-	-	-	6
XTMF-LP-650-GS	1"	11/2"	50	300	114	-	-	-	6
FUEL HOSE SP S	ERIES	3							
SLPF-550	3/4"	1 ¹ /16"	50	300	99	-	SLPL-550	86	7
SLPF-575	3/4"	1 ¹ /16"	75	300	136	-	SLPL-575	117	8
SLPF-5100	3/4"	1 ¹ /16"	100	300	151	-	SLPL-5100	126	8
SLPF-625	1"	11/2"	25	300	106	-	SLPL-625	90	9
SLPF-650	1"	11/2"	50	300	139	-	SLPL-650	109	10
SLPF-675	1"	11/2"	75	300	193	-	SLPL-675	148	11

^{*} EZ-Coil® option only available on these less hose models. Please add prefix "EZ-"

REEL DIMENSIONS Technical Data Sheets Available On Website

SIZE INDEX	W	Н	L	Х	Y	M	N
1	93/8"	211/4"	19½"	6"	6"	4"	5"
2	97/8"	251/2"	24"	8"	9"	7"	8"
3	12"	251/2"	24"	8"	9"	7"	8"
4	10"	251/2"	24"	8"	9"	7"	8"
5	10 ¹ /8"	261/8"	24 ¹ /16"	10"	15"	8 ²⁹ /32"	10"
6	123/4"	261/8"	24 ¹ /16"	123/4"	15"	11 ¹¹ /16"	10"
SIZE INDEX	W	Н	L	Х	Υ	Ø	Dw
7	195⁄8"	201/2"	227/8"	153/8"	211/2"	101/2"	71/2"
8	195⁄8"	241/2"	263/8"	153/8"	25"	101/2"	71/2"
9	21"	201/2"	227/8"	15 ³ /8"	211/2"	10 ¹ /2"	71/2"
10	21"	241/2"	263/8"	15 ³ /8"	25"	101/2"	71/2"
11	21"	281/2"	303/8"	153/8"	29"	101/2"	71/2"
	Overall Dimensions		S	Ba	ise —	Mountin	g Pattern

TOP REQUESTED UPGRADES & ACCESSORIES

SEE PAGE 13 FOR ADDITIONAL ACCESSORIES



ORDER EZ-COIL® MODELS

EZ-Coil® is a patented controlled retraction technology offered exclusively on Coxreels' Safety Series reels. It retracts up to 80% slower than conventional reels, resulting in workplace safety, protection from injury & costly property damage.



UPGRADE TO SOLID ROLLERS

Heavy duty machined from solid plastic rollers. Only for T Series 1/2" models and SH Series.



DUAL HYDRAULIC HOSE REELS TOMP & 1275HP SERIES

COXREELS® TDMP Series "Dual Hydraulic" hose reels have similar features to their related series, but have been redesigned to handle dual hydraulic applications. With a variety of reel configurations and mounting options to select from, you can mount our reels on mobile or stationary site applications -- practically anywhere a dual hose reel is needed. Moreover, these heavy duty reels are engineered and built with longevity in mind; a long-lasting

SPRING DRIVEN DUAL HYDRAULIC SERIES

								
		HOSE				LESS HO	SE	SIZE
MODEL	I.D.	0.D.	FT.	PSI	APRX. LBS.	MODEL	APRX. LBS.	INDEX
TDMP SERIES				tandard with d nperature 212		nose banded together e	every 2-3 fee	et with
TDMP-N-350	3/8"	11/16"	50	3,000	104	TDMPL-N-350	79	1
TDMP-N-450	1/2"	13/16"	50	2,500	106	TDMPL-N-450	79	1



HAND CRANK DUAL HYDRAULIC SERIES

TO CIC WITE DOTAL TITIDIO (OLIC DEIXIES											
LESS HOSE											
MODEL	DESCRIPTION	INLET	OUTLET	CAPACITY 1/4" I.D.	CAPACITY 3/8" I.D.	PSI	APRX. LBS	SIZE			
1125HP SERIES	10,000 psi - two 1/4" 9 10,000 psi can be easily						aulic tools r	equiring			
1275HPL-4-8	Rim Rewind	1/4"	1/2"	135'	85'	10,000*	37	2			
1275HPL-4-8-C	Geared Crank	1/4"	1/2"	135'	85'	10,000*	43	2			
1275HPL-4-8-A	Air Motor	1/4"	1/2"	135'	85'	10,000*	50	2			
1275HPL-4-8-E	Electric Motor	1/4"	1/2"	135'	85'	10,000*	68	2			
1275HPL-4-12	Rim Rewind	1/4"	1/2"	200'	125'	10,000*	39	3			
1275HPL-4-12-C	Geared Crank	1/4"	1/2"	200'	125'	10,000*	45	3			
1275HPL-4-12-A	Air Motor	1/4"	1/2"	200'	125'	10,000*	52	3			
1275HPL-4-12-E	Electric Motor	1/4"	1/2"	200'	125'	10,000*	70	3			

SUFFIX "4" OUTLET/ADAPTER OPTIONS

The option "4" is standard but can be adapted for your specific need. Simply replace "4" with an "A, B, C or D" option:

- **A** = -4 JIC Male # **7818**
- B = -5 JIC Male # 7817 & 1/2" x 3/8" Reducer # 7540
- C = 1/4" BSP Female # 7821
- D = M14 X 1 5 Female # 7848

*Use of non-standard outlet/adapter options may reduce typical working pressure safety. Refer to page 52 for specific pressure ratings

REEL DIMENSIONS Technical Data Sheets Available On Website

		W		Н				Y					
SIZE INDE	X CRANK / SPRING	ELEC.	AIR	CRANK / SPRING	ELEC.	L	Х	CRANK / SPRING	ELEC.	M	N	Ø	Dw
1	115/8"	-	-	251/2"	-	24"	8"	9"	-	7"	8"	-	-
2	171/2"	201/4"	191/4"	185/8"	191/8"	175/8"	133/8"	153/8"	16"	117/16"	10"	61/4"	8"
3	211/2"	241/4"	231/4"	185/8"	191/8"	175/8"	173/8"	153/8"	16"	157/16"	10"	61/4"	12"
			Overall Di	mensions -				— Base —		Mounting	Pattern	Dru	ım 💳

TDMP & 1275HP SERIES :: REEL SPECIFICATIONS

TDMP SERIES

- External fluid path with dual port 90° full-flow 1/2" ORB port swivel inlet
- · Swivel Seals: TEFLON
- Sturdy dual pedestal design with Coxreels' exclusive Super Hub $^{\text{TM}}$ triple axle support system
- · One-sided supply/return hookup
- · Enclosed factory tuned & matched cartridge-style spring motor · Non-corrosive stainless steel spring, pawl & zinc plated ratchet
- · Multi-position lock ratchet mechanism secures hose at desired length

1275HP SERIES

- Two high pressure 90° full-flow melanized steel 1/4"
- Swivel Seals: VITON®
- Designed for dual hydraulic emergency rescue systems & other high pressure hydraulic tools
- · Sturdy all welded steel "A" frame, not bolted to strengthen the reel structure
- · Two low profile outlet risers & open drum slot design for flat smooth hose wrap (must specify the type of outlets, see outlet options)
- · Reliable direct gear drive on motor driven models - NO CHAIN

WARNING: Cancer and reproductive Harm – See page 15 for more information - www.P65Warning.ca.gov



TOP REQUESTED UPGRADES & ACCESSORIES

SEE PAGE 13 FOR ADDITIONAL ACCESSORIES



UPGRADE'TO SOLID ROLLERS ON'TOMP

Heavy duty machined from solid plastic rollers. Only for T Series 1/2" models and SH Series.





/ADD 3=WAY/ROLLERS ON 1275HP

3-way open spool roller assembly with 1.5 chrome-plated machined steel spools & 1.5 stainless steel tubing bottom roller & powder coated steel brackets. Weight: Add 14 lbs. to reel weight.



ADD PINLOCK TO MOTORIZED MODELS ////

The spring-loaded lock pin assembly is designed to lock & secure the reel, even in mobile conditions over rough terrain.



1600 **SERIES**

1600 SERIES :: REEL SPECIFICATIONS

SWIVEL

- 1660 models Nickel plated steel 90° full-flow NPT swivel inlet
- 1680 models- In-line nickel plated steel full-flow NPT swivel inlet
- · Swivel Seals: NITRILE

DESIGN & STRUCTURE

- · All welded hybrid frame with added bolts
- · Exclusive low profile outlet riser & open drum slot design for flat smooth hose wrap
- · Permanently lubricated self-aligning pillow block bearings for trouble-free & smooth rotation
- · Adjustable tension brake to prevent "free-wheeling" during operation
- (On hand crank models) Long-handled locking pin to secure reel from rotation during transport or storage
- · Reliable chain & sprocket drive on motor driven models · Solid steel direct hand crank with smooth round handle
- · All metal bevel crank and gear construction

COXREELS® 1600 Series features the most versatile symmetric reel design in the market today. This feature -rich reel series is the most versatile in the marketplace and features nearly endless component configurations on a robust platform for any conceivable application. Targeted for the tough demands of customers requiring various dimensional choices, the series offers flexible size envelopes for any given hose capacity. The 1600 series hybrid frame offers unique accessories and upgrades which allow for application tailoring resulting in enhanced

1600 SERIES

performance and usability.

- ALL REELS SUPPLIED LESS HOSE

LESS HOSE													
		Optional				DIMEN	SIONS						
MODEL	Hose Cap.	Hose	DW	L		W					APRX.		
WODEL	1" I.D.	Cap. 3/4" I.D.	DRUM WIDTH	DISC SIZE	CRANK	ELEC.	AIR/ HYD.	Н	Х	Y	LBS		
1660 SERIES	- 4000	PSI											
1660-0820	50'	60'	8"	20"	237/8"	215/8"	203/8"	213/4"	15"	201/4"	54		
1660-1520	100'	150'	15.5"	20"	313/8"	291/8"	277/8"	213/4"	221/2"	201/4"	68		
1660-0924	100	130	9.5"	24"	353/8"	231/8"	217/8"	251/4"	16 ¹ /2"	231/4"	72		
1660-2820			28"	20"	437/8"	415⁄8"	403/8"	213/4"	35"	201/4"	94		
1660-2024	200'	275'	20"	24"	357/8"	335/8"	323/8"	251/4"	27"	231/4"	91		
1660-1128			11.5"	28"	273/8"	251/8"	237/8"	291/4"	18 ¹ /2"	26 ¹ /4"	88		
1660-2824	300'	450'	28"	24"	437/8"	415⁄8"	403/8"	251/4"	35"	231/4"	107		
1660-2228	400'	550'	22"	28"	377/8"	355/8"	343/8"	291/4"	29"	261/4"	112		
1660 SERIES	- 1500 l	PSI											
	Hose	Optional				DIMEN	SIONS						
MODEL	Cap.	Hose	DW	L		W					APRX.		
WODLL	1 ¹ /2" I.D.	Cap. 1 ¹ / ₄ " I.D.	DRUM WIDTH	DISC SIZE	CRANK	ELEC.	AIR/ HYD.	Н	Х	Υ	LBS		
1680-1520			15.5"	20"	287/8"	291/8"	277/8"	213/4"	221/2"	201/4"	68		
1680-1124	50'	55'	11.5"	24"	213/8"	215/8"	203/8"	291/4"	15"	261/4"	73		
1680-0828			8"	28"	247/8"	251/8"	237/10"	251/4"	181/2"	231/4"	82		
1680-2024	100'	130'	20"	24"	333/8"	335/8"	323/8"	251/4"	27"	231/4"	91		
1680-1328	100	130	13.5"	28"	267/8"	271/8"	257/10"	291/4"	201/2"	261/4"	92		
1680-3324	200'	200'	33"	24"	463/8"	465/8"	453/8"	251/4"	40"	231/4"	117		
1680-2428	200	200	24"	28"	373/8"	375/8"	363/8"	291/4"	31"	26 ¹ /4"	114		



MOTORIZE THE REWIND OF YOUR REEL / ////

Featuring a lubricated chain and a zinc plated steel sprocket, the 1600 Series drive system provides a smooth, continuous rewind on motorized reels. Choose from several motor options shown in the table below.

SEE PAGE 22 FOR ADDITIONAL MOTOR ACCESSORIES

	SUFFIX	TYPE	DESCRIPTION	ADD ON LBS
	Α	AIR - 4 VANE	ALUMINUM BODY AIR MOTOR	8
	AB	AIR - 6 VANE	CAST IRON AIR MOTOR	8
	С	FRONT HAND CRANK	BEVEL GEARED CRANK	3
	E	12 V DC, 1/3 HP	REVERSIBLE	13
	ED	12 V DC, ½ HP EXP.	EXPLOSION PROOF, REVERSIBLE	26
	EF	24 V DC, 1/3 HP	REVERSIBLE	13
	EB	24 V DC, 1/2 HP EXP.	EXPLOSION PROOF, REVERSIBLE	26
	EA	115 V AC, 1/2 HP EXP.	EXPLOSION PROOF REVERSIBLE AC RECTIFIED	26
	EJ	230 V AC, 1/2 HP EXP.	EXPLOSION PROOF REVERSIBLE AC RECTIFIED	26
Г	Н	HYDRAULIC	END PORTED 9/16-18 UNF	6



WARNING: Cancer and reproductive Harm - See page 15 for more information - www.P65Warning.ca.gov

TOP REQUESTED UPGRADES & ACCESSORIES

SEE PAGE 13 FOR ADDITIONAL ACCESSORIES



ADD ROLLERS

4-WAY ROLLERS: 4-way enclosed pinch-proof stainless steel rollers are 1 in diameter supported by powder coated steel brackets.

3-WAY ROLLERS: 3-way open spool roller assembly with 1.5 chrome-plated machined steel spools & 1.5 stainless steel tubing bottom roller & powder coated steel brackets.



UPGRADE'TO STAINLESS STEEL

STAINLESS STEEL CAPTIVE BEARING SWIVEL: Featuring heavy duty ball bearings for smooth rotation and increased side load capabilities, the stainless steel swivel is machined from solid 304 stainless steel for increased corrosion resistance.

STAINLESS STEEL FLUID PATH: This options uses the same swivel as described in the stainless steel swivel upgrade and couples it to a upgraded 304 stainless steel plumbing axle to improve the corrosion resistance of the entire fluid path.



ADD UNIVERSAL ROLLERS ////

4-WAY ROLLERS: 4-way enclosed pinch-proof stainless steel rollers are 1" in diameter

3-WAY ROLLERS: 3-way open spool roller assembly with 1.5" chrome-plated machined steel spools and 1.5" stainless steel

Rollers mounted on universal bracket with 4 various positions 0°, $30^\circ,\,60^\circ,\,90^\circ.$ Made from steel, powder coat black.



IDUFR GEARS AVAILABUE

Reduce drum speed & increase torque. Available in three sizes : 1:2 ratio, 1:3 ratio, and 1:4 ratio, they are factory installed on the motor kits.



ACCESSORIES

SWIVELS & O-RING COMPATIBILITY CHART

		Brass	Zinc Plated Steel	Electroless Nickel Plated Steel	Stainless Steel	Aluminum	Melonized Steel		_					D/V/ eline itabilit				-					ting is not	listed	1.		
	1/4"	•	•		•		•	1						= Fair													
	3/8"	•	•		•			1								<u></u>		BASED)									
Available	1/2"	•	•		•			1							M M	BASE	ACID	EUM B		300°F)				Œ			
Swivel I.D. Female NPT fittings	3/4"	•			•			1		+25°F)	0°F))°F)	0°F)		KEROSENE	(PETROLEUM BASED)	IC A	(PETROLEUM		TO 30	_		300°F)	T0 400°F)			WATER (UP TO 200°F)
(*BSPT fittings available)	1"			•	•			1	E E	T0 +2	T0 20	TO 30	T0 40	EZE	<u> </u>	PETRO	Ę	= -	8, ,	7 (200°F	(COLD	ES	ELOW		ш	WATER	(UP TO
	1 1/2"			•	•	•		1	ACETYLENE	AIR (-30°F	(+25°F T0 200°F)	(200°F TO 300°F)	(300°F TO 400°F)			S	HYDROCHLORIC	MOTOR	MATURAL	DXYGEN (200°FT0	DXYGEN (COLD)	PESTICIDES	STEAM (BELOW	STEAM (300°F	VAGE		Ä
	2"			•	•			1	ACE	AIR	AIR	AIR	AIR	ANT	FUE FUE	GREA	ξ	<u> </u>	NAT	X	Š	PES	STE	STE	SEWA	SEA	MA
Available	Buna	•	•	•	•	•		 →	1	1	1	3	4	2	1	1	3	1	1 1	4	2	2	4	4	1	1	1
Swivel Seals	EPDM	•	•	•	•	•		→	1	1	1	2	4	1	4	4	2	4	4 1	4	2	4	1	2	1	1	1
(Refer to O-Ring Compatibility Chart for	Viton®	•	•	•	•	•	•	 →	1	2	1	1	1	2	1	1	1	1	1 1	2	1	1	2	3	2	2	2
desired application)	AFLAS			•	•				1	3	1	1	1	1	2	2	1	2	1 1	4	2	1	2	3	1	1	1



Brass Swivels

CNC machined from solid brass swivels are built for general multi-purpose applications. Configured in a 90 degree fluid path with full flow designed. Working pressure up to 3000 PSI & -40°F to 400°F*



Zinc Plated Steel Swivels

Machined from strong low carbon steel and configured in a 90 degree fluid path with full flow designed. Zinc plated steel swivels are recommended for non-corrosive applications. Working pressure up to 5000 PSI & -40°F to 400°F*



Electroless Nickel Plated Steel Swivels

Machined from strong low carbon steel and configured in a 90 degree fluid path with full flow designed. Nickel plated steel swivels are recommended for mildly corrosive applications. Working pressure up to



Stainless Steel Swivels

Machined from high quality, pure 316 stainless steel and configured in a 90 degree fluid path with full flow design. Stainless steel swivels offer superior corrosion protection. Working pressure up to 5000 PSI & -40°F to 400°F*.



In-line Swivels

Nickel plated steel or stainless steel swivel configured in an in-line fluid path with full flow design. Working pressure up to 1,500 PSI for 11/2" I.D. & 1,000 PSI for 2" I.D. -40°F to 400°F*.

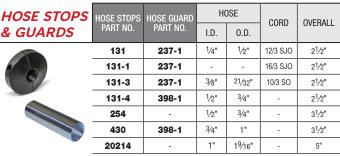


Melonized Steel Swivels

Configured in a 90 degree fluid path with 1/4" ports, melonized steel swivels are used for hydraulic applications. Working pressure up to 10,000 psi & -5°F to 400°F*.

*Temperature rating depends on the seal type selected

4000 PSI & -40°F to 400°F* **REEL SERIES MOUNTING & ROLLER BRACKETS** MP & PART NO. £, РС 15720 Swing Bracket For vertical surface mounting, allows reel to swing 180°. Powder coated crinkle black 1/4" steel. Weight: 5 lbs. 15725 Swivel Bracket For horizontal surface mounting, ball bearing rotation, allows reel to swivel 345°. 15721 Powder coated crinkle black heavy gauge steel. Weight: 6 lbs. NOT FOR USE IN CEILING APPLICATIONS. **EZ-Up Bracket** Reel easily slides in & out for easy over-head mounting. Use as an alternative to 15723 the #MR-1 Must be ordered with #15724 for "I" or "H" beam installations. Weight: EZ-Up "I" or "H" Beam Adapter Must be ordered with #15723. Powder coated crinkle black, all steel construction. 15724 Weight: 5 lbs. **Mounting Bracket** MR-1 For overhead mounting, fits 3" to 8 $^{1}/_{2}$ " flange on "I" or "H" beam. Powder coated crinkle black $^{3}/_{16}$ " bent steel. Weight: MRT-1 4RB 4-Way Roller Bracket Heavy gauge steel, powder coated Coxreels Available in stainless steel (4RB-SS). Weight: 1 lbs.



	254	ı	-		1/2"	3/4"		-	3	1/2"
	430	430 20214		I-1	3/4"	1"		-	3	1/2"
	2021				1"	19/16"		-		5"
PVC INLET HO ASSEMBLIES	OSE	PAF	RT NO.		FITTINGS	3	I.D.	LENG	îTH	PSI
		515	50-1.5	1/4" Male x Female NPT			1/4"	18		300
		515	3-1.5	3/8" M	ale x Fema	ale NPT	3/8"			300
		5154		1/2" M	ale x Fema	ale NPT	1/2"	18		300
No.		515	55-1.5	3/4" N	//ale x Mal	e NPT	3/4"	18		300



5150-1.5	1/4" Male x Female NPT	1/4"	18"	300
5153-1.5	3/8" Male x Female NPT	3/8"	18"	300
5154-1.5	1/2" Male x Female NPT	1/2"	18"	300
5155-1.5	3/4" Male x Male NPT	3/4"	18"	300
5224-1.5	3/8" Male x Male NPT	3/8"	18"	3,000
5256-1.5	1/2" Male x Male NPT	1/2"	18"	2,500
5290-1.5	3/4" Male x Male NPT	3/4"	18"	1,500
5304-1.5	1/4" Male x Male NPT	1/4"	18"	5,000
5336-1.5	3/8" Male x Male NPT	3/8"	18"	4,000

BEND
RESTRICTORS

0	

ADD SUFFIX	I.D.	DESCRIPTION	PSI
-ВХВ	1/4"	Black PVC Bend Restrictor	300
-BXB	3/8"	Black PVC Bend Restrictor	300
-ВХВ	1/2"	Black PVC Bend Restrictor	300

Designed to limit the degree of bending without compromising the integrity of the hose assembly while also preventing the hose-end from kinking, excessive wearing, & tearing.







1/4"-3/4"

ACCESSORIES

MODEL UPGRADES & ADDITIONS			AV	All A	ABLE FOR SERIES				SPEED CONTROLLERS FOR		MOTOR OPTIONS							
		PART NO.		$\overline{}$		1185		$\overline{}$	MOTORIZED MODELS	PART NO.	Ε	ЕВ		EA			A A	В
	Spring Loaded Lock Pin The spring-loaded lock pin assembly is designed to lock & secure the reel, even in mobile conditions over rough terrain.	9077	•	•					Explosion Proof Stationary Push Button Switch For 12V D.C. applications, must be used with solenoid. Cast 3/4" N.P.T. hub inlet.	20882	•							
LOCK	3-Way Pin Lock Kit 3 Positions - Pin locks reel with heavy duty 3/4" solid steel spin. Disengages for free unwind. Can be used to activate	16702						•	Vapor Proof Junction Box Includes box cover & gasket, has three 3/4" N.P.T. hubs.	20883	•	•	•	•	•			
REWIND	witch for electric rewind. Universal Bracket Kit 4 various positions 0°, 30°, 60°, 90° for mounting bevel crank on either side	16400							General Purpose Reversing Switch For direct starting & reversing of A.C. rewind motor.	15210				•				
of the real, includes removable center guard cap for easy bearing access. Made from powder coated steel.	of the reel. Includes removable center guard cap for easy bearing access.	7406		•					Sealed Push Button Switch Weather proof, dust proof momentary contact. To be used with solenoid. 30 AMP.	20876	•	•	•		•			
		7700 24" disc size 8176			•	•	•		Solenoid Relay 12V D.C. for activating motor.	20877	•		•					
Gear Guards Guards beveled gears or chain & sprocket from dirt & foreign matter, while also protecting operator from injury.	Guards beveled gears or chain & sprocket from dirt & foreign matter, while also protecting	8176-1 24" disc size 8176-2 28" disc size			-	•			Circuit Breaker 50 amp automatic reset, circuit breaker. A circuit breaker is recommended for all 12V D.C. explosion proof motors.	20878	•		•					
	16601-122 20" disc size 16602-138 24" disc size 16602-180 28" disc size						•	Switch Box (Includes #20876, #20877, & #20878 & all parts needed to assemble the entire switch box) - Casing is powder coated crinkle black.	8281	•		•						
	Brawny Reel Upgrade Available for 100 &1125 Series for 3,000 PSI (BX) or 1125 -5,000 PSI (BH) - 10 gauge plates welded into each	Prefix model BX	•	•					Electrical Box & Switch Installs on any DC electric motor kit. Push button switch mounts to frame. or to 3-Way Pin Lock.	16780-12 12 VDC 16780-24	•		•					_
disc to keep them from bowing. Prevents deformation & eventual crushing of the drum that can be caused by hose pressure. The center drum has been thickened from 16GA to 14GA.	Prefix model BH		•					- Works with all guards and accessories. 115/230 AC/Volt Variable Speed Controller	24 VDC 20875		•		•	•			_	
	High Temperature Drag Brake For 1/2" models	7429-1-4	Ī	•		T	T	T	- 10-amp fuse. - On/off push button switch. - Forward/reverse feature.	20070								
	High Temperature Drag Brake For 3/4" models	7429-1-5		•		1			115/230 AC/Volt Variable Speed Controller - 10-amp fuse 0n/off push button switch.	20874				•		•		
	3 Way Brake A 3-position brake with lock, friction & free spinning positions. Easily clears brackets & guards for gloved-hand operation. In locked position, does not protrude past front of reel.	16703						•	115/230 AC/Volt Variable Speed Controller 10-amp fuse. Switch not included	20873				•		•		_
	Heavy Duty Band Brake Steel band lined with brake friction material. Tension is adjusted with a wing nut or a knob by hand (no tools required) Increased braking power - Increased brake life Easier & more precise brake adjustment (control).	8340		•	•				12 Volt DC Electric Motor								+	-
(A)		8302 8302-1			4	•	1	1	Variable Speed Controller On/off push button switch. • Relay, 50-amp circuit breaker.	20872	•		•					
		90° Swivel				•		•	Forward/reverse feature. 12 Volt DC Electric Motor								+	_
2	Bevel Crank Handle Holster Universal design mounts to either side of the reel with independent mounting holes. Features chained retaining pin to keep handle in place.								Variable Speed Controller On/off push button switch. • Relay, 50-amp circuit breaker.	20871	•		•					
		16704			•	•	•	•	12 Volt DC Electric Motor Variable Speed Controller • Switch not included	20870	•		•					
	Hose Strain Relief Kit	HSRK-050 1/2" Hose		•		\perp			Electric Motor Speed Controller								+	_
	 Allows the hose to be secured against the drum. 	HSRK-075 3/4" Hose		•	•				For AC motors	20868				•				
The clamp provides a strain relief when the hose is fully extended from the reel. Allow the hose to be routed between the riser connection & the hose clamp with a proper bend radius.	when the hose is fully extended from the reel.	HSRK-100 1" Hose		•	•			•	Fixed speed - 50% less Control Valve Control valve for No. 4 Gast Air	15212							•	_
	HSRK-125 11/4" Hose HSRK-150			+	•		•	Motor available upon request Control Valve Control valve for No. 6 Gast Air	15212-1							•	,	
	11/2" Hose						ľ	Motor available upon request										



WARNING: Cancer and reproductive Harm – See page 15 for more information – www.P65Warning.ca.gov



CUSTOMIZE YOUR REEL

FROM CONCEPT TO COMPLETION



CUSTOMIZE YOUR REEL WITH COXREELS CUSTOM PRODUCTS:

Our engineering capabilities and manufacturing processes allow us to design and build top quality products for any conceivable application where reels are needed.

- Customize fluid paths/axles or create custom brackets, mounts, and accessories.
- Integrate with your specific hardware, systems, or devices.
- . Modify drums, add divider disks, manipulate openings, or integrate hose handling devices.
- . Combine features of various reel model lines, creating your own hybrid reel.
- Create custom retraction systems.
- Increase temperature and pressure capabilities, or multiply
- The possibilities are only limited by your imagination!

POWDER COAT OPTIONS*

3 digit suffix for spring driven or 4 digit suffix for hand crank & motorized models.







-RXX or -RXXX Red



-GXX or -GXXX



-KXX or -KXXX Gloss Black



-CXX or -CXXX Crinkle Black



-WXX or -WXXX White



-NXX or -NXXX Green

*Minimum quantity & or dollar amount may apply



SAFETY REWIND SYSTEM

EZ-Coil® is a patented controlled retraction technology offered exclusively on Coxreels' Safety Series reels. EZ-Coil® retracts up to 80% slower than conventional reels, resulting in workplace safety, protection from injury & costly property damage.

NOBODY SHOULD BE WITHOUT EZ-COIL®!



ised on an independent evaluation performed by COXREELS. Dending on certain conditions, results may vary.



SAFETY FIRST



SAFETY INFORMATION BEFORE CHOOSING AND USING ALL

OUS INJURY, DEATH AND DESTRUCTION OF PROPERTY can result from improper selection or improper use of products described in this catalog. Since to control over the number and variety of applications for which its products may be purchased or the conditions under which they may be used gence), or otherwise, for any loss or damage shall in no case exceed the price paid for proc

NOTE: All designs, specifications, and dimensional data contained in this book are subject to change without notice. No additional warranties, express or implied, including warranties of merchantability for fitness for a particular purpose, are created by the descriptions and depictions of the products on in this book.



PROP 65

compliance of California's Proposition 65, oxreels will be applying warning labels to all uplicable products with regard to chemicals lown to the state of California to cause uncer or reproductive harm.

All reels will carry the following warning

Parts and components will carry warning labels relative to the respective materials used.

For more information see http://www.coxreels.com/prop65.html



WARNING

This product can expose you to chemicals including nickel, which are known to the State of California to cause cancer, and chemicals including chromium, which are known to the State of California to cause birth defects or other reproductive harm

For more information: www.P65Warnings.ca.gov/produ



INDUSTRY CATALOGS -


















PRODUCT CATALOGS -



















CORPORATE HEADQUARTERS:

Tempe, Arizona USA

P: 480.820.6396 F: 480.820.5132

Toll Free: 800.COX.REEL

www.coxreels.com info@coxreels.com

INTERNATIONAL:

EUROPE / MIDDLE EAST / AFRICA

P: +44 (0) 1536 464 990 F: +44 (0) 1536 464 999

www.crireels.com sales@crireels.com



CATALOG: LT-CMIIC23

MINING REELS CATALOG