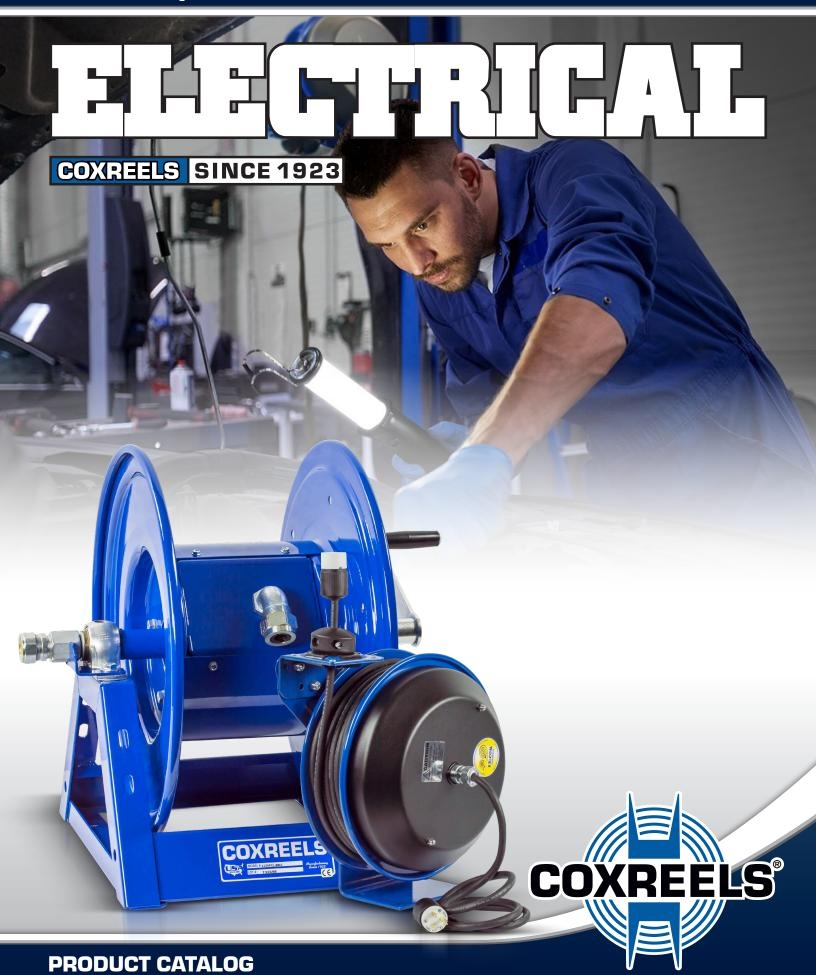
# HOSE, CORD & CABLE REELS



# ELECTRICAL REELS



Hose, cord and grounding cable reels are essential equipment in the aviation industry and specifically in the aircraft maintenance and ground support segments. Reels are the preferred choice for managing hoses or neatly and conveniently storing them.

### The Recognized Industry Leader

Coxreels is wholesale only since 1923. Our product is made to high standards, supplying industrial grade product to distributors and OEMs worldwide. We are recognized as the leader in the reeling industry. We have been providing the most complete and diverse line of hose, cord, and cable reels for 10 decades!

### The Most Complete Line of Electric Reels in the Market

Electrical cord reels are an essential component for delivering industrial-grade power sources where you need it, without the fuss of tangled extension cords getting in the way, taking up precious room and time. Add efficiency to your worksite, all while increasing safety by reducing trip hazards of excess cord out, with our durable and reliable power cord (PC) reels, which supply steady power to your tools and machinery. Choose from a variety of accessories to attach on the businessend of our power reels. With a variety of light options to choose from, you'll never be left in the dark again when the job needs to get done. Coxreels® has remained steadfast and focused on manufacturing high quality, industrial grade cord reels, and our electrical reels are no exception.

### **Proven reeling solutions to electrical needs!**

Coxreels ${\mathbb B}$  has the broadest, most complete line of reels, perfectly suited to help you get the job done – efficiently and effectively. We got you covered!

- Electrical Contractors
- Workstations / Work Benches
- Service / Utility Trucks
- Power Tools
- Battery Charging
- Airports
- Municipalities / Railroads / DOT

- Portable Light Source
- Service Garages
- Construction Sites
- Manufacturing Plants
- Fire Stations / Police Stations
- Power Plants / Solar / Hydroelectric
- Security

Our versatile and wide reel selection handles various capacities and comes in different sizes to suit any construction requirement. Our standard reeling devices suggested in this catalog are already specified to meet the needs of the electrical markets. Coxreels also has the engineering power to design and build custom reels, so please consult the factory if you cannot locate a reel that will work with your equipment, we will be happy to assist you with a solution.

**VALUE THE DIFFERENCE...** 

Make COXREELS your reel choice!



# PROFESSIONAL GRADE FEATURES

## A HIGHER LEVEL OF STANDARDS



**CPC™ POWDER COAT** 

Our blue powder coat finish is long lasting, chip resistant & rust inhibiting



**BRASS SWIVEL** 

External fluid path. machined from solid brass, full flow, swivel for simple seal maintenance



STEEL AXLE

1" solid steel axle & lubricated bearings for extra strength & durability. Not a hollow tube & no. fluid travels through it



### STEEL CONSTRUCTION

High-Quality steel construction provides superior strenght and durability for heavy-duty applications in commercial and industrial settings



**COMPONENT COVER** 

External CPC powder coated steel components cover for simple slip ring routine maintenance



**EZ-COIL® SERIES** 

A patented safety system that retracts up to 80% slower than conventional reels



All steel rolled edges & ribbed discs for added safety strength & durability



**CARTRIDGE MOTOR** 

Enclosed factory tuned & matched cartridge style motor for safe & easy replacement



**LOW PROFILE RISER** 

Low profile riser with open drum slot allows for smooth even hose wraps that will not pinch or bind your hose. NO HUMP!



**ALL WELDED STEEL** "A" FRAME

All welded steel "A" frame for strength & durability.

NOT BOLTED!




### **2 YEAR WARRANTY**

Coxreels proudly stands behind our reels as they are built to last!



### **USA MADE, QUALITY** & SUPPORT

We take great pride in designing, building & supplying the world's finest reels made right here in the U.S.A.



# VISIT US

Coxreels is committed to providing our customers with the ultimate online experience as they navigate through the most complete and diverse line of hose, cord, and cable reels.

We hope that you enjoy the fresh look and feel of our updated website and find that this portal serves as a valuable resource for you!



www.coxreels.com • 1.800.Cox.REEL









# PC<sup>10</sup> SERIES

### COMPACT POWER CORD REELS




COXREELS® PC10 Series Power-Cord Series is a unique compact addition to our original line of power cord and light reels. This ground-breaking design sets a new bar as the ideal cord management solution capable of fulfilling any commercial or industrial application where space is limited. Modeled after the LG "Little Giant" Series, this Series is equipped with a continuous radius grommet style power cord guide and a unique C-PEP™ Composite hub featuring excellent chemical resistance and additional strength at cold temperatures.

### PC 10 SERIES

		C	ORD					SIZE
MODEL	ACCESSORY	AWG / NO COND.	CORD FT.	TYPE	VOLTS	AMPS	APRX. LBS.	INDEX
<b>FOR INDOOR USE</b>	ONLY!	All models rate	ed at 115 volt	s, 60 hz sing	le phase only			
PC10-3016-A	Single Industrial Receptacle <sup>†</sup>	16/3	30	SJ0	115	13	14	1
PC10-3012-A		12/3	30	SJ0	115	20	17	1
PC10-3012-B	Quad "4 Plug" Industrial Receptacle†	12 / 3	30	SJ0	115	20	18	1
PC10-3016-F	Duplex G.F.C.I. Metal Industrial Receptacle <sup>†</sup>	16/3	30	SJ0	115	13	16	1
PC10-3012-F	-	12/3	30	SJ0	115	20	19	1
PC10-3016-X	With Cord, Less Accessory	16/3	30	SJ0	300	13	14	1
PC10-3012-X		12/3	30	SJ0	300	20	18	1
PC10L-3016	Less Cord, Less Accessory	16/3	30*	SJ0	300	13	11	1
PC10L-3012		12/3	30*	SJ0	300	20	11	1

\*Consult factory with 4 conductor requirements.

### **PC**<sup>10</sup> **SERIES**:: **REEL SPECIFICATIONS** UL Listed<sup>†</sup>:: Accessories only



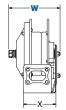
- External heavy gauge CPC<sup>™</sup> powder coated steel components cover for simple slip ring routine maintenance
- · Electrical current runs through a 25AMP / 600V rated slip ring
- · Include 5' lead cable & grounding plug (except on less cord models)

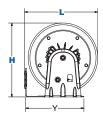
### DESIGN & STRUCTURE

- Compact & lightweight spring driven cord reel save space & facilitate workplace organization
- CoxComposite™ grommet with continuous radius design that does not pinch or catch the cord during operation
- Solid one piece, 12GA steel base & support post for maximum stability
- 1/2" solid steel axle & lubricated precision bearings for smooth rotation
- · Enclosed factory tuned & matched cartridge-style spring motor
- Non-corrosive CoxComposite™ ratchet hub with self lubricating bronze bearings secures cord at desired length
- · See page 14 for electrical accessories

**REEL DIMENSIONS** Technical Data Sheets Available On Website

SIZE INDEX	W	Н	L	Х	Υ	М	N
1	73/8"	105/8"	101/2"	45/8"	83/8"	21/2"	6"
	Overa	II Nimonei	one	Ra	CΩ	Mounting	Pattern





### *TOP REQUESTED UPGRADES & ACCESSORIES*

SEE PAGE 10 FOR ADDITIONAL ACCESSORIES



### UPGRADE'YOUR L'EAD CABLE"

Upgrade the reach of your reel by requesting a 10' lead cable instead of the standard 5'.





### **COMPACT POWER LIGHT REELS**

# PC<sup>10</sup> SERIES



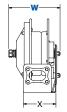
### PC 10 SERIES

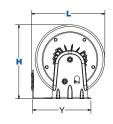
TU JLIIIL	•							
		C	ORD					SIZE
MODEL	ACCESSORY	AWG / NO COND.	CORD FT.	TYPE	VOLTS	AMPS	APRX. LBS.	INDEX
FOR INDOOR USE	ONLY!	All models rat	ed at 115 volt	s, 60 hz sing	le phase only			
PC10-3016-C	Fluorescent Tube Light - Shock Absorbing & Shatter Resistant	16/3	30	SJT0	115	0.3	15	1
PC10-3016-D	Fluorescent Angle Light with Tool Tap Plug <sup>†</sup>	16/3	30	SJT0	115	13	16	1
PC10-3016-E	Incandescent Caged Drop Light with Tool Tap Plug <sup>†</sup>	16/3	30	SJT0	115	13	14	1

\*Consult factory with 4 conductor requirements.



Overall Dimens







Listed† :: Accessories only

### PC10 SERIES :: REEL SPECIFICATIONS

### SLIP RING

- External heavy gauge CPC™ powder coated steel components cover for simple slip ring routine maintenance
- Electrical current runs through a 25AMP / 600V rated slip ring
- Include 5' lead cable & grounding plug (except on less cord models)

### DESIGN & STRUCTURE

- Compact & lightweight spring driven cord reel save space & facilitate workplace organization
- CoxComposite<sup>™</sup> grommet with continuous radius design that does not pinch or catch the cord during operation
- Solid one piece, 12GA steel base & support post for maximum stability
- ½" solid steel axle & lubricated precision bearings for smooth rotation
- Enclosed factory tuned & matched cartridge-style
   spring motor
- Non-corrosive CoxComposite<sup>™</sup> ratchet hub with self lubricating bronze bearings secures cord at desired length
- · See page 14 for electrical accessories

### **TOP REQUESTED UPGRADES & ACCESSORIES**

SEE PAGE 10 FOR ADDITIONAL ACCESSORIES



UPGRADE YOUR LEAD CABLE

Upgrade the reach of your reel by requesting a 10' lead cable instead of the standard 5'.

Mounting Pattern





# PC SERIES

### **POWER CORD REELS**



PC SERIES :: REEL SPECIFICATIONS

c(VL)us Listed SA Listed \*\*

- External heavy gauge CPC™ powder coated steel components cover for simple slip ring routine maintenance
- · Electrical current runs through a 25AMP / 600V rated slip ring (35AMP on select models)
- Include 5' lead cable & grounding plug (except on less cord models)

- · Single pedestal cord reel with space saving design facilitates workplace organization
- · Guide arm adjusts to wall, floor & overhead positions
- Solid one piece, heavy gauge  $1\!/4\text{"}$  steel base & support post for maximum stability
- Coxreels' exclusive Super Hub™ dual axle support system on models with size index #4
- 1" solid steel axle & lubricated precision bearings for smooth rotation
- Controlled retraction speed up to 80% slower on models
- Enclosed factory tuned & matched cartridge-style spring motor
- · Non-corrosive stainless steel spring, pawl & zinc plated ratchet
- · Multi-position lock ratchet mechanism secures cord at desired length
- · See page 14 for electrical accessories

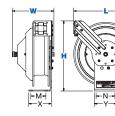
**COXREELS®** PC Series spring driven "Power Cord" reels are heavy duty, industrial grade power sources. They replace tangled extension cords and self-retract to increase safety, productivity and efficiency. Modeled after the P and SH Series, the PC Series are designed for long-lasting, trouble-free performance even under the most demanding conditions.

### PC SERIES

MODEL ACCESSORY AWG CORD TYPE VOLTS AMPS APRX.									SIZE
MODEL	ACCESSORY	AWG / NO COND.	CORD FT.	TYPE	VOLTS	AMPS	APRX. LBS.	MODELS	INDEX
FOR INDOOR U	SE ONLY!	All models ra	ited at 11	5 volts,	60 hz sin	gle phase	e only.		
PC13-3516-A <sup>†</sup>	Single Industrial	16 / 3	35	SJ0	115	13	34	-	1
PC13-5016-A <sup>†</sup>	Receptacle†	16 / 3	50	SJ0	115	13	36	EZ-PC13-5016-A	1
PC19-7516-A <sup>†</sup>		16 / 3	75	SJ0	115	13	60	-	3
PC24-0016-A <sup>†</sup>		16 / 3	100	SJ0	115	13	73	EZ-PC24-0016-A	4
PC13-3512-A <sup>†</sup>	ie.	12/3	35	SJ0	115	20	37	-	1
PC13-5012-A <sup>†</sup>		12 / 3	50	SJ0	115	20	40	EZ-PC13-5012-A	1
PC19-7512-A <sup>†</sup>		12/3	75	SJ0	115	20	67	-	3
PC24-0012-A <sup>†</sup>		12 / 3	100	SJ0	115	20	81	EZ-PC24-0012-A	4
PC13-3512-B <sup>†</sup>	Quad "4 Plug"	12 / 3	35	SJ0	115	20	38	-	1
PC13-5012-B <sup>†</sup>	Industrial Receptacle†	12 / 3	50	SJ0	115	20	41	EZ-PC13-5012-B	1
PC19-7512-B <sup>†</sup>	8 8 1	12 / 3	75	SJ0	115	20	68	-	3
PC24-0012-B†		12 / 3	100	SJ0	115	20	84	EZ-PC24-0012-B	4
PC13-3516-F <sup>†</sup>	Duplex G.F.C.I. Metal Industrial Receptacle <sup>†</sup>	16 / 3	35	SJ0	115	13	36	-	1
PC13-5016-F <sup>†</sup>	illuusiilai Necepiacie	16 / 3	50	SJ0	115	13	38	EZ-PC13-5016-F	1
PC19-7516-F <sup>†</sup>		16 / 3	75	SJ0	115	13	60	-	3
PC24-0016-F <sup>†</sup>		16 / 3	100	SJ0	115	13	73	EZ-PC24-0016-F	4
PC13-3512-F <sup>†</sup>		12 / 3	35	SJ0	115	20	39	-	1
PC13-5012-F <sup>†</sup>	0	12 / 3	50	SJ0	115	20	42	EZ-PC13-5012-F	1
PC19-7512-F <sup>†</sup>		12 / 3	75	SJ0	115	20	67	-	3
PC24-0012-F <sup>†</sup>		12 / 3	100	SJ0	115	20	83	EZ-PC24-0012-F	4
PC19-7516-X	With Cord, Less Accessory	16 / 3	75**	SJ0	115	13	60	-	3
PC24-0016-X	Lood Albodology	16 / 3	100**	SJ0	115	13	71	EZ-PC24-0016-X	4
PC13-5012-X <sup>††</sup>		12 / 3	50**	SJ0	115	20	40	EZ-PC13-5012-X	1
PC19-7512-X		12 / 3	75**	SJ0	115	20	66	-	3
PC24-0012-X		12 / 3	100**	SJ0	115	20	81	EZ-PC24-0012-X	4
PC17-3510-X <sup>††</sup>		10 / 3	35**	S0	115	30	62	-	2
PC17-5010-X <sup>††</sup>		10 / 3	50**	S0	115	30	67		2
PC13L-5016**	Less Cord, Less Accessory	16 / 3	50*	SJ0	115	25	31	EZ-PC13L-5016	1
PC19L-7516	2000 / 10000001 y	16 / 3	75*	SJ0	115	25	52	-	3
PC24L-0016		16 / 3	100*	SJ0	115	25	62	EZ-PC24L-0016	4
PC13L-5012 <sup>††</sup>		12 / 3	50*	SJ0	115	25	29	EZ-PC13L-5012	1
PC19L-7512		12 / 3	75*	SJ0	115	25	53	-	3
PC24L-0012		12 / 3	100*	SJ0	115	25	64	EZ-PC24L-0012	4
PC17L-5010 <sup>††</sup>		10 / 3	-	-	115	35	49	-	2

### **REEL DIMENSIONS** Technical Data Sheets Available On Website

SIZE INDEX	W	Н	L	Х	Υ	М	N
1	81/2"	147/8"	13 <sup>1</sup> /2"	5"	6"	3"	5"
2	11"	185⁄8"	17"	6"	6"	4"	5"
3	10 <sup>1</sup> /8"	21"	19 <sup>1</sup> /2"	6"	6"	4"	5"
4	101/4"	251/2"	24"	6"	6"	4"	5"
Overall Dimensions				□ Ba	ise	Mountine	n Pattern -



### *TOP REQUESTED UPGRADES & ACCESSORIES*

SEE PAGE 10 FOR ADDITIONAL ACCESSORIES



### ORDER EZ-COIL® MODELS

EZ-Coil® is a patented controlled retraction technology offered exclusively on Coxreels' Safety Series reels. It retracts up to 80% slower than conventional reels, resulting in workplace safety, protection from injury & costly property damage.



### UPGRADE'TO SOLID ROLLERS

Heavy duty machined from solid plastic rollers.



### UPGRADE YOUR LEAD CABLE

Upgrade the reach of your reel by requesting a 10' lead cable instead of the standard 5'





### **POWER LIGHT REELS**

# PC SERIES



**COXREELS®** PC Series spring driven "Power Cord" reels are heavy duty, industrial grade power sources. They replace tangled extension cords and self-retract to increase safety, productivity and efficiency. Modeled after the P and SH Series, the PC Series are designed for long-lasting, trouble-free performance even under the most demanding conditions.

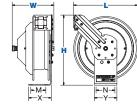
### PC SERIES

T G JLIIIL		C	ORD						
MODEL	ACCESSORY	AWG / NO COND.	CORD FT.	TYPE	VOLTS	AMPS	APRX. LBS.	MODELS	SIZE INDEX
FOR INDOOR U		All model	s rated a	t 115 vo	lts, 60 hz	single pl	nase only		
PC13-3516-C†	Fluorescent Tube Light - Shock Absorbing & Shatter Resistant <sup>†</sup>	16 / 3	35	SJT0	115	0.3	35	-	1
PC13-5016-C†		16 / 3	50	SJT0	115	0.3	37	EZ-PC13-5016-C	1
PC24-0016-C		16 / 3	100	SJT0	115	0.3	75	EZ-PC24-0016-C	3
PC13-3516-D†	Fluorescent Angle Light with Tool Tap Plug <sup>†</sup>	16 / 3	35	SJT0	115	13	35	-	1
PC13-5016-D†	7	16 / 3	50	SJT0	115	13	37	EZ-PC13-5016-D	1
PC24-0016-D		16 / 3	100	SJT0	115	13	73	EZ-PC24-0016-D	3
PC13-3516-E <sup>†</sup>	Incandescent Caged Drop Light with Tool Tap Plug <sup>†</sup>	16 / 3	35	SJT0	115	13	34	-	1
PC13-5016-E <sup>†</sup>		16 / 3	50	SJT0	115	13	36	EZ-PC13-5016-E	1
PC19-7516-E		16 / 3	75	SJT0	115	13	60	-	2
PC24-0016-E		16 / 3	100	SJT0	115	13	73	EZ-PC24-0016-E	3
PC-13-5016-H <sup>†</sup>	Industrial Duty LED Light	16/3	50	SJT0	115	.17	37	EZ-PC13-5016-H	1
PC-13-5016-K	Super-Bright LED Light with Tool Tap on Handle	16 / 3	50	SJT0	115	.17	37	EZ-PC13-5016-K	1
PC-13-5016-M	Compact Super-Bright LED Light	16/3	50	SJT0	115	.17	37	EZ-PC13-5016-M	1

\*Consult factory with 4 conductor requirements. \*\*When not using specified cord type capacity may vary.

### **REEL DIMENSIONS** Technical Data Sheets Available On Website

SIZE INDEX	W	Н	L	Х	Υ	М	N
1	81/2"	147/8"	131/2"	5"	6"	3"	5"
2	10 <sup>1</sup> /8"	21"	19 <sup>1</sup> /2"	6"	6"	4"	5"
3	101/4"	251/2"	24"	6"	6"	4"	5"





### SLIP RING

- External heavy gauge CPC<sup>™</sup> powder coated steel components cover for simple slip ring routine maintenance
- Electrical current runs through a 25AMP / 600V rated slip ring (35AMP on select models)
- Include 5' lead cable & grounding plug (except on less cord models)

### DESIGN & STRUCTURE

- Single pedestal cord reel with space saving design facilitates workplace organization
- · Guide arm adjusts to wall, floor & overhead positions
- Solid one piece, heavy gauge 1/4" steel base & support post for maximum stability
- Coxreels' exclusive Super Hub™ dual axle support system on models with size index #4
- 1" solid steel axle & lubricated precision bearings for smooth rotation
- Controlled retraction speed up to 80% slower on models
- Enclosed factory tuned & matched cartridge-style spring motor
- Non-corrosive stainless steel spring, pawl & zinc plated ratchet
- Multi-position lock ratchet mechanism secures cord at desired length
- · See page 14 for electrical accessories

### <u>TOP REQUESTED UPGRADES & ACCESSORIES</u>

SEE PAGE 10 FOR ADDITIONAL ACCESSORIES



### ORDER EZ-GOIL® MODELS

EZ-Coil® is a patented controlled retraction technology offered exclusively on Coxreels' Safety Series reels. It retracts up to 80% slower than conventional reels, resulting in workplace safety, protection from injury & costly property damage.



### UPGRADE TO SOLID ROLLERS

Heavy duty machined from solid plastic rollers.



### UPGRADE YOUR LEAD CABLE

Upgrade the reach of your reel by requesting a 10' lead cable instead of the standard 5'.





C SERIES

### DUAL PURPOSE HOSE REELS - AIR/ELECTRIC



COXREELS® C Series "Combination" spring driven air hose/electric cord reels are two reels in one compact assembly. They are perfect for applications that require pneumatic air and an electrical power feed. The single expanded mounting base creates stability and adds to the convenience of one mounting pattern. This series is also available in dual hose combinations.

### C SERIES

	Do not exceed	listed hose 0.D	. to obtain maximu	ım lenath
--	---------------	-----------------	--------------------	-----------

		HOS	E & C(	RD							SIZE
MODEL	ACCESSORY	AWG / NO COND.	CORD FT.	TYPE	AMPS.	I.D.	0.D.	FT.	PSI	APRX. LBS.	INDEX
FOR INDOOR USE	ONLY!	Coxreels electrouble-free a	tric and p ssemblie	neumati s. All Mo	c hose ree dels rated:	ls opera 115 vo	ate as two lts, 3*cond	indepe luctors	ndent, s , 60hz si	elf-retractir ngle phase	ig 50 foot
C-L350-5016-A	Single Industrial Receptacle <sup>†</sup>	16 / 3	50	SJ0	13	3/8"	5/8"	50	300	79	1
C-L350-5012-A	The same of the sa	12 / 3	50	SJ0	20	3/8"	5/8"	50	300	84	1
C-L350-5012-B	Quad "4 Plug" Industrial Receptacle <sup>†</sup>	12 / 3	50	SJ0	20	3/8"	5/8"	50	300	85	1
C-L350-5016-C	Fluorescent Tube Light - Shock Absorbing & Shatter Resistant	16 / 3	50	SJT0	0.3	3/8"	5/8"	50	300	79	1
C-L350-5016-D	Fluorescent Angle Light with Tool Tap Plug <sup>†</sup>	16 / 3	50	SJT0	13	3/8"	5/8"	50	300	79	1
C-L350-5016-E	Incandescent Caged Drop Light with Tool Tap Plug <sup>†</sup>	16 / 3	50	SJT0	13	3/8"	5/8"	50	300	79	1
C-L350-5016-F	Duplex G.F.C.I. Metal Industrial Receptacle <sup>†</sup>	16 / 3	50	SJ0	13	3/8"	5/8"	50	300	79	1
C-L350-5012-F	-	12 / 3	50	SJ0	20	3/8"	5/8"	50	300	84	1
C-L350-5016-X	With Hose, With Cord, Less Accessory	16 / 3	50	SJ0	13	3/8"	5/8"	50	300	78	1
C-L350-5012-X	V	12 / 3	50	SJ0	20	3/8"	5/8"	50	300	83	1
C-L350L-5016L-X	Less Hose, Less Cord.	16 / 3	50	N/A	25	3/8"	5/8"	50	300	71	1
C-L350L-5012L-X	Less Cord, Less Accessory	12 / 3	50	N/A	25	3/8"	5/8"	50	300	71	1

### C SERIES :: REEL SPECIFICATIONS SWIVEL & LEAD CABLE

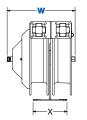
- External fluid path with machined from solid brass 90° full-flow NPT swivel inlet
- Swivel Seals: NITRILE
- External CPC™ powder coated steel components cover for simple slip ring routine maintenance
- · Include 5' lead cable & grounding plug (except on less cord models)

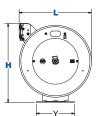
### DESIGN & STRUCTURE

- · Compact two reel assembly for air/electric applications, each reel operates independently
- · Guide arm adjusts to wall, floor & overhead positions
- · Single expanded, 1/4" steel mounting base for increased stability & space efficiency
- One mounting pattern allow ½ the installation time required to install 2 reels at one station
- 1" solid steel axle & lubricated precision bearings for smooth rotation
- · Enclosed factory tuned & matched cartridge-style spring motor
- · Non corrosive stainless steel spring, pawl & zinc plated ratchet
- · Multi-position lock ratchet mechanism secures hose/cord at desired length
- · See page 14 for electrical accessories

**REEL DIMENSIONS** Technical Data Sheets Available On Website

SIZE INDEX	W         H         L           16"         185/8"         17"           Overall Dimensions		L	Х	Υ	М	N
1			17"	8"	9"	7"	8"
	Over	all Dimens	sions —	Bas	se —	Mountin	g Pattern





### TOP REQUESTED UPGRADES & ACCESSORIES

SEE PAGE 10 FOR ADDITIONAL ACCESSORIES



### UPGRADE'TO NITRILE OR RUBBER HOSE

NITRILE HOSE: Premium high quality, oil resistant,multi-purpose hose. The high tensile spiral synthetic yarn reinforcement provides excellent kink resistance. Temperature range: -20° F to +212° F.

SYNTHETIC RUBBER HOSE: Versatile general purpose hose. The synthetic rubber tube and cover resists heat, sunlight, ozone, and weathering. Temperature range -40° F to +212° F



### UPGRADE TO SOLID ROLLERS

Heavy duty machined from solid plastic rollers.





### UPGRADE YOUR L'EAD CABLE

Upgrade the reach of your reel by requesting a 10' lead cable instead of the standard 5'.





# HAND GRANK & MOTORIZED POWER CORD REELS 1125PC SERIES

**COXREELS®** 1125PCL Series professional-grade hand crank and motorized cord reels feature a drum-located, easy to access slip ring assembly for simple routine maintenance and a sturdy all-welded "A" frame built to efficiently handle the most demanding of tasks. The unique permanently lubricated and self-aligning pillow block bearings at each end of the drum allow smooth rotation and are specifically designed for rough, heavy-duty applications. These innovative models handle long length of 12/3 Gage or 10/3 Gage SO type power cord.

### 1125PC SERIES

ALE HELEGOOF LEED ELGO COND								
LESS CORD								
MODEL	12/3 S0	10/3 S0	VOLTS	AMPS	APRX. LBS.	SIZE INDEX		
1125PCL-8 <mark>-X</mark>	250'	200'	600	30	35	1		
1125PCL-8M-X	250'	200'	600	45	35	1		



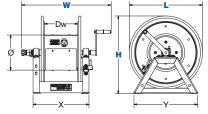
### SUFFIX "X" OPTIONS FOR YOUR REEL

Featuring a direct gear drive, the 1125PC Series drive system is more dependable and maintenance free than a chain and sprocket. A solid steel ring gear is directly welded to the side of the disc for added rigidity and strength. Choose from several motor options shown in the table below.

SUFFIX	TYPE	DESCRIPTION	ADD ON LBS
Α	AIR - 4 VANE	ALUMINUM BODY AIR MOTOR	8
AB	AIR - 6 VANE	CAST IRON AIR MOTOR	8
C	FRONT HAND CRANK	BEVEL GEARED CRANK	3
E	12 V DC, 1⁄3 HP	REVERSIBLE	13
ED	12 V DC, 1/2 HP EXP.	EXPLOSION PROOF, REVERSIBLE	26
EF	24 V DC, 1/3 HP	REVERSIBLE	13
EB	24 V DC, 1/2 HP EXP.	EXPLOSION PROOF, REVERSIBLE	26
EA	115 V AC, 1/2 HP EXP.	EXPLOSION PROOF REVERSIBLE AC RECTIFIED	26
EJ	230 V AC, 1/2 HP EXP.	EXPLOSION PROOF REVERSIBLE AC RECTIFIED	26
Н	HYDRAULIC	END PORTED 9/16-18 UNF	6

	SIZE INDEX	W			Н				١	/		
l		CRANK	ELEC.	AIR / HYD.	CRANK	ELEC.	L	Х	CRANK	ELEC.	Ø	Dw
	1	211/2"	215/8"	187/8"	181/2"	191/8"	171/2"	133⁄8"	15 <sup>1</sup> /4"	16"	81/2"	8"
_				Overall D	mensions -			— Base —		Drı	ım —	

### 1125PCL Series



# 1125PCL Series - Motorized Ø

### 1125PCL SERIES:: REEL SPECIFICATIONS

- Drum-located slip ring assembly with easy to access cover for simple routine maintenance
- · Available with 30 Amps or 45 Amps, 600 Volt rated slip ring assembly (see chart)

### DESIGN & STRUCTURE

- · All welded steel "A" frame construction to strengthen the reel structure
- · Narrow width for convenient installation in restricted spaces
- · Permanently lubricated self-aligning pillow block bearings for trouble-free & smooth rotation
- "Cable Keeper" to prevent the lead cable from whipping or twisting
- · Adjustable tension brake to prevent "free-wheeling" during operation
- · Long-handled locking pin to secure reel from rotation during transport or storage
- · Reliable direct gear drive on motor driven models - NO CHAIN
- · Solid steel direct hand crank with smooth round handle

### **TOP REQUESTED UPGRADES & ACCESSORIES**

SEE PAGE 10 FOR ADDITIONAL ACCESSORIES





4-way enclosed pinch-proof stainless steel rollers are 1 in diameter supported by powder coated steel brackets. Weight: Add 10 lbs. to reel weight.



### ADD 3-WAY ROLLERS ////

3-way open spool roller assembly with 1.5 chrome-plated machined steel spools & 1.5 stainless steel tubing bottom roller & powder coated steel brackets. Weight: Add 14 lbs. to reel weight.



### ADD PINIOCK TO MOTORIZED MODELS

The spring-loaded lock pin assembly is designed to lock & secure the reel, even in mobile conditions over







# 112Y SERIES COMPACT HAND CRANK HOSE, CORD OR CABLE STORAGE REE

# CORD OR CABLE STORAGE REELS



COXREELS® 112Y Series hand crank hose reels are lightweight, compact, versatile reels to store and maintain your hose or cord. Save time and effort while increasing the safety of your work environment. The standard 112Y reels feature a sturdy "U" shaped frame and all steel construction make this one tough little reel. The 112Y-CM reels have a high quality one piece 1" steel tube frame structure.

### 112Y SERIES - ALL REELS SUPPLIED LESS HOSE / CORD

LESS HOSE / CORD											
MODEL		CABLI	E I.D.*		HOSI	E I.D.	APRX.	SIZE INDEX			
WIODEL	8/3	10/3	12/3	16/3	3/8"	1/2"	LBS.				
112Y SERIES											
112Y-4	40	75	150	300	50	30	10	1			
112Y-8	80	135	300	-	100	55	14	2			
112Y-12	150	225	-	-	150	75	20	3			
112Y-CM SERI	ES - CADDY N	OUNT									
112Y-8-CM	80	135	300	-	100	55	13	4			
112Y-12-CM	150	225	-	-	150	75	19	5			

\*Cable length based on SJ cord type

### 112Y SERIES: REEL SPECIFICATIONS

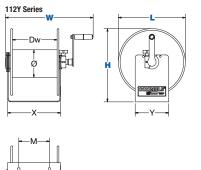
- · Professional grade, compact & lightweight hand crank reels to store & maintain hose, cord, cable, wire, rope, tape, chain & more.
- Open drum design for no hassle hose wrap
- · Open port for easy pass through for any type of hose, cord or cable
- · Hose, cord or cable not included.

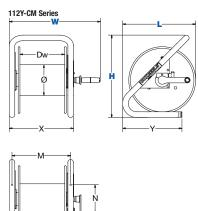
### DESIGN & STRUCTURE

- Solid one piece 10GA steel "U" shaped frame
- · Base has holes for temporary or permanent installation
- · Adjustable tension brake to prevent "free-wheeling" during operation, transport or storage
- Control bar prevents hose, cord or cable from slipping off
- (On 112Y-CM only) High quality one piece 1" steel tube frame structure
- (On 112Y-CM only) "Caddy Mount" offers convenient portability
- · Direct hand crank rewind

### **REEL DIMENSIONS** Technical Data Sheets Available On Website

SIZE INDEX	W	н	L	Х	Υ	M	N	Ø	Dw
1	121/4"	131/8"	12"	6"	6"	4"	3"	51/2"	41/2"
2	15 <sup>3</sup> ⁄4"	13½"	12"	91/2"	6"	51/2"	3"	51/2"	8"
3	201/4"	131/8"	12"	14"	6"	10"	3"	51/2"	121/2"
4	163⁄8"	143⁄4"	13"	111/2"	105/8"	101/2"	51/4"	51/2"	8"
5	207/8"	143/4"	13"	16"	105/8"	15"	51/4"	51/2"	121/2"
	Overall Dimensions			Race Mounting Pattern			Dr	ıım —	





# **COXREELS® FEATURE**

### The access port & open drum allow for quick & easy use of hose cord or cable

The open drum & access port lets the hose/cord/ cable quickly & easily pass thru to the center of the drum where it can be quickly wrapped up for easy storage.





# SPRING DRIVEN, HAND CRANK & MOTORIZED REELS ACCESSORIES

MOUNTING 8	2		SER	IES
ROLLER B				
		PART NO.	ပ	PC
	Swing Bracket For vertical surface mounting (only stationary installations),	15720		•
و ا	allows reel to swing 180°. Powder coated crinkle black $^{1/4}$ " steel. Weight: 5 lbs.	15725	•	
	Swivel Bracket For horizontal surface mounting (only stationary installations), ball bearing rotation, allows reel to swivel 345°. Powder coated crinkle black heavy gauge steel. Weight: 6 lbs. NOT FOR USE IN CEILING APPLICATIONS.	15721	•	•
	EZ-Up Bracket  Reel easily slides in & out for easy overhead mounting. Use as an alternative to the #MR-1. Must be ordered with #15724 for "I" or "H" beam installations. Weight: 6.5 lbs.	15723		•
	EZ-Up "I" or "H" Beam Adapter Must be ordered with #15723. Powder coated crinkle black, all steel construction. Weight: 5 lbs.	15724		•
	Mounting Bracket For overhead mounting, fits 3" to 8 1/2" flange on "I" or "H"	MR-1		•
	beam. Powder coated crinkle black <sup>3</sup> /16" bent steel.  Weight: 13 lbs.	MRT-1	•	
	4-Way Roller Bracket Heavy gauge steel, powder coated Coxreels blue (4RB)	4RB 1/4"-3/4"	•	•
	Available in stainless steel (4RB-SS). Weight: 1 lbs.	4RB-SS 1/4"-3/4"	•	•

HOSE STOPS	HOSE STOPS PART NO.	HOSE GUARD PART NO.		OSE	CORD	OVERALL
& GUARDS	17411 110.	174111110.	I.D.	0.D.		
	131	237-1	1/4"	1/2"	12/3 SJO	21/2"
	131-1	237-1	-	-	16/3 SJO	21/2"
	131-3	237-1	3/8"	21/32"	10/3 SO	21/2"

BEND RESTRICTORS	ADD SUFFIX	I.D.	DESCRIPTION	PSI
	-вхв	3/8"	Black PVC Bend Restrictor	300

Designed to limit the degree of bending without compromising the integrity of the hose assembly while also preventing the hose-end from kinking, excessive wearing, & tearing.

QUICK Disconnects	PART NO.	I.D.	DESCRIPTION	CONNECTION	PSI	
	10759-2	3/8"	Quick Disconnect	NPT (F)	300	

Quick disconnect couplings thread onto end of hose fitting to provide fast, leak-proof connections for low pressure hose lines. Conveniently connect, interchange, & secure pneumatic tools or other spraying devices to any air, water, chemical or other hose lines.

4-WAY ROLLE	R BRACKETS	PART NO.	1125
	Top Rewind 4-way enclosed pinch-proof stainless steel rollers are 1" in diameter supported by powder coated steel brackets. Specify drum width. Weight: 10 lbs.	15353*	•
	Bottom Rewind  4-way enclosed pinch-proof stainless steel rollers are 1" in diameter supported by powder coated steel brackets. Specify drum width. Weight: 10 lbs.	15354*	•
	4-Way Roller 4-way enclosed pinch-proof stainless steel rollers are 1" in diameter.	CONSULT FACTORY	•
	as the suffix to the part number 00 reel drum width is <b>12</b> ". Order part number: 15353- <b>12</b>		

3 -WAY ROLLER BRACKET ASSEMBLIES	PART NO.	1125
Top Rewind  3-way open spool roller assembly with 1.5" chrome-machined steel spools & 1.5" stainless steel tubing t & powder coated steel brackets. Specify drum width 14 lbs.	ottom roller   15359*	•
Bottom Rewind  3-way open spool roller assembly with 1.5" chrome-machined steel spools & 1.5" stainless steel tubing t and powder coated steel brackets. Specify drum wid 14 lbs.	ottom roller   15362*	•
3-Way Roller 3-way open spool roller assembly with 1.5" chrome-machined steel spools & 1.5" stainless steel tubing by		•

\*Add drum width dimension as the suffix to the part number

EXAMPLE: An 1125-4-200 reel drum width is 12". Order part number: 15359-12

MODEL UPGRA	ADES & ADDITIONS	PART NO.	1125
	20843	•	
	Gear Guards Guards beveled gears or chain & sprocket from dirt & foreign matter, while also protecting operator from injury.	7406	•
	Heavy Duty Band Brake Steel band lined with brake friction material. Tension is adjusted with a wing nut or a knob by hand (no tools required) Increased braking power - Increased brake life Easier & more precise brake adjustment (control).	8340	•





# ACCESSORIES HAND CRANK & MOTORIZED REELS

anren a					MOT	OD (	ודםר	ONG		
SPEED GO MOTOL	ONTROLLERS FOR RIZED MODELS	PART NO.	Е	EB	ED	EA		EJ	Α	AB
	Explosion Proof Stationary Push Button Switch For 12V D.C. applications, must be used with solenoid. Cast 3/4* N.P.T. hub inlet.	20882	•							
	Vapor Proof Junction Box Includes box cover & gasket, has three 3/4" N.P.T. hubs.	20883	•	•	•	•	•			
	General Purpose Reversing Switch For direct starting & reversing of A.C. rewind motor.	15210				•				
	Sealed Push Button Switch Weather proof, dust proof momentary contact. To be used with solenoid. 30 AMP.	20876	•	•	•		•			
	Solenoid Relay 12V D.C. for activating motor.	20877	•		•					
<b>0</b> 0 •	Circuit Breaker 50 amp automatic reset, circuit breaker. A circuit breaker is recommended for all 12V D.C. explosion proof motors.	20878	•		•					
	Switch Box (Includes #20876, #20877, & #20878 & all parts needed to assemble the entire switch box) - Casing is powder coated crinkle black.	8281	•		•					
	Electrical Box & Switch  - Installs on any DC electric motor kit.  - Push button switch mounts to frame.	<b>16780-12</b> 12 VDC	•		•					
	or to 3-Way Pin Lock.  - Works with all guards and accessories.	<b>16780-24</b> 24 VDC		•			•			
	115/230 AC/Volt Variable Speed Controller - 10-amp fuse. - 0n/off push button switch. - Forward/reverse feature.	20875				•				
	115/230 AC/Volt Variable Speed Controller - 10-amp fuse. - On/off push button switch.	20874				•		•		
	115/230 AC/Volt Variable Speed Controller • 10-amp fuse. • Switch not included	20873				•		•		

SPEED CONTROLLERS FOR		MOTOR OPTIONS							
MOTORIZED MODELS	PART NO.	E	EB	ED	EA	EF	EJ	Α	AB
12 Volt DC Electric Motor Variable Speed Controller On/off push button switch.  • Relay, 50-amp circuit breaker. • Forward/reverse feature.	20872	•		•					
12 Volt DC Electric Motor Variable Speed Controller On/off push button switch.  • Relay, 50-amp circuit breaker.	20871	•		•					
12 Volt DC Electric Motor Variable Speed Controller • Switch not included	20870	•		•					
Electric Motor Speed Controller • For AC motors • Fixed speed - 50% less	20868				•				
Control Valve Control valve for No. 4 Gast Air Motor available upon request	15212							•	
Control Valve Control valve for No. 6 Gast Air Motor available upon request	15212-1								•

### **DISTRIBUTORS MERCHANDISING DISPLAY**

**Coxrels Point of Purchase Merchandising** Display is a proven "Sales Generator."

It has been tested & proven to increase sales. It's essential in demonstrating the controlled retraction of the EZ-Coil Safety line.

INCLUDES: Heavy-duty powder coated steel display rack, full color product specific hang tags, tri-fold brochures with mountable tri-fold holder & full-color display banner!

- · Safe & Simple Demonstration Tool
- · Creates Visual Impulse Purchases
- Mix & Match Up To Four Coxreels Models
- Durable Crinkle Black Powder-Coat Finish
- · Adjustable Leveling Feet To Prevent Rocking
- · Fast & Easy To Assemble
- No Additional Parts Necessary
- · Offered Exclusively By Coxreels

Dimensions: 27" W x 58" H x 24" D

Weight: Aprx. 50 lbs

To get a P.O.P. display working for you, call Coxreels Customer Service Department at 1-800-269-7335 and order yours today!







# CUSTOMIZE YOUR REEL FROM CONCEPT TO COMPLETION



### **CUSTOMIZE YOUR REEL WITH COXREELS CUSTOM PRODUCTS:**

Our engineering capabilities and manufacturing processes allow us to design and build top quality products for any conceivable application where reels are needed.

- Customize fluid paths/axles or create custom brackets, mounts, and accessories.
- Integrate with your specific hardware, systems, or devices.
- . Modify drums, add divider disks, manipulate openings, or integrate hose handling devices.
- . Combine features of various reel model lines, creating your own hybrid reel.
- Create custom retraction systems.
- Increase temperature and pressure capabilities, or multiply
- The possibilities are only limited by your imagination!

### POWDER COAT OPTIONS\*

3 digit suffix for spring driven or 4 digit suffix for hand crank & motorized models.







-RXX or -RXXX Red



-GXX or -GXXX Grav



-KXX or -KXXX **Gloss Black** 



-CXX or -CXXX Crinkle Black



-WXX or -WXXX White



-NXX or -NXXX Green

\*Minimum quantity & or dollar amount may apply



### SAFETY REWIND SYSTEM

EZ-Coil® is a patented controlled retraction technology offered exclusively on Coxreels' Safety Series reels. EZ-Coil® retracts up to 80% slower than conventional reels, resulting in workplace safety, protection from injury & costly property damage.

NOBODY SHOULD BE WITHOUT EZ-COIL®!



Based on an independent evaluation performed by COXREELS. Depending on certain conditions, results may vary.



# SAFETY FIRST



### SAFETY INFORMATION BEFORE CHOOSING AND USING

DUS INJURY, DEATH AND DESTRUCTION OF PROPERTY can result from improper selection or improper use of products described in this catalog. Since to control over the number and variety of applications for which its products may be purchased or the conditions under which they may be used, gence), or otherwise, for any loss or damage shall in no case exceed the price paid for product or any

NOTE: All designs, specifications, and dimensional data contained in this book are subject to change without notice. No additional warranties, express or implied, including warranties of merchantability for fitness for a particular purpose, are created by the descriptions and depictions of the products on in this book.



npliance of California's Proposition 65, els will be applying warning labels to all able products with regard to chemicals n to the state of California to cause r or reproductive harm.

All reels will carry the following warning

Parts and components will carry warning labels relative to the respective materials used.

www.coxreels.com • 1.800.COX.REEL

For more information see http://www.coxreels.com/prop65.html



### WARNING

This product can expose you to chemicals including nickel, which are known to the State of California to cause cancer, and chemicals including chromium, which are known to the State of California to cause birth defects or other reproductive harm

For more information: www.P65Warnings.ca.gov/produc

# **ELECTRICAL ACCESSORIES**



### SINGLE INDUSTRIAL RECEPTACLE



### 12/3/AWG

- Power extension cord features a NEMA 5-20 Female
- Single Receptacle 12 GA
- 3 Conductor SJO black EPDM rubber type wire
- Rated 20 amperages and 115 volts
- Temperature rating 40 to 194°F



### 16/3 AWG

- Power extension cord features a NEMA 5-15R Female
- Single Receptacle 16 GA
- 3 Conductor SJO black rubber type wire
- Rated 13 amperages and 115 volts
- Temperature rating is 221°F

### OUAD "4 PLUG" INDUSTRIAL RECEPTACLE



### 12/3 AWG

- Portable outlet box with cord strain relief
- · Yellow color valox coverplate with duplex receptacle outlet
- 2 duplex receptacle 20 A 115V Nema 5-20R
- Strain relief cord for convinience

### Smooth face wrap-around galvanized steel traps

- Tamper-resistant shutter complies with national electrical code requirements
- Temperature rating 40 to 194°F

### DUPLEX G.F.C.I. METAL INDUSTRIAL RECEPTACLE



### 12/3 AWG

- NEMA 5-20 Female
- Duplex Receptacle 12 GA 115V 60Hz
- Auto-Ground clip assures a positive ground to metal box
- High-impact-resistant thermoplastic construction.
- Device box has powder coated finins and is provided with aluminum lacquer finish for durability.
- It features dry-tite/weatherproof construction that safeguards wiring devices/switches/electronic components/ terminal blocks in dry, damp and wet locations



### 16/3 AWG

- NEMA 5-15R Female
- Duplex Recepctacle 16 GA 115V 60Hz
- Auto-Ground clip assures a positive ground to metal box
- High-impact-resistant thermoplastic construction.
- Device box has powder coated finins and is provided with aluminum lacquer finish for durability.
- It features dry-tite/weatherproof construction that safeguards wiring devices/switches/electronic components/terminal blocks in dry, damp and wet locations

### FLUORESCENT TUBE LIGHT



- Patented rough service lamp 10x more impact resistant!
- Tough polycarbonate outer tube
- Spring steel hook slides up and down the outer tube and rotates for hands free lighting
- Soft end caps provide moisture and dirt resistance and absorb impacts when dropped
- · SJTOW oil resistant, watertight cord
- Electrical: 13 Wall, 115 Volt
- Light: Stubby Light Fluorescent
- Cord: 16/2 SJTo Cable with open cord on the other end





### FLUORESCENT ANGLE LIGHT



### 16/3 AWG

- "Angle Light" (fluorescent) with a lamphead ballast and a 15amp receptacle outlet included in lamphead.
- 16GA, SJTO cable with receptacle plug at cord end
- 13 Watt Fluorescent Lamp
- On/Off Switch Built into Handle

- Polycarbonate Lens with 270° Arc of Light
- Shatter-Resistant Housing with Rotating Swivel Hook
- Handle will Accept Magnet #MMC-1
- No Tools Required for Lamp Replacement

### INCANDESCENT CAGED DROP LIGHT



### 16/3 AWG

- Steel Cage Protects the Bulb
- · Push-Through On-Off Switch in Handle
- 120VAC,15 Amp Outlet in handle
- 16GA, SJTO cord with receptacle plug

- Metal grounded swing-open bulb guard with hanging hook
- . Max 100 Watt lamp rating
- NEMA 5-15R grounded outlet built in to handle
- No Tools Required for Lamp Replacement

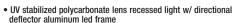
### **INDUSTRIAL DUTY LED LIGHT**



- $\bullet$  Lite Smoothing Technology  $^{TM}$  eliminates shadows and prevents piercing light in user's eyes
- Lensed end LED produces 125 lumens of 5000K colored light
- All LEDs are rated for 50,000 hours
- Ruggedized LED driver in handle is designed to last in commercial and industrial use
- Polycarbonate outer tube is extremely durable
- Twin spring steel hook will not break or bend
- On-off switch in handle cycles between the end light and the side lights
- Impact bumper end ring.

### SUPER-BRIGHT LED LIGHT





- LED Power "ON" Indicator Light
- Folding Swivel Hook and Top Protective Bumper
- 2 Amp grounded Nema 5-15 receptacle switch on back of handle
- Raised soft rubber handle grip
- 1000 Lumens / 6500k Light Color Temp.
- 16/3 SJTO Cord
- Dry location use only

### COMPACT SUPER-BRIGHT LED LIGHT



### 16/3 AWG

- UV stabilized polycarbonate lens recessed light w/ directional deflector aluminum led frame
- LED Power "ON" Indicator Light
- Folding Swivel Hook and rubber bumper end & bottom
- Raised soft rubber handle grip
- Integrated Magnet

- 900 Lumens / 8 Watt cob LED / 6800k light color temp.
- 50,000 hour rating
- 16/3 SJTO Cord
- Dry location use only



### INDUSTRY CATALOGS















### PRODUCT CATALOGS















### **CORPORATE HEADQUARTERS:**

Tempe, Arizona USA Phone: 480.820.6396 Fax: 480.820.5132

Toll Free: 800.COX.REEL Toll Free Fax: 800.229.REEL

www.coxreels.com info@coxreels.com



### INTERNATIONAL:

**EUROPE / MIDDLE EAST / AFRICA** 

Phone: +44 (0) 1536 464 990

Fax: +44 (0) 1536 464 999

www.crireels.com sales@crireels.com

